

Chipsmall Limited consists of a professional team with an average of over 10 year of expertise in the distribution of electronic components. Based in Hongkong, we have already established firm and mutual-benefit business relationships with customers from, Europe, America and south Asia, supplying obsolete and hard-to-find components to meet their specific needs.

With the principle of "Quality Parts, Customers Priority, Honest Operation, and Considerate Service", our business mainly focus on the distribution of electronic components. Line cards we deal with include Microchip, ALPS, ROHM, Xilinx, Pulse, ON, Everlight and Freescale. Main products comprise IC, Modules, Potentiometer, IC Socket, Relay, Connector. Our parts cover such applications as commercial, industrial, and automotives areas.

We are looking forward to setting up business relationship with you and hope to provide you with the best service and solution. Let us make a better world for our industry!



Contact us

Tel: +86-755-8981 8866 Fax: +86-755-8427 6832

Email & Skype: info@chipsmall.com Web: www.chipsmall.com

Address: A1208, Overseas Decoration Building, #122 Zhenhua RD., Futian, Shenzhen, China







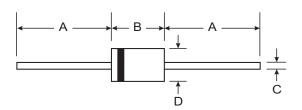




5.0A SCHOTTKY BARRIER RECTIFIER

Features

- Guard Ring Die Construction for Transient Protection
- Low Power Loss, High Efficiency
- High Surge Capability
- High Current Capability
- Surge Overload Rating to 150A Peak
- For Use in Low Voltage, High Frequency Inverters, Free Wheeling, and Polarity Protection Applications
- Lead Free Finish, RoHS Compliant (Note 2)



Mechanical Data

- Case: DO-201AD
- Case Material: Molded Plastic. UL Flammability Classification Rating 94V-0
- Moisture Sensitivity: Level 1 per J-STD-020C
- Terminals: Finish Bright Tin. Plated Leads Solderable per MIL-STD-202, Method 208
- Polarity: Cathode Band
- Ordering Information: See Last Page
- Marking: Type Number
- Weight: 1.1 grams (approximate)

DO-201AD					
Dim	Min	Max			
Α	25.40	_			
В	7.20	9.50			
С	1.20	1.30			
D	4.80	5.30			
All Dimensions in mm					

Maximum Ratings and Electrical Characteristics @ TA = 25°C unless otherwise specified

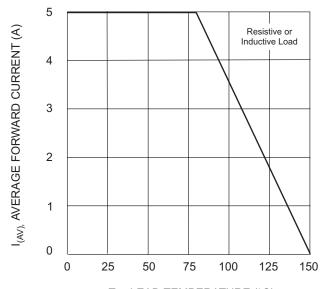
Single phase, half wave, 60Hz, resistive or inductive load. For capacitive load, derate current by 20%.

Characteristic		Symbol	SB570	SB580	SB590	SB5100	Unit
Peak Repetitive Reverse Voltage Working Peak Reverse Voltage DC Blocking Voltage		V _{RRM} V _{RWM} V _R	70	80	90	100	V
RMS Reverse Voltage		V _{R(RMS)}	49	56	63	70	V
Average Rectified Output Current	@ T _L = 80°C	I _O	5.0			Α	
Non-Repetitive Peak Forward Surge Current 8.3ms single half sine-wave superimposed on rated load (JEDEC Method)		I _{FSM}	150			А	
Forward Voltage	@ I _F = 5.0A	V _{FM}	0.80			V	
Peak Reverse Current at Rated DC Blocking Voltage	@ T _A = 25°C @ T _A = 100°C	I _{RM}	0.5 50		mA		
Typical Junction Capacitance (Note 1)		Cj	400			pF	
Typical Thermal Resistance Junction to Ambient		$R_{\theta JA}$	10			K/W	
Operating and Storage Temperature Range		T _{j,} T _{STG}	-65 to +150			°C	

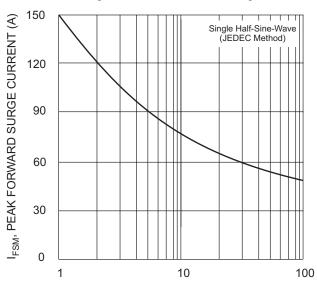
lotes: 1. Measured at 1.0MHz and applied reverse voltage of 4.0V DC.

2. RoHS revision 13.2.2003. Glass and High Temperature Solder Exemptions Applied, see EU Directive Annex Notes 5 and 7.

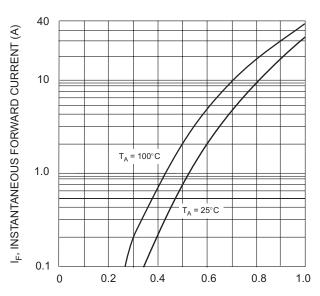




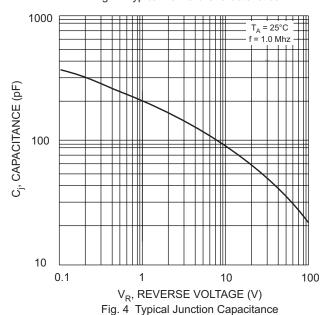
 T_L , LEAD TEMPERATURE (°C) Fig. 1 Forward Current Derating Curve



NUMBER OF CYCLES AT 60Hz Fig. 3 Max Non-Repetitive Peak Fwd Surge Current



V_F, INSTANTANEOUS FORWARD VOLTAGE (V) Fig. 2 Typical Forward Characteristics



I_R, INSTANTANEOUS REVERSE CURRENT (mA) 10 1 T_Δ = 100°C 0.1 0.01 T_A = 25°C 0.001 T_A = -25°C 0.0001 20 40 60 80 100 120 140

PERCENT OF RATED PEAK REVERSE VOLTAGE (%) Fig. 5 Typical Reverse Characteristics



Ordering Information (Note 3)

Device	Packaging	Shipping	
SB570-B	DO-201AD	500/Bulk	
SB570-T	DO-201AD	1.2K/Tape & Reel, 13-inch	
SB580-B	DO-201AD	500/Bulk	
SB580-T	DO-201AD	1.2K/Tape & Reel, 13-inch	
SB590-B	DO-201AD	500/Bulk	
SB590-T	DO-201AD	1.2K/Tape & Reel, 13-inch	
SB5100-B	DO-201AD	500/Bulk	
SB5100-T	DO-201AD	1.2K/Tape & Reel, 13-inch	

 $Notes: \quad 3. \ \ \, \text{For packaging details, visit our website at http://www.diodes.com/datasheets/ap02008.pdf.}$