

Chipsmall Limited consists of a professional team with an average of over 10 year of expertise in the distribution of electronic components. Based in Hongkong, we have already established firm and mutual-benefit business relationships with customers from, Europe, America and south Asia, supplying obsolete and hard-to-find components to meet their specific needs.

With the principle of "Quality Parts, Customers Priority, Honest Operation, and Considerate Service", our business mainly focus on the distribution of electronic components. Line cards we deal with include Microchip, ALPS, ROHM, Xilinx, Pulse, ON, Everlight and Freescale. Main products comprise IC, Modules, Potentiometer, IC Socket, Relay, Connector. Our parts cover such applications as commercial, industrial, and automotives areas.

We are looking forward to setting up business relationship with you and hope to provide you with the best service and solution. Let us make a better world for our industry!



Contact us

Tel: +86-755-8981 8866 Fax: +86-755-8427 6832

Email & Skype: info@chipsmall.com Web: www.chipsmall.com

Address: A1208, Overseas Decoration Building, #122 Zhenhua RD., Futian, Shenzhen, China











30A SCHOTTKY BARRIER RECTIFIER

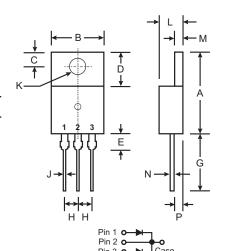
Features

NOT RECOMMENDED FOR NEW DESIGNS USE MBR3045CT

- Guard Ring Die Construction for Transient Protection
- Low Power Loss, High Efficiency
- High Surge Capability
- High Current Capability and Low Forward Voltage Drop
- For Use in Low Voltage, High Frequency Inverters, Free Wheeling, and Polarity Protection Applications
- Lead Free Finish, RoHS Compliant (Note 3)

Mechanical Data

- Case: TO-220AB
- Case Material: Molded Plastic. UL Flammability Classification Rating 94V-0
- Moisture Sensitivity: Level 1 per J-STD-020C
- Terminals: Finish Bright Tin. Solderable per MIL-STD-202, Method 208
- Polarity: As Marked on Body
- Marking: Type Number
- Weight: 2.24 grams (approx.)



TO-220AB				
Dim	Min	Max		
Α	14.48	15.75		
В	10.00	10.40		
С	2.54	3.43		
D	5.90	6.40		
Е	2.80	3.93		
G	12.70	14.27		
Н	2.40	2.70		
J	0.69	0.93		
K	3.54	3.78		
L	4.07	4.82		
М	1.15	1.39		
N	0.30	0.50		
Р	2.04	2.79		
All Dimensions in mm				

© Diodes Incorporated

Maximum Ratings and Electrical Characteristics

@ T_A = 25°C unless otherwise specified

Single phase, half wave, 60Hz, resistive or inductive load. For capacitive load, derate current by 20%.

Characteristic	Symbol	Value	Unit
Peak Repetitive Reverse Voltage Working Peak Reverse Voltage DC Blocking Voltage	V _{RRM} V _{RWM} V _R	45	V
RMS Reverse Voltage	V _{R(RMS)}	32	V
Average Rectified Output Current (Note 1) @ T _C = 100°C	Io	30	Α
Non-Repetitive Peak Forward Surge Current 8.3ms single half sine-wave superimposed on rated load	I _{FSM}	250	Α
Forward Voltage Drop @ I _F = 15A, T _C = 25°C	V _{FM}	0.55	V
$ \begin{array}{cccccccccccccccccccccccccccccccccccc$	I _{RM}	1.0 75	mA
Typical Total Capacitance (Note 2)	C _T	450	pF
Typical Thermal Resistance Junction to Case (Note 1)	R ₀ JC	1.5	°C/W
Operating Temperature Range	Tj	-55 to +125	°C
Storage Temperature Range		-55 to +150	°C

Notes:

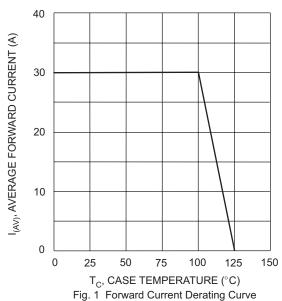
- 1. Thermal resistance junction to case mounted on heatsink.
- 2. Measured at 1.0MHz and Applied Reverse Voltage of 4.0V DC.
- 3. RoHS revision 13.2.2003. Glass and High Temperature Solder Exemptions Applied, see EU Directive Annex Notes 5 and 7.

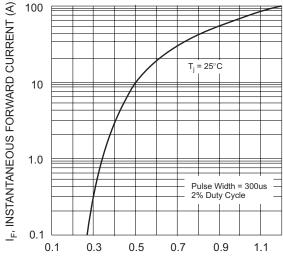
Ordering Information (Note 4)

Device	Packaging	Shipping
SBL3045CT	TO-220AB	50/Tube

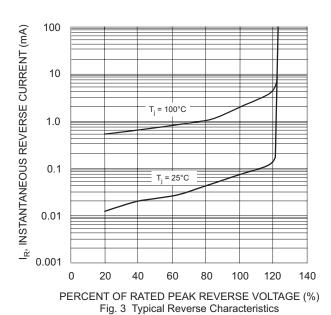
Notes: 4. For Packaging Details, go to our website at http://www.diodes.com/datasheets/ap02007.pdf.

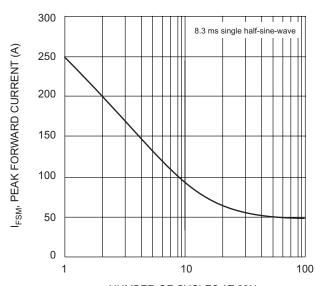
NOT RECOMMENDED FOR NEW DESIGNS USE MBR3045CT



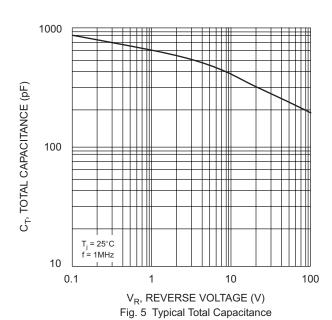


V_F, INSTANTANEOUS FORWARD VOLTAGE (V) Fig. 2 Typical Forward Characteristics





NUMBER OF CYCLES AT 60Hz Fig. 4 Maximum Non-Repetitive Forward Surge Current





IMPORTANT NOTICE

Diodes Incorporated and its subsidiaries reserve the right to make modifications, enhancements, improvements, corrections or other changes without further notice to any product herein. Diodes Incorporated does not assume any liability arising out of the application or use of any product described herein; neither does it convey any license under its patent rights, nor the rights of others. The user of products in such applications shall assume all risks of such use and will agree to hold Diodes Incorporated and all the companies whose products are represented on our website, harmless against all damages.

LIFE SUPPORT

Diodes Incorporated products are not authorized for use as critical components in life support devices or systems without the expressed written approval of the President of Diodes Incorporated.

NOT RECOMMENDED FOR NEW DESIGNS USE MBR3045CT