

Chipsmall Limited consists of a professional team with an average of over 10 year of expertise in the distribution of electronic components. Based in Hongkong, we have already established firm and mutual-benefit business relationships with customers from, Europe, America and south Asia, supplying obsolete and hard-to-find components to meet their specific needs.

With the principle of "Quality Parts, Customers Priority, Honest Operation, and Considerate Service", our business mainly focus on the distribution of electronic components. Line cards we deal with include Microchip, ALPS, ROHM, Xilinx, Pulse, ON, Everlight and Freescale. Main products comprise IC, Modules, Potentiometer, IC Socket, Relay, Connector. Our parts cover such applications as commercial, industrial, and automotives areas.

We are looking forward to setting up business relationship with you and hope to provide you with the best service and solution. Let us make a better world for our industry!



Contact us

Tel: +86-755-8981 8866 Fax: +86-755-8427 6832

Email & Skype: info@chipsmall.com Web: www.chipsmall.com

Address: A1208, Overseas Decoration Building, #122 Zhenhua RD., Futian, Shenzhen, China







FAST RECOVERY 3-PHASE FULL WAVE BRIDGE RECTIFIERS

SC3BJ05F SC3BJ1F SC3BJ2F SC3BJ4F SC3BJ6F

January 16, 1998

TEL:805-498-2111 FAX:805-498-3804 WEB:http://www.semtech.com

FAST RECOVERY, LOW CURRENT 3-PHASE FULL WAVE BRIDGE RECTIFIER ASSEMBLIES

- Low forward voltage drop
- Low reverse leakage current
- Aluminum case
- · Low thermal impedance
- Fast reverse recovery time

QUICK REFERENCE DATA

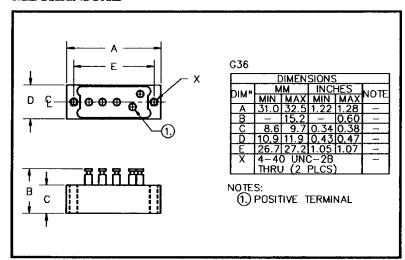
- $V_R = 50V 600V$
- $I_F = 5.0A$
- $I_R = 3.0 \,\mu A$
- $t_{rr} = 150 250 nS$

ABSOLUTE MAXIMUM RATINGS

Device Type	Working Reverse Voltage V _{RWM}	Average Rectified Current I _{F(AV)}						1 Cycle Surge Current	
		@ case temperature			@ ambient temperature			I _{FSM} @ t _p = 8.3mS	
		@ 55°C	@ 100℃	@ 125°C	@ 25°C	@ 55°C	@ 100°C	@ 25°C	@ 100°C
	Volts	Amps	Amps	Amps	Amps	Amps	Amps	Amps	Amps
SC3BJ05F	50								
SC3BJ1F	100								
SC3BJ2F	200	5.0	3.5	2.5	1.5	1.0	0.7	25	15
SC3BJ4F	400						i		
SC3BJ6F	600								

 $R_{\theta IC} = 6.0^{\circ}C/W$

MECHANICAL



SC3BJ4F is available in Europe to DEF STAN 59-61/90/208 release to F and FX levels.

January 16, 1998

ELECTRICAL CHARACTERISTICS

Device	Reverse Leal I _R @ '	kage Current Vrwm	Maximum Forward Voltage V _F @ 1A/leg	Maximum Reverse Recovery Time	Maximum operating & storage temp range.	
Type	@ 25°C	@ 100°C	@ 25°C	t _{rr} @ 25°C	T _{OP} T _{STG}	
	μΑ	μΑ	Volts	nS	°C	
SC3BJ05F				150		
SC3BJ1F				150	-55	
SC3BJ2F	3.0	<i>7</i> 5	1.2	150	to	
SC3BJ4F				150	+150	
SC3BJ6F				250		

¹ Measured on discrete devices prior to assembly

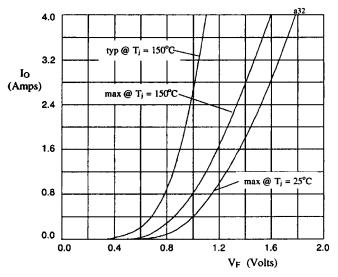


Fig 1. Forward voltage drop against output current per leg

Fig 2. Transient thermal impedance characteristic per leg

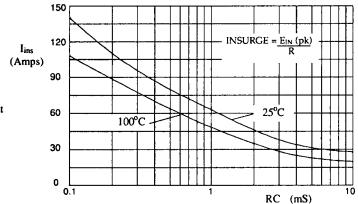


Fig 3. Maximum insurge current against time constant for capacitive loads.