

Chipsmall Limited consists of a professional team with an average of over 10 year of expertise in the distribution of electronic components. Based in Hongkong, we have already established firm and mutual-benefit business relationships with customers from, Europe, America and south Asia, supplying obsolete and hard-to-find components to meet their specific needs.

With the principle of "Quality Parts, Customers Priority, Honest Operation, and Considerate Service", our business mainly focus on the distribution of electronic components. Line cards we deal with include Microchip, ALPS, ROHM, Xilinx, Pulse, ON, Everlight and Freescale. Main products comprise IC, Modules, Potentiometer, IC Socket, Relay, Connector. Our parts cover such applications as commercial, industrial, and automotives areas.

We are looking forward to setting up business relationship with you and hope to provide you with the best service and solution. Let us make a better world for our industry!



Contact us

Tel: +86-755-8981 8866 Fax: +86-755-8427 6832

Email & Skype: info@chipsmall.com Web: www.chipsmall.com

Address: A1208, Overseas Decoration Building, #122 Zhenhua RD., Futian, Shenzhen, China







HIGH CURRENT HALF WAVE ASSEMBLIES

T-03-15

ABSOLUTE MAXIMUM RATINGS (@25°C UNLESS OTHERWISE SPECIFIED)

	Device Type	Reverse Voltage		Average Forward Current (1)		Repetitive Surge Current	1 Cycle Surge Current tp=8.3ms	Reverse Recovery (4)	Forward Voltage		Reverse Current		Thermal Impedance	Operating & Storage Temp Range		Case Outline
-		Vrwm	VRRM	IF (AV) @ Tc	I FRM	İFSM	Trr	VF	@lF	İR	İB	θэс	Top 8	. Т эт с	
l				55°C	100°C				@25°C		@25ºC	@100°C		Min	Max	
۱		Volts	Volts	Amps	Amps	Amps	Amps	nS	Volts	Amps	μА	μ A	°C/W	°C	°C	

IMOOC DANCE

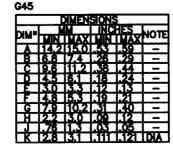
JOPAC	RAN	GE													
ISOPAC0103	1000	1000	15	11	25	150	2000	1.2	9	1	20	3.0	-55	175	G45
ISOPAC0104	400	400	15	11	25	150	150	1.5		1	20			175	
ISOPAC0111	150	150	15	10	24	175	30	1.1		10	500			150	
ISOPAC0112	600	600	15	11	25	150	2000	1.2		1	20			175	
ISOPAC0119	1000	1000	10	8	15	150	150	2.2		1	25			175	k ▼ ,
ISOPAC0123	500	500	10	8	15	150	50	1.6		10	500			150	G45
ISOPAC0203	1000	1000	15	11	25 1	150	2000	1.2		1	20	,		175	G46
ISOPAC0204	400	400	15	11	25	150	150	1.5		1	20			175	1
ISOPAC0211	150	150	15	10	24	175	30	1.1		10	500			150	
ISOPAC0212	600	600	15	11	25	150	2000	1.2		1	20			175	
ISOPAC0219	1000	1000	10	8	15	150	150	2.2		1	25			175	- ♥
ISOPAC0223	500	500	10	8	15	150	50	1.6		10	500			150	G46
ISOPAC0403	1000	1000	15	11	25	150	2000	1.2		1	20			175	G47
ISOPAC0404	400	400	15	11	25	150	150	1.5		1	20			175	
ISOPAC0411	150	150	15	10	24	175	30	1.1		10	500		•	150	
ISOPAC0412	600	600	15	11	25	150	2000	1.2		1	20			175	
ISOPAC0419	1000	1000	10	8	15	150	150	2.2		1	25	,		175	*
ISOPAC0423	500	500	10	8	15	150	50	1.6		10	500			150	G47
ISOPAC0603	1000	1000	15	11	25	150	2000	1.2		1	20			175	G49
ISOPAC0604	400	400	15	11	25	150	150	1.5		1	20			175	
ISOPAC0611	150	150	15	10	24	175	30	1.1		10	500		:	150	
ISOPAC0612	600	600	15	11	25	150	2000	1.2		1	20			175	
ISOPAC0619	1000	1000	10	8	15	150	150	2.2		1	25			175	Ψ.
ISOPAC0623	500	500	10	8	15	150	50	1.6		10	500			150	G49
ISOPAC1203	1000	1000	15	5, 1 1	25	150	2000	1.2		1	20			175	G50
ISOPAC1204	400	400	15	11	25	150	150	1.5		1	20			175	
ISOPAC1211	150	150	15	10	24	175	30	1.1		10	500			150	
ISOPAC1212	600	600	15	11	25	150	2000	1.2		1	20			175	
ISOPAC1219	1000	1000	10	8	15	150	150	2.2		11	25			175	050
ISOPAC1223	500	500	10	8	15	150	50	1.6		10	500			150	G50
SET01##03	1000	1000	15	11	25	150	2000	1.2		1	20			175	G57
SET01##04	400	400	15	11	25	150	150	1.5		1	20	1		175	
SET01##11	150	150	15	10	24	175	30	1.1		10	500			150	
SET01##12	600	600	15	11	25	150	2000	1.2		1	20			175	
SET01##19	1000	1000	10	. 8	15	150	150	2.2		1	25	♦ :		175	, V
SET01##23	500	500	10	8	15	150	50	1.6	*	10	500	3.0		150	G57
SET04##03	1000	1000	30	22	50	250	2000	1,2	18	2	40			175	G58
SET04##04	400	400	30	22	50	250	150	1.5		2	40			175	
SET04##11	150	150	30	20	. 48	290	30	1.1		20	1000			150	
SET04##12	600	600	30	22	50	250	2000	1.2		2	40			175	
SET04##19	1000	1000	20	16	30	250	150	2.2		2	50	♥	*	175	₩
SET04##23	500	500	20	16	30	250	50	1.6	*	20	1000	1.5	-55	150	G58
	1	1	I .	1	1		1							L	

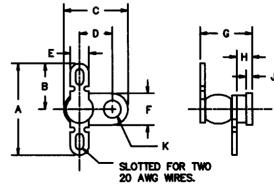
NOTES

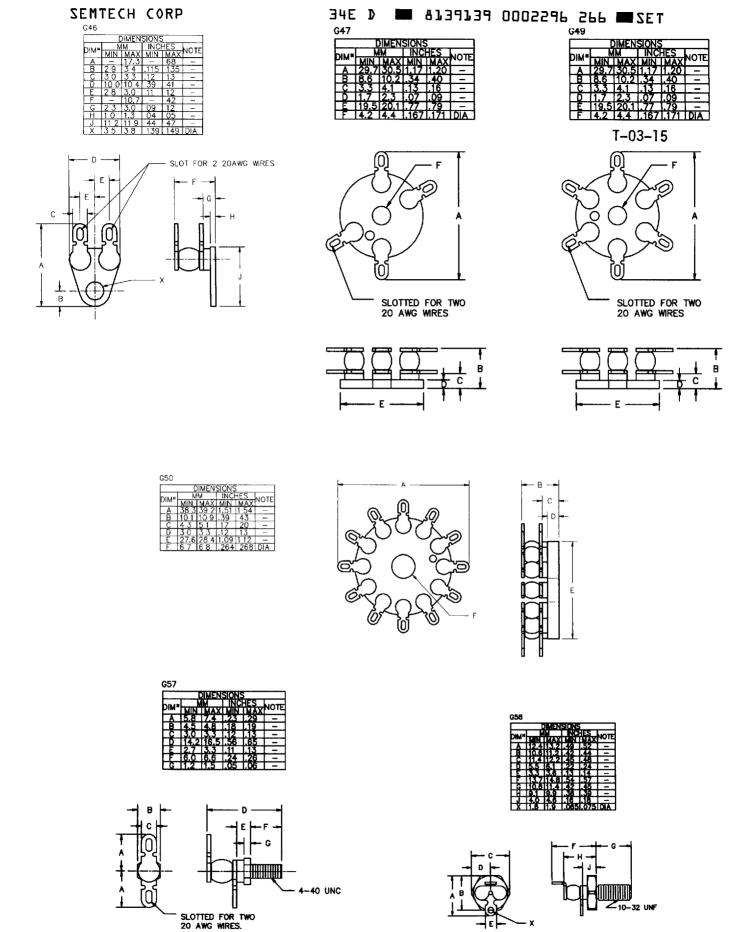
- (1) Rating at Case Temperature Tc Rating for each leg in multiple diode assemblies
- (4) Measured on discrete devices prior to assembly

Add code for configuration # #:

- 01 = Non-isolated cathode to stud
- 02 = Isolated cathode to stud 03 = Non-isolated anode to stud
- 04 = Isolated anode to stud







HIGH CURRENT HALF WAVE ASSEMBLIES (cont.)

ABSOLUTE MAXIMUM RATINGS (@25°C UNLESS OTHERWISE SPECIFIED)

T_	03 -	1	5
. –	v_{J}	Ł	J

	Device Type	Reverse Voltage		Average Forward Current (1)		Repetitive Surge Current	1 Cycle Surge Current tp=8.3ms	Reverse Recovery (4)	Forward Voltage		Reverse Current		Thermal Impedance	Operating & Storage Temp Range		Case Outline
		VRWM	VRRM	IF (AV) @ Tc	lfrm	İFSM	Trr	V F	@lF	la .	İR	θυс	Top &	Тэтс	1
				55°C	100°C				@25°C		@25°C	@100°C		Min	Max	1
L		Volts	Volts	Amps	Amps	Amps	Amps	nS	Volts	Amps	μ A	μА	°C/W	°C	°C	

LOPAC RANGE (cont.)

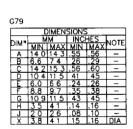
SET05##03	1000	1000	60	44	100	500	2000	1.2	36		80	0.75	-55	175	679
SET05##04	400	400	60	44	100	500	150	1.5	Ll	4	80	l I		175	
SET05##11	150	150	- 60L	40	96	580	30.	. 11		- 40	2000			150	
SET05##12	600	600	60	44	100	500	2000	1.2		4	80			175	
SET05##19	1000	1000	40%	32	60	500	150	22 .		孙	320	1. 人名斯拉斯		175	
SET05##23	500	500	40	32	60	500	50	1.6	▼	40	2000	0.75		150	G79
SET10##03	1000	1000	90	66	150	750	2000	12	- 54	. 6	學#20	· 05年至		175	674
SET10##04	400	400	90	66	150	750	150	1.5	1	6	120			175	
SET10##11	150	150	90:	- 60	144	870	- 30		医大性	60	9000	医大电子感		150	
SET10##12	600	600	90	66	150	750	2000	1.2		6	120			175	
SET10##19	1000	1000	60	40	90	750	150	22		1 36	. 480	医三重点器		175	
SET10##23	500	500	60	48	90	750	50	1.6	▼	60	3000	0.5		150	G74
SET13##03	1000	1000	uri ai r ta	311	25	150	2000		37/49/	× 4.4	20	30.5	2.14	175	G76
SET13##04	400	400	15	11	25	150	150	1.5	l i	1	20			175	
SET13##11	150	150	14 # 15 6.	10	24	175	30	E 2014	医温度	10	500			150	
SET13##12	600	600	15	11	25	150	2000	1.2	l. I.	1	20			175	
SET13##19	1000	1000	10	3 8	15	150	150	2.2	13.45	以格.独	- 80			175	
SET13##23	500	500	10	8	15	150	50	1.6	♥	10	500	3.0	-55	150	G76

NOTES:

- (1) Rating at Case Temperature Tc
 (4) Measured on discrete devices prior to assembly

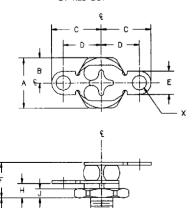
Add code for configuration # #:

- 01 = Non-isolated cathode to stud 02 = Isolated cathode to stud 03 = Non-isolated anode to stud 04 = Isolated anode to stud

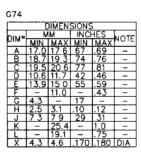


NOTES

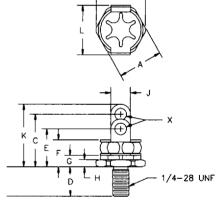
1 POSITIVE TERMINAL DENOTED BY RED DOT



1/4-28 UNF



NOTES: 1 POLARITY - RED DOT DENOTES CATHODE TERM



(3/6					
1			IMEN:	SIONS	HES I	
	DIM	Δ	М	INC	NOTE	
	DIN	MIN	MAX	MÎN	MAX	NOIL
	Α	5.8	7 4	.23	.29	_
ı	В	4.5	48	.18	.19	1
	C	3.0	3.3	.12	.13	-
-	О	17.7	20.4	.70	.80	-
-	Ε	2.7	33	.11	.13	
	F_	6.0	66	.24	.26	ı
	G	1.2	1.5	.05	.06	-
		1 0	1 7	04	05	1

NOTES:

- 1. TERMINAL ORIENTATION NOT DEFINED.
- 2: RED DOT DENOTES CATHODE TERMINAL, BLACK DOT DENOTES ANODE TERMINAL

