imall

Chipsmall Limited consists of a professional team with an average of over 10 year of expertise in the distribution of electronic components. Based in Hongkong, we have already established firm and mutual-benefit business relationships with customers from, Europe, America and south Asia, supplying obsolete and hard-to-find components to meet their specific needs.

With the principle of "Quality Parts, Customers Priority, Honest Operation, and Considerate Service", our business mainly focus on the distribution of electronic components. Line cards we deal with include Microchip, ALPS, ROHM, Xilinx, Pulse, ON, Everlight and Freescale. Main products comprise IC, Modules, Potentiometer, IC Socket, Relay, Connector. Our parts cover such applications as commercial, industrial, and automotives areas.

We are looking forward to setting up business relationship with you and hope to provide you with the best service and solution. Let us make a better world for our industry!




Contact us

Tel: +86-755-8981 8866 Fax: +86-755-8427 6832 Email & Skype: info@chipsmall.com Web: www.chipsmall.com Address: A1208, Overseas Decoration Building, #122 Zhenhua RD., Futian, Shenzhen, China

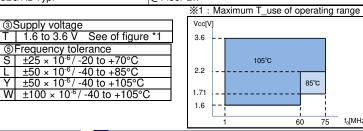


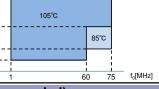
SEIKO EPSON CORPORATION

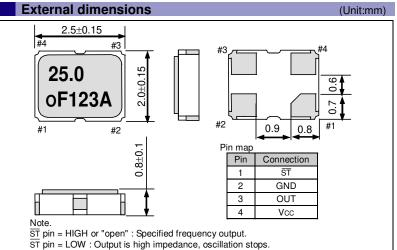


Output frequency range	tO	1MHz to 75MHz			Please contact us about available frequencies.
Supply voltage		1.6 V to 3.6 V 1.71 V to 3.6 V			1 MHz≤f₀≤60 MHz
					60 MHz <f₀≤75 max.<="" mhz,="" t_use="+85" td="" °c=""></f₀≤75>
	VCC	2.2 V to 3.6 V			60 MHz <f₀≤75 max.<="" mhz,="" t_use="+105" td="" °c=""></f₀≤75>
		1.8 V Typ. 1.6 V to 2.2 V	2.5 V Typ. 2.2 V to 3.0 V	3.3 V Typ. 2.7 V to 3.6 V	See of figure *1
Storage temperature	T_stg	-40 °C to +125 °C			Storage as single product.
Operating temperature	T_use	-40 °C to +85 °C / -40 °C to +105 °C		+105 °C	See of figure *1
Frequency tolerance	f_tol	S: ±25 × 10 ⁻⁶			-20 °C to +70 °C
		L:±50 × 10 ⁻⁶			-40 °C to +85 °C
		Y:±50 × 10 ⁻⁶ , W:±100 × 10 ⁻⁶			-40 °C to +105 °C
0	ICC	1.5 mA Max.	1.6 mA Max.	1.8 mA Max.	No load condition 1MHz <f0≤20mhz< td=""></f0≤20mhz<>
		1.8 mA Max.	2.0 mA Max.	2.2 mA Max.	No load condition 20MHz <f0≤40mhz< td=""></f0≤40mhz<>
Current consumption		2.1 mA Max.	2.4 mA Max.	2.6 mA Max.	No load condition 40MHz <f0≤60mhz< td=""></f0≤60mhz<>
		2.4 mA Max.	2.8 mA Max.	3.0 mA Max.	No load condition 60MHz <f0≤75mhz< td=""></f0≤75mhz<>
Stand-by current	I_std	2.1 µA Max.	2.5 µA Max.	2.7 μA Max.	ST =GND
Symmetry	SYM	45 % to 55 %			50 % Vcc level L CMOS ≤ 15 pF
Output voltage	VOH	Vcc-0.4V Min.			
	VOL	0.4V Max.			
Output load condition (CMOS)	L_CMOS	15 pF Max.			
Input voltage	VIH	80 % Vcc Min.			ST terminal
	VIL	20 % Vcc Max.			
Rise time and Fall time	tr/ tf	3.5 ns Max. 3 ns Max.			20 % Vcc to 80 % Vcc level,L_CMOS=15 pF
Start-up time	t_str	3 ms Max.			t=0 at 90 % Vcc+85°C,(+105 °C.)
Frequency aging	f_aging	\pm 3 × 10 ⁻⁶ / year Max.			+25 °C, First year, VCC=1.8 V, 2.5 V, 3.3 V
Phase noise	C/N	-145 dBc/Hz Typ.			@1kHz ,f0=48MHz
		-158 dBc/Hz Typ.			@100kHz ,f0=48MHz
		-161 dBc/Hz Typ.			@Floor Lv.
					X1 · Maximum T, use of operating range

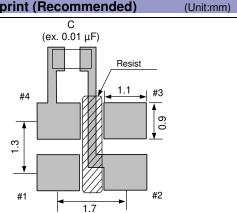
Product Name (Standard form) <u>SG-210 S T F 25.000000MHz L</u> (4) ⑤ ④ ⑤ ②Function (S:Standby) 23 () Model ③Supply voltage ④Frequency
 ⑤Frequency tolerance











To maintain stable operation, provide a 0.01 μ F to 0.1 μ F by-pass capacitor at a location as near as possible to the power source terminal of the crystal product (between Vcc - GND).

PROMOTION OF ENVIRONMENTAL MANAGEMENT SYSTEM CONFORMING TO INTERNATIONAL STANDARDS

At Seiko Epson, all environmental initiatives operate under the Plan-Do-Check-Action (PDCA) cycle designed to achieve continuous improvements. The environmental management system (EMS) operates under the ISO 14001 environmental management standard.

All of our major manufacturing and non-manufacturing sites, in Japan and overseas, completed the acquisition of ISO 14001 certification.

WORKING FOR HIGH QUALITY

In order provide high quality and reliable products and services than meet customer needs,

Seiko Epson made early efforts towards obtaining ISO9000 series certification and has acquired ISO9001 for all business establishments in Japan and abroad. We have also acquired ISO/TS 16949 certification that is requested strongly by major automotive manufacturers as standard.

Explanation of the mark that are using it for the catalog

ISO 14000 is an international standard for environmental management that was established by the International Standards Organization in 1996 against the background of growing concern regarding global warming, destruction of the ozone layer, and global deforestation.

ISO/TS16949 is the international standard that added the sector-specific supplemental requirements for automotive industry based on ISO9001.

Pb Free	► Pb free.
RoHS	 Complies with EU RoHS directive. *About the products without the Pb-free mark. Contains Pb in products exempted by EU RoHS directive. (Contains Pb in sealing glass, high melting temperature type solder or other.)
For Automotive	► Designed for automotive applications such as Car Multimedia, Body Electronics, Remote Keyless Entry etc.
Automotive Safety	Designed for automotive applications related to driving safety (Engine Control Unit, Air Bag, ESC etc).

Notice

- This material is subject to change without notice.
- Any part of this material may not be reproduced or duplicated in any form or any means without the written permission of Seiko Epson.
 The information about applied data, circuitry, software, usage, etc. written in this material is intended for reference only. Seiko Epson does not assume any liability for the occurrence of customer damage or infringing on any patent or copyright of a third party. This material does not authorize the licensing for any patent or intellectual copyrights.
- When exporting the products or technology described in this material, you should comply with the applicable export control laws and regulations and follow the procedures required by such laws and regulations.
- You are requested not to use the products (and any technical information furnished, if any) for the development and/or manufacture of
 weapon of mass destruction or for other military purposes. You are also requested that you would not make the products available to
 any third party who may use the products for such prohibited purposes.
- These products are intended for general use in electronic equipment. When using them in specific applications that require extremely high reliability, such as the applications stated below, you must obtain permission from Seiko Epson in advance.
 / Space equipment (artificial satellites, rockets, etc.) / Transportation vehicles and related (automobiles, aircraft, trains, vessels, etc.) / Medical instruments to sustain life / Submarine transmitters / Power stations and related / Fire work equipment
 - vessels, etc.) / Medical instruments to sustain life / Submarine transmitters / Power stations and related / Fire work equipment and security equipment / traffic control equipment / and others requiring equivalent reliability.
- All brands or product names mentioned herein are trademarks and/or registered trademarks of their respective.