

Chipsmall Limited consists of a professional team with an average of over 10 year of expertise in the distribution of electronic components. Based in Hongkong, we have already established firm and mutual-benefit business relationships with customers from, Europe, America and south Asia, supplying obsolete and hard-to-find components to meet their specific needs.

With the principle of "Quality Parts, Customers Priority, Honest Operation, and Considerate Service", our business mainly focus on the distribution of electronic components. Line cards we deal with include Microchip, ALPS, ROHM, Xilinx, Pulse, ON, Everlight and Freescale. Main products comprise IC, Modules, Potentiometer, IC Socket, Relay, Connector. Our parts cover such applications as commercial, industrial, and automotives areas.

We are looking forward to setting up business relationship with you and hope to provide you with the best service and solution. Let us make a better world for our industry!



Contact us

Tel: +86-755-8981 8866 Fax: +86-755-8427 6832

Email & Skype: info@chipsmall.com Web: www.chipsmall.com

Address: A1208, Overseas Decoration Building, #122 Zhenhua RD., Futian, Shenzhen, China









CRYSTAL OSCILLATOR (SPXO)

OUTPUT : CMOS, TTL

SG-615 series SG-531/SG-51 series

•Frequency range : 1.025 MHz to 135 MHz •Supply voltage : 3.3 V Typ. / 5.0 V Typ.

 $\begin{array}{ll} \bullet \text{Function} & : \quad \text{Output enable(OE) or Standby(} \, \overline{\text{ST}} \,) \\ \bullet \text{Pin compatible with full-size metal can. (SG-51 series)} \\ \bullet \text{Pin compatible with half-size metal can. (SG-531 series)} \\ \end{array}$



Specifications (characteristics)

	Complete al	Specifica		
Item		SG-615P	SG-615PTJ	Conditions / Remarks
	Symbol	SG-531P	SG-531PTJ	
		SG-51P	SG-51PTJ	
Output frequency range	fo	1.025 MHz to 26 MHz	26.001 MHz to 66.667 MHz	Please contact us about available frequencies.
Supply voltage	Vcc	5.0 V ±0	0.5 V	
Storage temperature	T_stg	-55 °C to +	-125 °C	Storage as single product.
Operating temperature	T_use	-20 °C to +70 °C		
Frequency tolerance	f_tol	B ⁻¹ : ±50 × 10 ⁻⁶ , C: ±100 × 10 ⁻⁶		-20 °C to +70 °C
Current consumption	Icc	23 mA Max.	35 mA Max.	No load condition
Disable current	I_dis	12 mA Max.	28 mA Max.	OE=GND
Symmetry	SYM	40 % to 60 %		CMOS load:50 % Vcc level
Symmetry		40 % to 60 %	45 % to 55 %	TTL load: 1.4 V level
Output voltage	Vон	Vcc-0.4 V Min.	2.4 V Min.	Іон=-400 μА
	Vol	0.4 V <u>Max</u> .		IoL=16 mA(P)/ 8 mA(PTJ)
Output load condition (TTL)	L_TTL	10 TTL Max.	5 TTL Max.	L_CMOS ≤ 15 pF
Output load condition (CMOS)	L_CMOS	50 pF Max.	_	
Input voltage	ViH	2.0 V Min.	3.5 V Min.	I _{IH} = 1 μA Max. (OE=Vcc)
	VIL	0.8 V Max.	1.5 V Max.	IιL= -100 μA Min. (OE=GND),
				PTJ:IιL= -500 μA Min.(OE=GND)
Rise time / Fall time	tr / tf	8 ns Max.	_	CMOS load:20 % Vcc to 80 % Vcc level
		8 ns Max.	5 ns Max.	TTL load:0.4 V to 2.4 V level
Start-up time	t_str	4 ms Max.	10 ms Max.	Time at minimum supply voltage to be 0 s
Frequency aging	f_aging	$\pm 5 \times 10^{-6}$ / y	+25 °C, Vcc=5.0 V, First year	

^{*1 &}quot;B" tolerance will be available up to 55 MHz.

Specifications (characteristics)

Specifications (characteristics)					
		Specifications			
Item S	Symbol	SG-615PCG SG-531PCG	SG-615SCG SG-531SCG	SG-615PCN	Conditions / Remarks
Output frequency range	fo	1.500 MHz to 26.000 MHz		26.001 MHz to 66.667 MHz	Please contact us about available frequencies.
Supply voltage	Vcc	2.7 V to 3.6 V		3.0 V to 3.6 V	
Storage temperature	T_stg	-55 °C to +125 °C		Storage as single product.	
Operating temperature	T_use	-40 °C to +85 °C			
Fraguesia talarana		B: ±50 × 10 ⁻⁶ C: ±100 × 10 ⁻⁶			-20 °C to +70 °C
requency tolerance f_tol			M: ±100 × 10 ⁻⁶	-40 °C to +85 °C	
Current consumption	Icc	12 mA Max.		20 mA Max.	No load condition
Disable current	I_dis	10 mA Max.	_	10 mA Max.	OE=GND (PCG,PCN)
Stand-by current	I_std	-	50 μA Max.	_	ST =GND (SCG)
Symmetry	SYM	45 % to 55 %			50 % Vcc level, L_CMOS=Max.
Output valtage	Vон	Vcc-0.4 V Min.		Vcc-0.4 V Min.	Iон=-8 mA
Output voltage	Vol	0.4 V Max.		0.4 V Max.	IoL= 8 mA
Output load condition	L_CMOS	25 pF Max.		15 pF Max.	
Input voltage	ViH	70 % Vcc Min.		70 % Vcc Min.	OE Terminal or ST Terminal
	VIL	20 % Vcc Max.		30 % Vcc Max.	
Rise time / Fall time	tr / tf	4 ns Max.		20 % Vcc to 80 % Vcc level, L_CMOS ≤ Max.	
Start-up time	t_str	12 ms Max.		10 ms Max.	t=0 at 90% Vcc
Frequency aging	f_aging	$\pm 5 \times 10^{-6}$ / year Max.			+25 °C, Vcc=3.3 V, First year



Specifications (characteristics)

		Specifications			
Item	Symbol	SG-615PTW / STW	SG-615PHW / SHW	SG-615PCW / SCW	Conditions / Remarks
		SG-531PTW / STW	SG-531PHW/SHW	SG-531PCW / SCW	
Output frequency range	fo	55 001 MHz to	135.000 MHz	26.001 MHz to	Please contact us about available frequencies.
				135.000 MHz	. Todos de litare de deserva a allada e l'oquello.
Supply voltage	Vcc	5.0 V	±0.5 V	3.3 V ±0.3 V	
Storage temperature	T_stg		-55 °C to +125 °C		Storage as single product.
Operating temperature	T_use	-20 °C to +70 °C		-40 °C to +85 °C	
Fraguency telerance	f tol	B: $\pm 50 \times 10^{-6}$, C ² : $\pm 100 \times 10^{-6}$			-20 °C to +70 °C
Frequency tolerance	f_tol	-	_	M: ±100 × 10 ⁻⁶	-40 °C to +85 °C
Current consumption	Icc	45 mA Max.		28 mA Max.	No load condition(Max. frequency range)
Disable current	I dis	30 mA Max.		16 mA Max.	OE=GND (PTW,PHW,PCW)
Stand-by current	I_std	50 μA Max.		ST =GND (STW,SHW,SCW)	
Symmetry	SYM	— 40 % to 60 %		50 % Vcc level, L_CMOS=Max.	
Symmetry		40 % to 60 %		1.4 V level ,L_CMOS=Max.	
Output voltage	Vон	Vcc-0.4 V Min.		Iон=-16 mA(PTW,STW,PHW,SHW),-8 mA(PCW,SCW)	
Output voltage	Vol	0.4 V Max.		IoL= 16 mA(PTW,STW,PHW,SHW), 8 mA(PCW,SCW)	
Output load condition (TTL)	L_TTL	5 TTL Max.	_	_	f0 ≤ 90 MHz , Max.supply voltage
Output load condition (CMOS)	L_CMOS	15 pF Max.		Max.frequency , Max.supply voltage	
Input voltage	ViH	2.0 V Min. 70 % Vcc Min.		70 % Vcc Min.	OE Terminal or ST Terminal
Input voltage	VIL	0.8 V Max. 20 % Vcc Max.		OL ICITIIIIai OI ST ICITIIIIai	
Rise time / Fall time	tr / tf	— 4 ns Max.		20 % Vcc to 80 % Vcc level, L_CMOS ≤ Max.	
		4 ns Max.	_	_	0.4 V to 2.4 V level
Start-up time	t_str	10 ms Max		Time at minimum supply voltage to be 0 s	
Frequency aging	f_aging	±5 × 10 ⁻⁶ / year Max.			+25 °C, Vcc=5.0 V / 3.3 V, First year

^{*2 &}quot;C" tolerance : fo ≥66.667 MHz(PTW,STW,PHW,SHW)

Product Name (Standard form)

 $\begin{array}{c|c} \underline{\mathsf{SG-615}} \ \underline{\mathsf{P}} \ \underline{\mathsf{C}} \ \underline{\mathsf{G}} \ \underline{\mathsf{20.000000MHz}} \ \underline{\mathsf{C}} \\ \hline \textcircled{1} & \overline{\textcircled{2}} \ \overline{\textcircled{3}} & \textcircled{4} & \textcircled{5} \\ \end{array}$

①Model ②Function (P: Output enable, S:Standby)

③Supply voltage ④Frequency

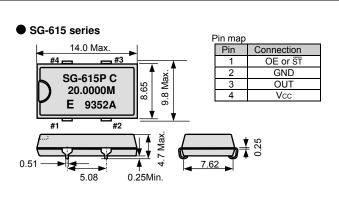
⑤Frequency tolerance

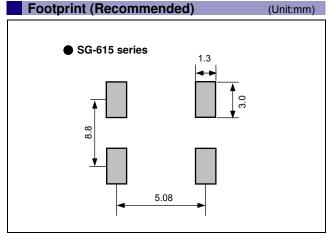
③Supply voltage		
С	3.3 V Typ.	
T,H	5.0 V Typ.	
Blank	5.0 V Typ.	

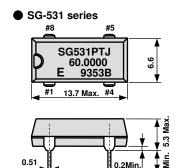
⑤Frequency tolerance		
В	±50 × 10 ⁻⁶ / -20 to +70°C	
С	±100 × 10 ⁻⁶ / -20 to +70°C	
M	±100 × 10 ⁻⁶ / -40 to +85°C	

External dimensions

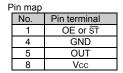
(Unit:mm)



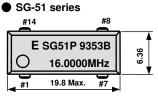


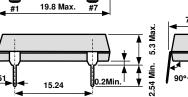


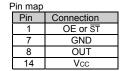
7.62

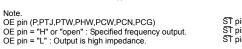












ST pin (STW, SHW, SCW,SCG) ST pin = "H" or "open" : Specified

ST pin = "H" or "open" : Specified frequency output.
ST pin = "L" : Output is low level
(weak pull - down),oscillation stops.

To maintain stable operation, provide a 0.01uF to 0.1uF by-pass capacitor at a location as near as possible to the power source terminal of the crystal product (between Vcc - GND).

PROMOTION OF ENVIRONMENTAL MANAGEMENT SYSTEM CONFORMING TO INTERNATIONAL STANDARDS

At Seiko Epson, all environmental initiatives operate under the Plan-Do-Check-Action (PDCA) cycle designed to achieve continuous improvements. The environmental management system (EMS) operates under the ISO 14001 environmental management standard.

All of our major manufacturing and non-manufacturing sites, in Japan and overseas, completed the acquisition of ISO 14001 certification.

ISO 14000 is an international standard for environmental management that was established by the International Standards Organization in 1996 against the background of growing concern regarding global warming, destruction of the ozone layer, and global deforestation.

WORKING FOR HIGH QUALITY

In order provide high quality and reliable products and services than meet customer needs,

Seiko Epson made early efforts towards obtaining ISO9000 series certification and has acquired ISO9001 for all business establishments in Japan and abroad. We have also acquired ISO/TS 16949 certification that is requested strongly by major automotive manufacturers as standard.

ISO/TS16949 is the international standard that added the sector-specific supplemental requirements for automotive industry based on ISO9001.

Explanation of the mark that are using it for the catalog



►Pb free.



- ► Complies with EU RoHS directive.
 - *About the products without the Pb-free mark.

 Contains Pb in products exempted by EU RoHS directive.

 (Contains Pb in sealing glass, high melting temperature type solder or other.)



▶ Designed for automotive applications such as Car Multimedia, Body Electronics, Remote Keyless Entry etc.



 \blacktriangleright Designed for automotive applications related to driving safety (Engine Control Unit, Air Bag, ESC etc).

Notice

- This material is subject to change without notice.
- Any part of this material may not be reproduced or duplicated in any form or any means without the written permission of Seiko Epson.
- The information about applied circuitry, software, usage, etc. written in this material is intended for reference only. Seiko Epson does
 not assume any liability for the occurrence of infringing on any patent or copyright of a third party. This material does not authorize the
 licensing for any patent or intellectual copyrights.
- When exporting the products or technology described in this material, you should comply with the applicable export control laws and regulations and follow the procedures required by such laws and regulations.
- You are requested not to use the products (and any technical information furnished, if any) for the development and/or manufacture of
 weapon of mass destruction or for other military purposes. You are also requested that you would not make the products available to
 any third party who may use the products for such prohibited purposes.
- These products are intended for general use in electronic equipment. When using them in specific applications that require extremely high reliability, such as the applications stated below, you must obtain permission from Seiko Epson in advance.
 - / Space equipment (artificial satellites, rockets, etc.) / Transportation vehicles and related (automobiles, aircraft, trains, vessels, etc.) / Medical instruments to sustain life / Submarine transmitters / Power stations and related / Fire work equipment and security equipment / traffic control equipment / and others requiring equivalent reliability.
- · All brands or product names mentioned herein are trademarks and/or registered trademarks of their respective.