

Chipsmall Limited consists of a professional team with an average of over 10 year of expertise in the distribution of electronic components. Based in Hongkong, we have already established firm and mutual-benefit business relationships with customers from, Europe, America and south Asia, supplying obsolete and hard-to-find components to meet their specific needs.

With the principle of "Quality Parts, Customers Priority, Honest Operation, and Considerate Service", our business mainly focus on the distribution of electronic components. Line cards we deal with include Microchip, ALPS, ROHM, Xilinx, Pulse, ON, Everlight and Freescale. Main products comprise IC, Modules, Potentiometer, IC Socket, Relay, Connector. Our parts cover such applications as commercial, industrial, and automotives areas.

We are looking forward to setting up business relationship with you and hope to provide you with the best service and solution. Let us make a better world for our industry!



Contact us

Tel: +86-755-8981 8866 Fax: +86-755-8427 6832

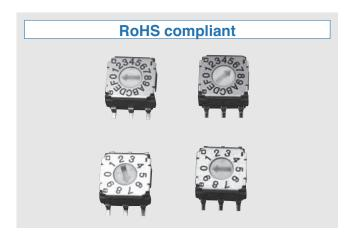
Email & Skype: info@chipsmall.com Web: www.chipsmall.com

Address: A1208, Overseas Decoration Building, #122 Zhenhua RD., Futian, Shenzhen, China



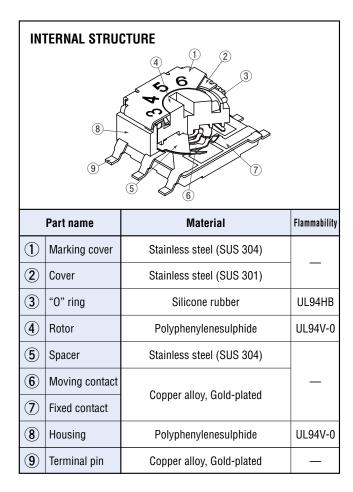




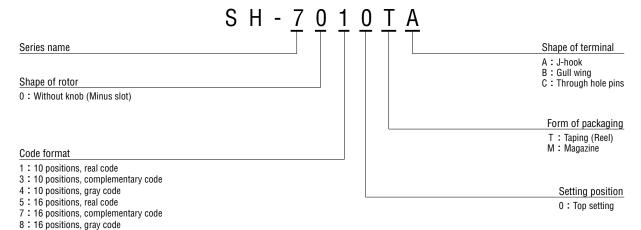


FEATURES

- RoHS compliant
- Center Common terminal pins location
- High digit visibility
- Gray code output available
- Washable



PART NUMBER DESIGNATION



ROTARY CODED SWITCHES (SMD)

CODE FORMAT

No. of positions		16 positions																
	No. of positions			10 positions														
Position			0	1	2	3	4	5	6	7	8	9	Α	В	С	D	Е	F
	Real code	8									•	•	•	•	•	•	•	•
		4					•	•	•	•					•	•	•	•
		2			•	•			•	•			•	•			•	•
		1		•		•		•		•		•		•		•		•
	Complemen- tary code	8	•	•	•	•	•	•	•	•								
Cada		4	•	•	•	•					•	•	•	•				
Code		2	•	•			•	•			•	•			•	•		
		ī	•		•		•		•		•		•		•		•	
	Gray code	8									•	•	•	•	•	•	•	•
		4					•	•	•	•	•	•	•	•				
		2			•	•	•	•					•	•	•	•		
		1		•	•			•	•			•	•			•	•	

• ···Contact closed

■ LIST OF PART NUMBERS

Setting	Shape of	Shape of	Form of packaging	Bina	ry coded dec	imal	Binary	Pieces in		
position	rotor	terminal		Real code	Complementary code	Gray code	Real code	Complementary code	Gray code	package
	Minus slot	А	Taping	SH-7010TA	SH-7030TA		SH-7050TA	SH-7070TA		500 pcs./reel
		(J-hook)	Magazine	SH-7010MA	SH-7030MA		SH-7050MA	SH-7070MA		50 pcs./stick
Top potting		В	Taping	SH-7010TB	SH-7030TB	SH-7040TB	SH-7050TB	SH-7070TB	SH-7080TB	500 pcs./reel
Top setting		(Gull wing)	Magazine	SH-7010MB	SH-7030MB	SH-7040MB	SH-7050MB	SH-7070MB	SH-7080MB	50 pcs./stick
		С	Taping							
		(Through hole pins)	Magazine	SH-7010MC	SH-7030MC		SH-7050MC	SH-7070MC		50 pcs./stick

 $[\]square$: Not manufactured

■ STANDARD SPECIFICATIONS

Circuit type	BCD (Real code, Complementary code, Gray code) BCH (Real code, Complementary code, Gray code)
Operating temperature range	−40 ~ 85 °C
Storage temperature range	–40 ~ 105 °C (Gray code)
Sealing	Washable by "O" ring
Net weight	Approx. 0.38 g

■ ELECTRICAL CHARACTERISTICS

Contact rating Non-switching Switching Minimum	DC50 V 100 mA DC5 V 100 mA DC20 mV 1 μA					
Contact resistance	100 mΩ maximum					
Insulation resistance	1000 MΩ (DC100 V) minimum					
Dielectric strength	AC250 V, 60 s					

^{*} Verify the above part numbers when placing orders. Taping and magazine version can be supplied only in reel or stick unit.

■ MECHANICAL CHARACTERISTICS

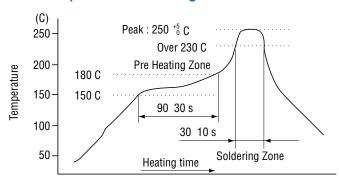
No. of positions	10, 16					
Adjustment torque	3 ~ 20 mN·m { 3~ 204 gf·cm} maximum					
Stepping angle	36° (10 positions) 22.5° (16 positions)					
Solderability	245 ± 3 °C, 2 ~ 3 s					
Soldering heat	Flow: 260 ± 3 °C as the temperature in a pot of molten solder, immersion from head of terminal to backside of board,5 ~ 6 s, two times maximum Reflow: 255 °C (Peak temperature) Reflow: Peak temperature 255 °C (Please refer to the profile below.)					
	Manual soldering : 350 ± 10 °C, 3 ~ 4 s					
Shear (adhesion)	5 N {0.51 kgf} 10 s					
Substrate bending	Width 90 mm, bend 3 mm, 5 s, 1 time					
Pull-off strength	5 N {0.51 kgf} 10s					

{ }: Reference only

■ ENVIRONMENTAL CHARACTERISTICS

Vibration	(Amplitude) 1.5 mm or (Acceleration) 98 m/s², 10-500-10 Hz, 3 directions for 2 h each
Shock	490 m/s², 11 ms 6 directions for 3 times each
Load life	10000 steps minimum, DC5 V, 100 mA
Humidity	40 °C, Relative humidity 90 ~ 95 %, 240 h
High temperature exposure	85 °C, 96 h 105 °C, 96 h (Gray code)
Low temperature exposure	−40 °C, 96 h
Thermal shock	$-40~(0.5~h)\sim 85~^{\circ}\text{C}~(~0.5~h~),~5~\text{cycles} \ -40~(0.5~h)\sim 105~^{\circ}\text{C}~(~0.5~h~),~5~\text{cycles}~(\text{Gray code})$

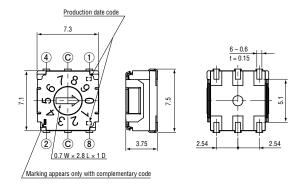
(Reflow profile for soldering heat evaluation)



Reflow: two times maximum

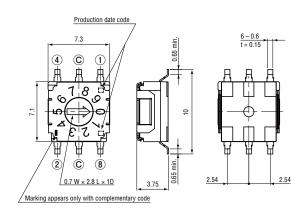
OUTLINE DIMENSIONS

- SH-7010A (Real code)
- SH-7030A (Complementary code)



Unless otherwise specified, tolerance: \pm 0.3 (Unit: mm)

- SH-7010B (Real code)
- SH-7030B (Complementary code)

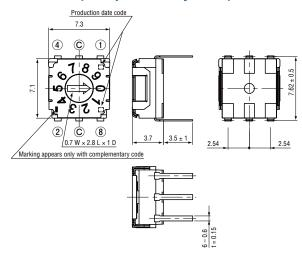


SH-7000

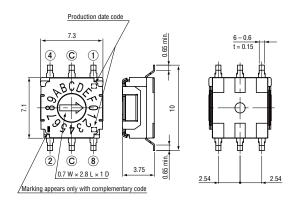
ROTARY CODED SWITCHES (SMD)

OUTLINE DIMENSIONS

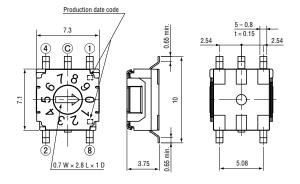
- SH-7010C (Real code)
- SH-7030C (Complementary code)



- SH-7050B (Real code)
- SH-7070B (Complementary code)

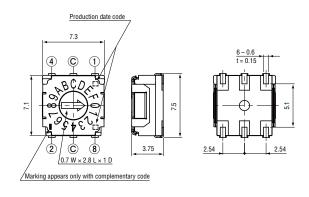


● SH-7040B (Gray code)

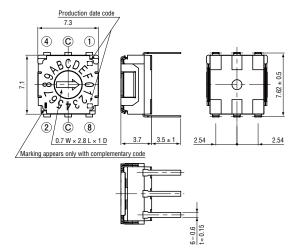


Unless otherwise specified, tolerance: \pm 0.3 (Unit: mm)

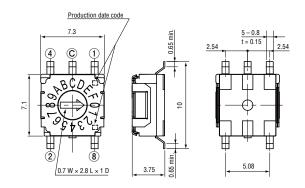
- SH-7050A (Real code)
- SH-7070A (Complementary code)



- SH-7050C (Real code)
- SH-7070C (Complementary code)



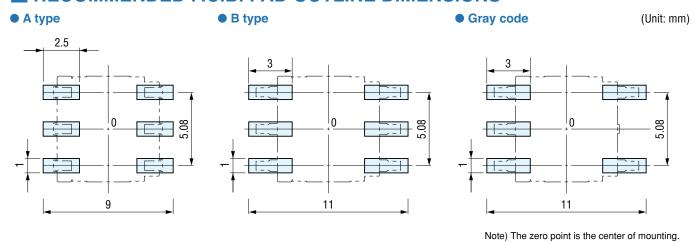
● SH-7080B (Gray code)



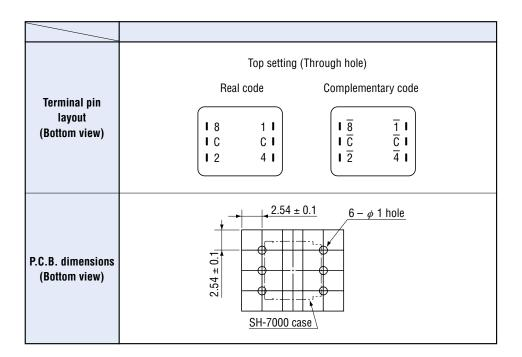
SH-7000

ROTARY CODED SWITCHES (SMD)

■ RECOMMENDED P.C.B. PAD OUTLINE DIMENSIONS



■ TERMINAL CONNECTION / P.C.B. THROUGH HOLE DIMENSIONS (Unit: mm)



PACKAGING SPECIFICATIONS

<Taping packaging specifications>

- Taping version is packaged in 500 pcs. per reel. Orders will be accepted for units of 500 pcs., i.e., 500, 1000, 1500, pcs., etc.
- Taping version is boxed with one reel (500 pcs.).

Maximum number of consecutive missing pieces = 2 Leader length and reel dimension are shown in the diagrams below:

SH-7000

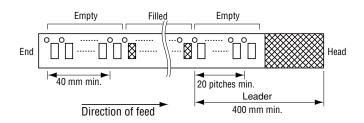
ROTARY CODED SWITCHES (SMD)

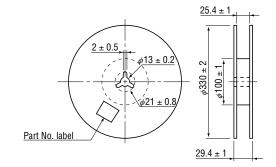
Embossed tape dimensions

Reel dimensions

(Unit: mm)

(Conforms to JIS C 0806-3) (In accordance with EIAJ ET-7200A)

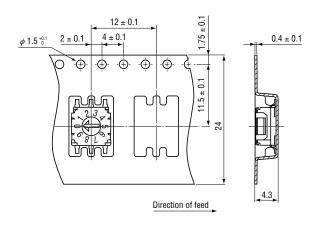




● SH-70 □ 0TA

● SH-70 □ 0TB

(Unit: mm)



PACKAGING SPECIFICATIONS

<Magazine packaging specifications>

 Please order the multiple numbers of the specific packing quantities.

Pieces in package: 50 pcs./stick

Magazine dimensions

(Unit:mm)

