

Chipsmall Limited consists of a professional team with an average of over 10 year of expertise in the distribution of electronic components. Based in Hongkong, we have already established firm and mutual-benefit business relationships with customers from, Europe, America and south Asia, supplying obsolete and hard-to-find components to meet their specific needs.

With the principle of "Quality Parts, Customers Priority, Honest Operation, and Considerate Service", our business mainly focus on the distribution of electronic components. Line cards we deal with include Microchip, ALPS, ROHM, Xilinx, Pulse, ON, Everlight and Freescale. Main products comprise IC, Modules, Potentiometer, IC Socket, Relay, Connector. Our parts cover such applications as commercial, industrial, and automotives areas.

We are looking forward to setting up business relationship with you and hope to provide you with the best service and solution. Let us make a better world for our industry!



## Contact us

Tel: +86-755-8981 8866 Fax: +86-755-8427 6832

Email & Skype: info@chipsmall.com Web: www.chipsmall.com

Address: A1208, Overseas Decoration Building, #122 Zhenhua RD., Futian, Shenzhen, China









# SH01S/D Series

1W DC/DC CONVERTER, SMD-Package

### **FEATURES**

- Efficiecny up to 80%
- SMD Package with Industry Standard Pinout
- Operating Temperature Range -40°C to +85°C
- Moisture sensitivity level (MSL) 2
- Isolation Voltage 1500 VDC
- High Accuracy of Pin Planarity
- Lead free, RoHs Compliant
- 3 Years Product Warranty





















The SH01S/D series is miniature, SMD Package, isolated 1W DC/DC converters with 1,500VDC isolation. It allows a wide operating temperature range of –40°C to +85°C. These isolated DC/DC converters are the latest offering from a world leader in power systems technology and manufacturing — Delta Electronics, In

<b>Model Lis</b>	t								
Model	Input	Output	Output Current Input Current		Load	Max. capacitive	Efficiency		
Number	Voltage	Voltage						Load	(typ.)
	(Range)		Max.	Min.	@Max. Load	@No Load			@Max. Load
	VDC	VDC	mA	mA	mA(typ.)	mA(typ.)	% (max.)	uF	%
SH01S0503A		3.3	300	6	271	(31 /	10		73
SH01S0505A		5	200	4	256		10		78
SH01S0509A		9	110	2	254		10	33	78
SH01S0512A	5	12	84	1.5	259	00	8		78
SH01S0515A	$(4.5 \sim 5.5)$	15	67	1	254	30	7		79
SH01D0505A		±5	±100	±2	270		10	33*	74
SH01D0512A		±12	±42	±0.8	259		8		78
SH01D0515A		±15	±33	±0.7	254		7		78
SH01S1203A		3.3	300	6	112		8	33*	74
SH01S1205A		5	200	4	109		8		76
SH01S1209A		9	110	2	106		8		78
SH01S1212A	12	12	84	1.5	106	4.5	5		79
SH01S1215A	$(10.8 \sim 13.2)$	15	67	1	105	15	5		80
SH01D1205A		±5	±100	±2	113		8		74
SH01D1212A		±12	±42	±0.8	108		5		78
SH01D1215A		±15	±33	±0.7	104		5		79
SH01S1512A	15	12	84	1.5	86	4.4	5	00	78
SH01S1515A	$(13.5 \sim 16.5)$	15	67	1	86	14	5	33	78
SH01S2403A	,	3.3	300	6	58		8		72
SH01S2405A	1	5	200	4	54		8		78
SH01S2409A	1	9	110	2	54	8	8	33	77
SH01S2412A	24	12	84	1.5	55		5		77
SH01S2415A	(21.6 ~ 26.4)	15	67	1	53		5		79
SH01D2405A		±5	±100	±2	57		8		73
SH01D2412A	1	±12	±42	±0.8	54	9	5	33*	78
SH01D2415A		±15	±33	±0.7	53		5		78

<sup>\*</sup> For each output



Input Characteristics									
Parameter	Model	Min.	Тур.	Max.	Unit				
	5V Input Models	4.5	5	5.5					
Innut Voltage Denge	12V Input Models	10.8	12	13.2					
Input Voltage Range	15V Input Models	13.5	15	16.5	VDC				
	24V Input Models	21.6	24	26.4					
	5V Input Models	-0.7		9					
Innut Curre Valtage (4 and may)	12V Input Models	-0.7		18					
Input Surge Voltage (1 sec. max.)	15V Input Models	-0.7		20					
	24V Input Models	-0.7		30					
Reverse Polarity Input Current				0.3	Α				
Input Filter	All Models	Internal Capacitor							
Internal Power Dissipation				450	mW				

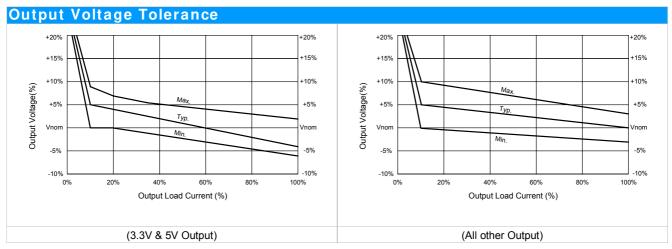
Parameter	Conditions	Min.	Тур.	Max.	Unit
Output Voltage Balance	Dual Output, Balanced Loads		±0.1	±1.0	%
Line Regulation	For Vin Change of 1%		±1.2	±1.5	%
Load Regulation	Io=20% to 100%	See Model Selection Guide			
Ripple & Noise (20MHz)			60	120	mV <sub>P-P</sub>
Ripple & Noise (20MHz)	Over Line, Load & Temp.			150	mV <sub>P-P</sub>
Ripple & Noise (20MHz)				15	mV rms
Temperature Coefficient			±0.01	±0.02	%/°C
Short Circuit Protection		0.5 Second Max.			

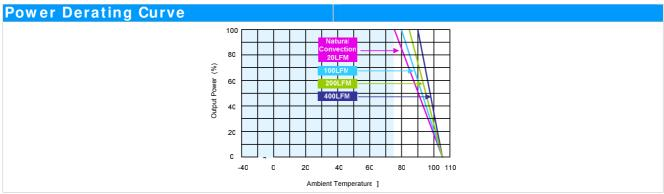
General Characteristics									
Parameter	Conditions	Min.	Тур.	Max.	Unit				
I/O Isolation Voltage (rated)	60 Seconds	1500			VDC				
I/O Isolation Resistance	500 VDC	1000			ΜΩ				
I/O Isolation Capacitance	100KHz, 1V		40	100	pF				
Switching Frequency		50	100	140	KHz				
MTBF (calculated)	MIL-HDBK-217F@25°C, Ground Benign	2,000,000			Hours				
Moisture Sensitivity Level (MSL) IPC/JEDEC J-STD-020D Level 2									

Recommended Input Fuse									
5V Input Models	12V Input Models	15V Input Models	24V Input Models						
500mA Slow-Blow Type	200mA Slow-Blow Type	150mA Slow-Blow Type	100mA Slow-Blow Type						

Environmental Specifications								
Parameter	Conditions	Min.	Max.	Unit				
Operating Temperature Range (with Derating)	Ambient	-40	+85	°C				
Case Temperature			+90	°C				
Storage Temperature Range		-50	+125	°C				
Humidity (non condensing)			95	% rel. H				
Cooling		Free-Air co	nvection					
Lead Temperature (1.5mm from case for 10Sec.)			260	°C				





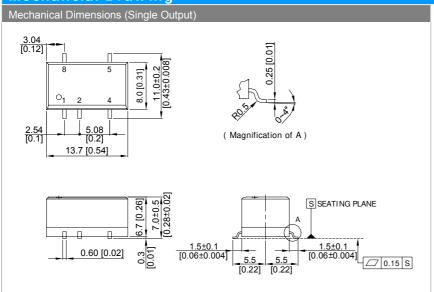


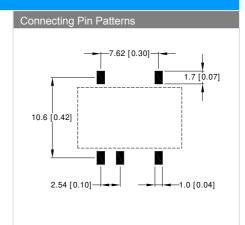
#### Notes

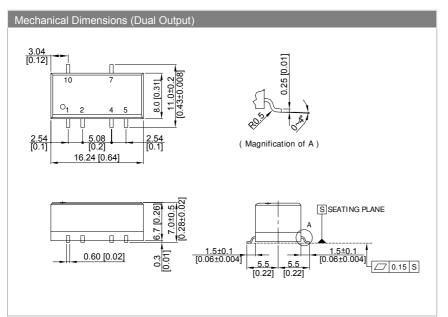
- 1 Specifications typical at Ta=+25°C, resistive load, nominal input voltage and rated output current unless otherwise noted.
- 2 Ripple & Noise measurement bandwidth is 0-20MHz.
- 3 These power converters require a minimum output loading to maintain specified regulation, operation under no-load conditions will not damage these modules; however they may not meet all specifications listed.
- 4 All DC/DC converters should be externally fused at the front end for protection.
- 5 That "natural convection" is about 20LFM but is not equal to still air (0 LFM).
- 6 Specifications subject to change without notice.
- 7 It is not recommended to use water-washing process on SMT units.

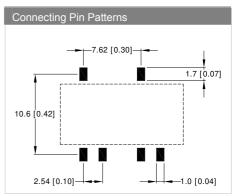


### **Mechancial Drawing**









- ► All dimensions in mm (inches)
- ► Tolerance: X.X±0.25 (X.XX±0.01) X.XX±0.13 ( X.XXX±0.005)
- ►Pins ±0.05 (±0.002)

Pin Connections								
Pin	Single Output	Dual Output						
1	-Vin	-Vin						
2	+Vin	+Vin						
3	No Pin	No Pin						
4	-Vout	Common						
5	+Vout	-Vout						
6	No Pin	No Pin						
7	No Pin	+Vout						
8	NA	No Pin						
9		No Pin						
10		NA						

NIA - Not Available	for Electrica	Connection
NA : Not Available	for Electrica	Connection

Physical Outline		
Case Size (Single	:	13.7x8.0x6.7mm (0.54x0.31x0.26 Inches)
Output)		
Case Size (Dual Output)	:	16.24x8.0x6.7mm (0.64x0.31x0.26 Inches)
Case Material		Non-Conductive Black Plastic (flammability to UL 94V-0
	•	rated)
Weight (Single Output)	:	1.7g
Weight (Dual Output)	:	2.0g



Part Numbering System								
S	Н	01	S	05	05	A		
Form factor	Family series	Watt	Number of Outputs	Input Voltage	Output Voltage	Option Code		
D-DIP	A~Z	01:1W	S - Single	03:3.3V	03:3.3V	A - Std. Functions		
P-SIP		02:2W	D- Dual	05: 5V	05: 5V			
S-SMD		03:3W		12:12V	12:12V			
		04:4W		24: 24V	15: 15V			
		06:6W		48:48V	24: 24V			

#### WARRANTY

Delta offers a three(3) years limited warranty. Complete warranty information is listed on our web site or is available upon request from Delta.

Information furnished by Delta is believed to be accurate and reliable. However, no responsibility is assumed by Delta for its use, nor for any infringements of patents or other rights of third parties, which may result from its use. No license is granted by implication or otherwise under any patent or patent rights of Delta. Delta reserves the right to revise these specifications at any time, without notice.