

Chipsmall Limited consists of a professional team with an average of over 10 year of expertise in the distribution of electronic components. Based in Hongkong, we have already established firm and mutual-benefit business relationships with customers from, Europe, America and south Asia, supplying obsolete and hard-to-find components to meet their specific needs.

With the principle of "Quality Parts, Customers Priority, Honest Operation, and Considerate Service", our business mainly focus on the distribution of electronic components. Line cards we deal with include Microchip, ALPS, ROHM, Xilinx, Pulse, ON, Everlight and Freescale. Main products comprise IC, Modules, Potentiometer, IC Socket, Relay, Connector. Our parts cover such applications as commercial, industrial, and automotives areas.

We are looking forward to setting up business relationship with you and hope to provide you with the best service and solution. Let us make a better world for our industry!



## Contact us

Tel: +86-755-8981 8866 Fax: +86-755-8427 6832

Email & Skype: info@chipsmall.com Web: www.chipsmall.com

Address: A1208, Overseas Decoration Building, #122 Zhenhua RD., Futian, Shenzhen, China









#### SH Series









#### **Agency Approvals**

AGENCY

AGENCY FILE NUMBER

E128662

#### Two Electrode GDT Graphical Symbol



#### **Description**

The Littelfuse SH Gas Discharge Tubes (GDT) series provides high levels of protection against fast rising transients caused by lightning disturbances. It has a surge rating of 5kA, 8/20µs. Offered in a Squared Surface Mount package, which helps to make pick and place on PCB process easier.

This GDT series is perfectly suited for broadband equipment applications. The GDT's low off-state capacitance is compatible with high bandwidth applications and this capacitance loading value does not vary if the voltage across the GDT changes.

The Littelfuse SH Gas Discharge Tube (GDT) series are specifically designed for protection of electrical, multimedia, and communication equipment against over voltage transients in surface mount assembly applications.

#### **Features**

- Excellent response to fast rising transients
- GHz working frequency
- 5kA, 8/20µs surge capability as defined by IEC 61000-4-5, 2<sup>nd</sup> Edition
- UL Recognized

- Offered with squared body package
- Non-Radioactive
- Ultra Low capacitance (<0.7pF)</li>
- Lead-free and RoHS compliant

#### **Applications**

- CATV equipment
- Antennas
- RS 485
- Telecom Base Station
- Power Supply AC Main
- G.fast
- EV power Charging
- Inverter/Variable Frequency Drivers (VFDs)

- IEEE 802.3 compliant Ethernet interfaces
- Broad Band equipment
- xDSL, ADSL, ADSL2, VDSL, and VDSL2
- Medical Electronics
- Test Equipment
- General Telecom Equipment
- Renewable Energy

# **Gas Discharge Tube (GDT) Products** SH Series

#### **Electrical Characteristics**

	Component Specifications (at 25°C)								Life Ratings						
Part	DC Breakdown in Volts (@100V/s)		Imp Break	mum ulse -down age	Maximum Impulse Discharge Current (8/20µs)	Insulation Resistance	Capaci- tance (@1MHz)	Impulse Discharge Current (8/20µs)	AC Dischage Current (50Hz, 1sec)	AC Dischage Current (9 Cycles @50Hz)	DC Holdover Voltage (<150ms)*	Impulse Life (10/1000µs) (100A)			
Number	MIN	TYP	MAX	@100V/µs	1000V/µs	1 Time	MIN	MAX	MAX	MIN	MIN		MIN		
SH75	60	75	90	600	700	6kA	1GΩ @50V 6kA 1GΩ @100V	1GΩ					52V		
SH90	72	90	108	600	700				@50V					52V	
SH145	116	145	174	600	700						40.01			52V	
SH230	184	230	276	600	700						10 Shots @			80V	
SH250	200	250	300	600	700			1GΩ	0.7nf	(5kA)	5A	151	135V	300	
SH300	240	300	360	650	800			0.7pf		) DA	15A	135V	Shots		
SH350	280	350	420	750	900				1 Shot at 6kA**			135V			
SH400	320	400	480	850	1000				UNA			135V			
SH470	376	470	564	900	1100		1GΩ					150V			
SH600	480	600	720	1000	1200		@250V					150V			

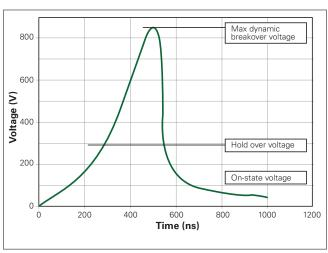
#### Note:

- \* Reference REA PE-80, 0.2A, tested to ITU-T Rec K.12 and REA PE 80 <150 ms.
- \*\* DC spark-over may exceed  $\pm$  25% after discharge, but will continue to protect without venting

#### **Product Characteristics**

Materials	Device Tin Plated 17.5 ± 12.5 Microns Construction: Ceramic Insulator
Storage and Operational Temperature	-40 to +90°C

#### **Voltage Vs. Time Characteristic**



Note: Tested per 1kV/µs waveform

#### **Typical Insertion Loss**

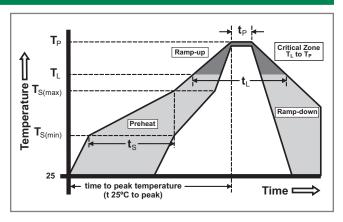
@1.0GHz = 0.08dB
@1.4GHz = 0.16dB
@1.8GHz = 0.26dB
@2.0GHz = 0.33dB
@2.4GHz = 0.47dB
@2.8GHz = 0.59dB
@3.1GHz = 0.70dB
@3.5GHz = 0.89dB
@4.0GHz = 1.24dB

Note: Insertion data for customer reference only, application testing needed for verification.

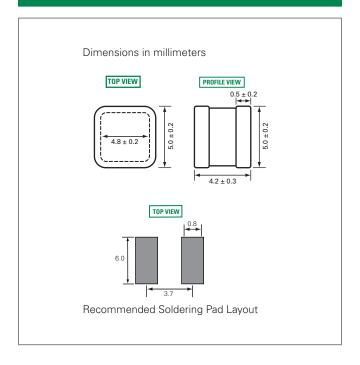


#### **Soldering Parameters - Reflow Soldering (Surface Mount Devices)**

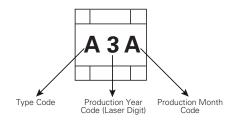
Reflow Co	ndition	Pb – Free assembly	
	-Temperature Min (T <sub>s(min)</sub> )	150°C	
Pre Heat	-Temperature Max (T <sub>s(max)</sub> )	200°C	
	-Time (Min to Max) (t <sub>s</sub> )	60 – 180 secs	
Average rate (T <sub>L</sub> ) to pea	amp up rate (Liquidus Temp k	3°C/second max	
T <sub>S(max)</sub> to T <sub>1</sub>	- Ramp-up Rate	5°C/second max	
Reflow	-Temperature (T <sub>L</sub> ) (Liquidus)	217°C	
nellow	-Temperature (t <sub>L</sub> )	60 – 150 seconds	
PeakTemp	perature (T <sub>P</sub> )	260 <sup>+0/-5</sup> °C	
Time with	in 5°C of actual peak ure (t <sub>p</sub> )	10 – 30 seconds	
Ramp-dov	vn Rate	6°C/second max	
Time 25°C	to peakTemperature (T <sub>P</sub> )	8 minutes Max.	
Do not ex	ceed	260°C	



#### **Product Dimensions**



#### **Product Marking**




Type Code						
Α	SH75					
В	SH90					
S	SH145					
D	SH230					
R	SH250					
E	SH300 SH350					
G						
I	SH400					
Р	SH470					
V	SH600					

Month Code					
Α	January				
В	February				
С	March				
D	April				
E	May				
F	June				
G	July				
Н	August				
I	September				
J	October				
K	November				
<b>L</b> December					



#### **Part Numbering System and Ordering Information**

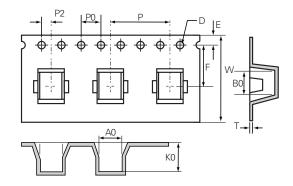


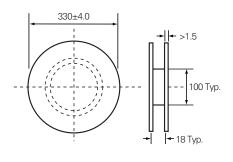
#### **Taping and Reel Specifications**

#### **Taping**

Unit = mm

Item	A0	В0	K0	P0	Р	P P2	
Spec	4.6±0.1	5.4±0.1	5.4+0.2/-0.1	4.0±0.1	12.0±0.1	2.0±0.15	
Item	Е	F	D	W	Т		
Spec	1.75±0.1	7.5±0.1	1.5+0.1/-0.5	16.0±0.3	0.5±0.1		





### **Packaging Quantity:**

900 pcs per reel (13") 1 reel per inner box 10 inner boxes per carton 9,000 pcs per full carton