

Chipsmall Limited consists of a professional team with an average of over 10 year of expertise in the distribution of electronic components. Based in Hongkong, we have already established firm and mutual-benefit business relationships with customers from, Europe, America and south Asia, supplying obsolete and hard-to-find components to meet their specific needs.

With the principle of "Quality Parts, Customers Priority, Honest Operation, and Considerate Service", our business mainly focus on the distribution of electronic components. Line cards we deal with include Microchip, ALPS, ROHM, Xilinx, Pulse, ON, Everlight and Freescale. Main products comprise IC, Modules, Potentiometer, IC Socket, Relay, Connector. Our parts cover such applications as commercial, industrial, and automotives areas.

We are looking forward to setting up business relationship with you and hope to provide you with the best service and solution. Let us make a better world for our industry!



Contact us

Tel: +86-755-8981 8866 Fax: +86-755-8427 6832

Email & Skype: info@chipsmall.com Web: www.chipsmall.com

Address: A1208, Overseas Decoration Building, #122 Zhenhua RD., Futian, Shenzhen, China







MOLDED CASE CIRCUIT BREAKERS UTS150N

Features & Accessories

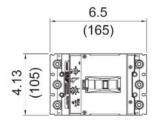
- · Thermal-Magnetic 40 A through 150 A
- · Suitable for Branch Circuit Protection
- Rated Current of 40 to 150 A, Max. 600 Vac, 600 Vdc
- · UL489 Listed for use on UL508 Control Panels
- · Shunt Trip, Undervoltage Release and Other Accessories available.
- · Line and Load Lug Terminals included on All MCCBs
- Toggle Handle provides Three Positions (On/Off and Tripped)
- · HACR (Heating, Air Conditioning and Refrigeration Rated)
- Auxiliary Switch, Alarm Switch, Shunt Trip and Undervoltage Release can be installed in the field.
- · Door-Mounted or Flange-Mounted, Flex Shaft Operating Handles available.
- · All Frame Sizes Suitable For Reverse-Feed Applications
- · All Breakers include Mounting Hardware

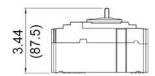




UL Listings

- UL489 MCCB, File E231289
- UL489 Circuit-Breaker Accessories, File E223241





General Specifications

Rated Current (A)	Туре	Number of Poles	UL489 Rated Voltage (Vac)	UL489 Interrupting Capacity (kA rms) AC(50/60Hz) 480 Vac	Wire Size (AWG) (CU)	Torque (Lb-In)	Approx. Weight (Lbs.)
			UTS150 Fra	me			
40	UTS150N-FTU-40-3P-LL-UL						
50	UTS150N-FTU-50-3P-LL-UL						
60	UTS150N-FTU-60-3P-LL-UL		600 (600 Vdc)	35	8-2/0	133.6	3.95
70	UTS150N-FTU-70-3P-LL-UL						
80	UTS150N-FTU-80-3P-LL-UL	3					
90	UTS150N-FTU-90-3P-LL-UL						
100	UTS150N-FTU-100-3P-LL-UL						
125	UTS150N-FTU-125-3P-LL-UL						
150	UTS150N-FTU-150-3P-LL-UL						

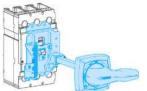
Trip Unit: Fixed Thermal/Fixed Magnetic; Terminals: Lugs on Line and Load Sides; Frame (Width x Height x Depth mm/in): 105/4.13 x 165/6.50 x 87.5/3.44

MOLDED CASE CIRCUIT BREAKERS UTS150N

Handles

UL489 Extended Disconnect Handles

- Mechanism for mounting on outside of enclosure
- Padlockable provision for safety lockout
- Shafts can be cut to length to fit your enclosure
- Choose from UL Type 1, 12 or UL Type 3, 4, 4X



Type 1, 12	Type 3, 3R, 4	Type 3, 4, 4x	Used with MCCB:
EHUOC-12	EHVOC-12	EHXOC-12	UTE100
EHUOC-16/24	EHVOC-16/24	EHXOC-16/24	015100
EHU2-12	EHV2-12	EHX2-12	UTS150,
EHU2-16/24	EHV2-16/24	EHX2-16/24	UTS250
EHU3-12	EHV3-12	EHX3-12	UTS400,
EHU3-16/24	EHV3-16/24	EHX3-16/24	UTS600
EHU5-12	EHV5-12	EHX5-12	UTS800,
EHU5-16/24	EHV5-16/24	EHX5-16/24	UTS1200

Flange-Mounted Cable Operating Handles

- · Cable-operated disconnect handle for flange mount
- · Flexible cable allows for easy installation
- · Padlockable for safety lockout
- Cable lengths available: 36, 48, 60, 72, 84, & 128"
- · Cable sold separately
- Choose from UL Type 1, 12, 3R, 4, 12 or UL Type 4, 4X

Type 1, 3, 3R, 4, 12	TYPE 4, 4X	Used with MCCB:
COM0/FHU-S	COM0/FHX-S	UTE100
COM2/FHU-S	COM2/FHX-S	UTS150, UTS250
COM3/FHU-L	COM3/FHX-L	UTS400, UTS600
COM5/FHU-L	COM5/FHX-L	UTS800, UTS1200



Flange Cables

Part #:	Cable Length (Inch):	Used with MCCB:	
FH2-36	36		
FH2-48	48	UTE100,	
FH2-60	60	UTS150, UTS250	
FH2-72	72	013230	
FH4-36	36		
FH4-48	48	UTS400,	
FH4-60	60	UTS600	
FH4-72	72		
FH5-60	60		
FH5-84	84	UTS800,	
FH5-128	128	UTS1200	

Locking Devices

Removable Locking Device

- · Easily attaches to the MCCB
- Allows handle to be locked in "OFF" position which guarantees isolation according to UL489
- 3 padlocks may be used with shackle diameters ranging from 0.2" - 0.3" (not supplied)

Mechanical Interlock Device

- Device locks two breakers together and provides
 3 positions: Left Off Right On, Left On Right Off,
 and Left Off Right Off
- Front interlocking plate allows installation of a padlock (not supplied) in order to fix the position. Two padlocks may be used to fix Left Off - Right Off

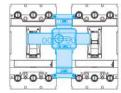
Fixed Plate Locking Device

- · Easily attaches to the MCCB
- Allows handle to be padlocked in "ON" or "OFF" position. Locking in "OFF" position guarantees isolation according to IEC 60947-2

Part Number:	Used with MCCB:
	Pad Lock
PLO	UTE100
PL2	UTS150, UTS250
PL3	UTS400, UTS600
PL5	UTS800, UTS1200
	Pad Handle Lock
PHLO	UTE100
PHL2	UTS150, UTS250
PHL3	UTS400, UTS600
PHL5	UTS800, UTS1200
Me	echanical Interlock
MIT03	UTE100
MIT23	UTS150, UTS250
MIT33	UTS400, UTS600
MIT53	UTS800, UTS1200







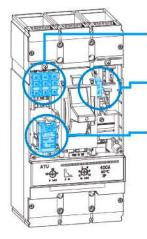
le Mechanical Interlock



Fixed Plate Locking

MOLDED CASE CIRCUIT BREAKERS UTS150N

Internal Modules



Module Options Auxiliary Switch (AX)

 Provides remote "On" and "Off" indication

Alarm Switch (AL)

 Provides immediate indication of a breaker trip.

Shunt and Undervoltage Trips (SHT) & (UVT)

- (SHT) Opens breaker in response to externally applied volt age signal.
- (UVT) Automatically trips when control voltage drops. Breaker cannot be closed again until voltage returns to 85% of control voltage.

Auxiliary and Alarm Switch Modules

Part #:	Used on MCCB:	Side:	Contact Rating:	Configuration:
	Auxilia	ry Switch Modu	ıles	
AX-0-R		Left		SPDT
AX-0-T	UTE100	Right	5A @ 125Vac	
AX-AL-0-T		Right	Right 3A @ 250Vac	
AX	UTS150-600	-	0.4A @ 125Vdc 0.2A @ 250Vdc	1NC)
AX-5	UTS800-1200	S	0.27 @ 250400	
	Alarn	n Switch Modul	es	
ALO-R	LITE100	Left	5A @ 125Vac	SPDT
AL0-T	UTE100	Right	3A @ 250Vac	
AL	UTS150-600	(i=)	0.4A @ 125Vdc	(1NO, 1NC)
AL-5	UTS800-1200	-	0.2A @ 250Vdc	INC)

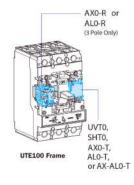
Shunt Trip Modules

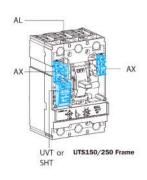
Part#:	Control Voltage (Vn)	Current:	Operating Voltage:	Used on MCCB:	
SHT-0-12	12 Vac/dc	30mA	-	+	
SHT-0-24	24 Vac/dc	27mA	1007111	UTE100	
SHT-0-100	110-130 Vac/dc	5.8mA	AC: 0.7-1.1Vn DC: 0.8-1.1Vn		
SHT-0-200	200-250 Vac/dc	5.4mA	DC: 0.8-1.1VII		
SHT-0-440	440-500 Vac/dc	3.5mA			
SHT-12	12 Vdc	30mA		UTS150 UTS250 UTS400 UTS600	
SHT-24	24 Vac/dc	24mA			
SHT-110	110-130 Vac/dc	10.5mA	AC/DC:		
SHT-220	220-240 Vac, 250 Vdc	7.5mA	0.7-1.1Vn		
SHT-380	380-500 Vac/dc	2.3mA			
SHT-5-24	24-30 Vdc	Power	0.6-1.1Vn		
SHT-5-100	110-130 Vac/dc	Consumption		UTS800	
SHT-5-200	200-250 Vac/dc	200W Inrush	0.56-1.1Vn	UTS1200	
SHT-5-440	380-480 Vac/dc	5W Steady-State			

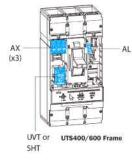
Undervoltage Release Modules

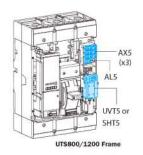
Part #:	Control Voltage (Vn)	Current:	Tripping Voltage:	Used on MCCB:
UVT-0-24	24 Vac/dc	27mA		UTE100
UVT-0-100	110-110 Vac/dc	5.8mA	0.30.0.701/-	
UVT-0-200	200-220 Vac/dc	5.4mA	0.20-0.70Vn	
UVT-0-440	440-480 Vac/dc	3.5mA		
UVT-24	24 Vac/dc	27mA		UTS150 UTS250 UTS400 UTS600
UVT-100	110-130 Vac/dc	5.8mA		
UVT-200	220-240 Vac, 250 Vdc	5.4mA	0.35-0.70Vn	
UVT-440	440-480 Vac/dc	3.5mA		
UVT-5-24	24-30 Vdc	Power		
UVT-5-100	110-130 Vac/dc	Consumption	0.44.0.50\/-	UTS800
UVT-5-200	200-250 Vac/dc	200W Inrush	0.44-0.60Vn	UTS1200
UVT-5-440	380-480 Vac/dc	5W Steady-State		

Possible Configuration of Internal Modules







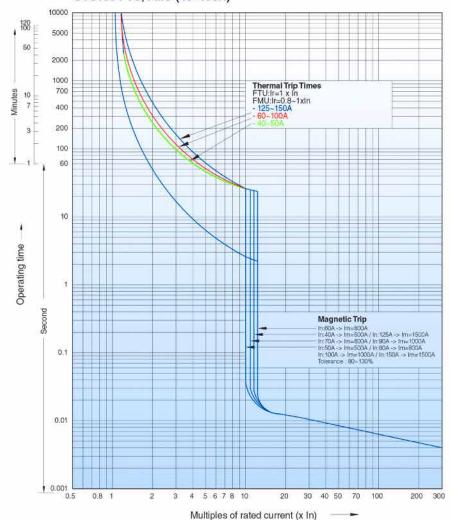


UTS150 CHARACTERISTIC

This curve is to be used for application and coordination purposes only.

All time/current characteristic curve data is based on 40°C ambient cold start.

UTS150 FTU, FMU (40~150A)



DATING	FTU		
RATING UTS150	2P/3P	MAG TRIP (80%~130%	
40	0	500A	
50	0	SUUA	
60	0		
70	0	800A	
80	0		
90	0	10004	
100	0	1000A	
125	0	1500A	
150	0		

RATING	FMU				
UTS150	2P/3P	RATING RANGE (0.8-1 x ln)	MAG TRIP (80%~130%)		
40	0	32-40A	500A		
60	0	48~60A	800A		
80	0	64~80A	800A		
100	0	80~100A	1000A		
150	0	120-150A	1500A		