

Chipsmall Limited consists of a professional team with an average of over 10 year of expertise in the distribution of electronic components. Based in Hongkong, we have already established firm and mutual-benefit business relationships with customers from, Europe, America and south Asia, supplying obsolete and hard-to-find components to meet their specific needs.

With the principle of "Quality Parts, Customers Priority, Honest Operation, and Considerate Service", our business mainly focus on the distribution of electronic components. Line cards we deal with include Microchip, ALPS, ROHM, Xilinx, Pulse, ON, Everlight and Freescale. Main products comprise IC, Modules, Potentiometer, IC Socket, Relay, Connector. Our parts cover such applications as commercial, industrial, and automotives areas.

We are looking forward to setting up business relationship with you and hope to provide you with the best service and solution. Let us make a better world for our industry!



Contact us

Tel: +86-755-8981 8866 Fax: +86-755-8427 6832

Email & Skype: info@chipsmall.com Web: www.chipsmall.com

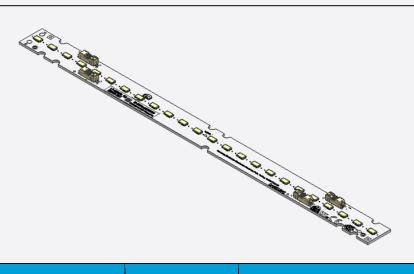
Address: A1208, Overseas Decoration Building, #122 Zhenhua RD., Futian, Shenzhen, China







Datasheet



MODEL NAME	ССТ	SEC CODE
	3000K	SI-B8V11428001
LT-M282C	3500K	SI-B8U11428001
GEN3	4000K	SI-B8T11428001
	5000K	SI-B8R11428001

DEVELOP.	CUSTOMER		

SAMSUNG ELECTRONICS CO,.LTD.

1 Samsung-ro , Giheung-gu , Yongin-si , Gyeonggi-do 17113 , KOREA

Rev	Remark	Page	Date	Traced
0.0	The First Specification established.	ALL	17.05.17	DAEUN.R

LED Module

LT-M282C GEN3











Features & Benefits

- · Easy connection with re-workable poke-in connector
- Fit better to replace conventional T5, T8 fixture with narrow width
- Full Certifications

Applications

Indoor Lighting:

- Office / Retail / Living space
- Area Panels, Troffer and Linear Pendants
- Channel and Cove lighting

Table of Contents

1.	Product Code Information	 3
2.	Characteristics	 4
3.	Structure and Assembly	 6
4.	Certification and Declaration	 7
5.	Label Structure	 8
6.	Packing Structure	 10
7.	Precautions in Handling & Use	 11
APPENDIX		
1.	Applicable Solid Wires	 12



1. Product Code Information

Nominal CCT (K)	Product Code
3000K	SI-B8V11428001
3500K	SI-B8U11428001
4000K	SI-B8T11428001
5000K	SI-B8R11428001

a) Basic Information

Item	Rating	Unit	Remark
Rated Lifetime	>50,000	hour	L70B50
Ingress Protection (IP)	no rating	-	
Ambient / Operating Temperature (t _{amb})	-20 ~ +50	ēС	
Storage Temperature	-30 ~ +80	ōС	

b) Electro-Optical Characteristics

Item	Nom. CCT		Ra	ing		Remark		
ttom	(K)	Min	Тур.	Max	Unit	Heman		
	3000	1495	1660	1845				
Luminous Flux (Φ _v)	3500	1510	1680	1865		les-		
Luminous Flux (Ψ_v)	4000	1555	1730	1920	lm			
	5000	1555	1730	1920		$I_{\rm f}=450 mA$		
	3000	134	149	165		$t_{\rm p}=50^{\rm o}{\rm C}$		
Luminous Efficacy	3500	135	151	167	lm/W 	Im AAI	Im AA	
Luminous Emcacy	4000	139	155	172				
	5000	139	155	172				
	3000	2944	3032	3127				
CCT	3500	3331	3443	3566	K	-		
001	4000	3815	3959	4114	K			
	5000	4825	5010	5209				
Color Consistency (initial)		-	3	-		Mac Adam step		
Color Rendering Index (Ra)	-	80	83	-	-	Integrating Sphere		
Operating Current (I _f)	-	-	450	540	mA	-		
Operating Voltage (V _f)	-	23.3	24.8	27.3	Vdc	$I_f = 450 \text{mA}$		
Power Consumption	-	10.5	11.2	12.3	$V t_p = 50^{\circ}C$	$t_{\rm p}=50^{\rm o}{\rm C}$		

Notes:

- 1) t_p : temperature at which performance is specified; measured at "Tc point".
- 2) Samsung maintains a measurement tolerance of : Luminous flux: ±7 %, CRI: ±3.0, Voltage: ±0.3 V, Power Consumption: ±0.3W
- 3) Measurement tolerance of the color coordinates is ± 0.005

※ Optional

Item	Nom. CCT		Ra	ting		Remark
item	(K)	Min	Тур.	Max	Unit	Homan
	3000	1420	1580	1755		
	3500	1445	1605	1785	Im I _f = 425m,	
Luminous Flux (Φ_v)	4000	1485	1650	1835		
	5000	1485	1650	1835		$I_{\rm f}=425mA$
	3000	135	151	167		$t_{\rm p}=50^{\rm o}{\rm C}$
Luminous Efficacy	3500	138	153	170	Im/W	
Luminous Emcacy	4000	141	157	175		
	5000	141	157	175		
Operating Current (I _f)	-	-	425	-	mA	-
Operating Voltage (V _f)	-	23.2	24.7	27.1	Vdc	$I_f = 425 \text{mA}$
Power Consumption	-	9.9	10.5	11.5	$t_p = 50^{\circ}C$	

Notes:

- 1) t_p : temperature at which performance is specified; measured at "Tc point".
- 2) Samsung maintains a measurement tolerance of : Luminous flux: ±7 %, CRI: ±3.0, Voltage: ±0.3 V, Power Consumption: ±0.3W
- 3) Measurement tolerance of the color coordinates is ± 0.005

c) Temperature Characteristics

Item	Nominal(t _p)*	Life**	Max(t _c)***	Unit
Temperature	50	80	90	ōC

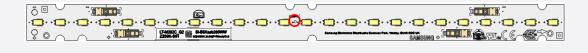
Notes:

- * Temperature used to specify performance of the module (t_p) .
- ** Rated maximum performance temperature at which lifetime is specified.
- *** Rated maximum temperature, highest permissible temperature to avoid safety risk (t_c).

All temperatures are measured at the designated "Tc point" as indicated on the module. (See page 5)

d) Thermal Measurement

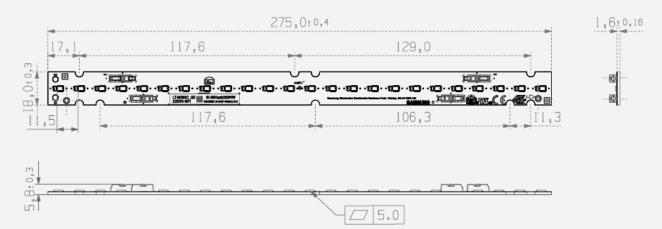
Performance temperatures are measured on "Tc point" as indicated on the module.





3. Structure and Assembly

a) Appearance & Dimension



Dimension	Specification	Tolerance	Unit
Module Length	275.0	±0.4	mm
Module Width	18.0	±0.3	mm
Module Height	5.8	±0.3	mm
PCB Thickness	1.6	±0.16	mm
Module Weight	14.0	±1.0	g

b) Structure

Item	Specification			
LED	LM561B+ Middle Power LED			
PCB	Material : copper, solder mask, epoxy			
Connector	Reworkable poke-in connector type			
Wire	24~18 AWG ; terminal strip length of 7.5~8.5 mm (Appendix 1)			

c) Schematic Circuit


- 8S x 3P

4. Certification and Declaration

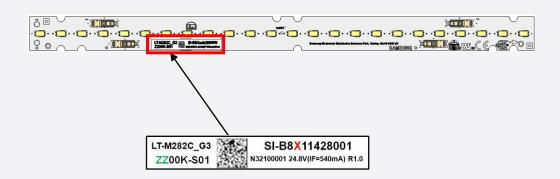
ltem	Compliant to	Remark
	CE	IEC / EN 62031, IEC / EN 62471
Test & Certification	UL / cUL	E344519
	Photo biological Safety (LM561B+ LED)	IEC / EN 62471
Declaration	RoHS	Hazardous Substance & Material
Declaration	REACH	Hazardous Substance & Material

5. Label Structure

a) Module Label



Number	ltem	Remark
1	Model code	Refer to page 3 X = V, U, T, R
2	Product name	
3	Color temperature	ZZ = 30, 35, 40, 50
4	LED maker & Bin rank	-S (Samsung) 00~ZZ
5	SMT date	N321 (2013-March-21th)
6	Serial No.	00001~99999; Setting "00001" every working day
7	Operating Current Max. & VoltageTyp.	
8	Product Revision	
9	QR Code	SI-B8X11428001_N321100001ZZ00K-S01

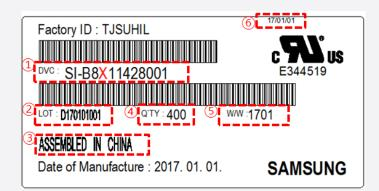


b) TRAY & MBB bag LABEL



Number	Item	Remark
1	Model Code	Refer to page 3
2	LOT ID	
3	Quantity	Refer to page 10
4	Date of production	
<u>(5)</u>	Date of Issue	

C) Box Label



Number	ltem	Remark
1)	Model Code	Refer to page 3
2	LOT ID	
3	Place of origin	
4	Quantity	Refer to page 10
(5)	Describe production week	
6	Date of Issue	

6. Packing Structure

Product	Decking	Ougatity (madulas)	Dimension (mm)		
	Packing	Quantity (modules) -	Length	Width	Height
LT-M282C GEN3	Tray	40 ea	380	330	24
	Outer Box	400 ea	385	335	225
	Pallet	12800 ea	1100	1100	130

7. Precautions in Handling & Use

A. The LED Lighting Modules for white light are devices which are materialized by combining white LEDs.

The color of white light can differ a little unusually to diffuser plate(sign-board panel).

Also when the LEDs are illuminating, operating current should be decided after considering the ambient maximum temperature.

B. Handling

To prevent the LED Lighting Modules from making any defectives, please handle the LED Lighting Modules with care as follows.

- (1) Don't drop the unit and don't give the unit any shocks.
- (2) Don't bend the PCB and don't touch the LED Resin.
- (3) Don't storage the Module in a dusty place or room.
- (4) Don't take the product apart.
- (5) Don't touch the LED and also PCB and other circuit parts of Module with your naked fingers or sharpness things.
- (6) Take care so that do not pull wire with hand in case of carries or moves LED Lighting Modules.

C. Cleaning

The LED Lighting Modules should not be used in any type of fluid such as water, oil, organic solvent, etc.

It is recommended that IPA (Isopropyl Alcohol) be used as a solvent for cleaning the LED Lighting Modules.

When using other solvents, it should be confirmed beforehand whether the solvents will dissolve the package and the resin or not. Freon solvents should not be used to clean the LEDs because of worldwide regulations. Do not clean the LED Lighting Modules by the ultrasonic.

Before cleaning, a pre-test should be done to confirm whether any damage to the LED Lighting Modules will occur.

D. Static Electricity

Static electricity or surge voltage damages the LED Lighting Modules. Please keep the working process anti-static electricity condition to prevent the Lighting from destroying, as following.

- (1) Anyone who handles the unit should be well grounded.(earth ring or anti-static glove)
- (2) Anyone who handles the unit should wear anti-electrostatic working clothes.
- (3) All kinds of device and instruments, such as working table, measuring instruments and assembly jigs in your production lines should be well grounded.

E. Storage

The LED Lighting Modules must be stored to insert a package of a moisture absorbent material(silica gel) in a box.

F. Others

If over voltage which exceeds the absolute maximum rating is applied to LED Lighting Modules.

It will cause damage Circuits(that LED is included) and result in destruction.

Do not directly look into lighted LED with naked eyes.

Please use this product within 5 months, which is kept in its original packaging unopened when Stocked



-Appendix

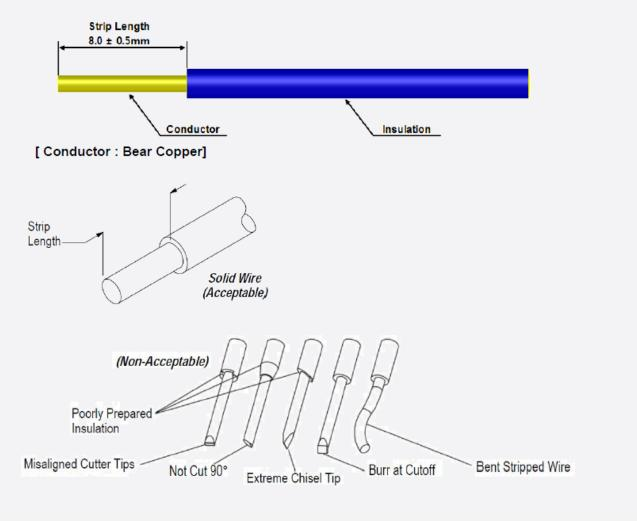
1. Applicable Solid Wires

a) Applicable solid wires only

Wire Range AWG NO.	Number of Conductors / Diameter of a conductors (NO. / mm)	Insulation Diameter (mm)	Conductor Type	
24	1 / 0.51	1.35	Solid	
22	1 / 0.64	1.48		
20	1 / 0.81	1.65		
18	1 / 1.02	1.86		

* outside insulation diameter Φ2.1mm Max.

b) Wire strip length



Legal and additional information.

About Samsung Electronics Co., Ltd.

Samsung Electronics Co., Ltd. is a global leader in technology, opening new possibilities for people everywhere. Through relentless innovation and discovery, we are transforming the worlds of TVs, smartphones, tablets, PCs, cameras, home appliances, printers, LTE systems, medical devices, semiconductors and LED solutions. We employ 286,000 people across 80 countries with annual sales of US\$216.7 billion. To discover more, please visit www.samsungled.com.

Copyright © 2017 Samsung Electronics Co., Ltd. All rights reserved. Samsung is a registered trademark of Samsung Electronics Co., Ltd. Specifications and designs are subject to change without notice. Non-metric weights and measurements are approximate. All data were deemed correct at time of creation. Samsung is not liable for errors or omissions. All brand, product,

service names and logos are trademarks and/or registered trademarks of their

respective owners and are hereby recognized and acknowledged.

Samsung Electronics Co., Ltd. 95, Samsung 2-ro Giheung-gu Yongin-si, Gyeonggi-do, 446-711 KOREA

www.samsungled.com

