

Chipsmall Limited consists of a professional team with an average of over 10 year of expertise in the distribution of electronic components. Based in Hongkong, we have already established firm and mutual-benefit business relationships with customers from, Europe, America and south Asia, supplying obsolete and hard-to-find components to meet their specific needs.

With the principle of "Quality Parts, Customers Priority, Honest Operation, and Considerate Service", our business mainly focus on the distribution of electronic components. Line cards we deal with include Microchip, ALPS, ROHM, Xilinx, Pulse, ON, Everlight and Freescale. Main products comprise IC, Modules, Potentiometer, IC Socket, Relay, Connector. Our parts cover such applications as commercial, industrial, and automotives areas.

We are looking forward to setting up business relationship with you and hope to provide you with the best service and solution. Let us make a better world for our industry!



Contact us

Tel: +86-755-8981 8866 Fax: +86-755-8427 6832

Email & Skype: info@chipsmall.com Web: www.chipsmall.com

Address: A1208, Overseas Decoration Building, #122 Zhenhua RD., Futian, Shenzhen, China








LED Module

M-series 4ft_A M-series 4ft_B M-series 4ft_C









Features & Benefits

- 4ft length to reduce labor in connection of LED boards
- Possible for tab mounting to minimize screwing
- Perfect combination through product family with M-series (M562x, M282x)

Applications

Indoor Lighting:

- Office / Retail / Living space
- Area Panels, Troffer and Linear Pendants
- Channel and Cove lighting

Table of Contents

1.	Product Code Information	 3
2.	Characteristics	 ۷
3.	Structure and Assembly	 8
4.	Certification and Declaration	 12
5.	Label Structure	 13
6.	Packing Structure	 14
7.	Precautions in Handling & Use	 15
APPENDIY 1	To vs Lifetime	 16

1. Product Code Information

a) M-series 4ft A

Nominal CCT (K)	Product Code
3000	SI-B8V221B20WW
3500	SI-B8U221B20WW
4000	SI-B8T221B20WW
5000	SI-B8R221B20WW

b) M-series 4ft B

Nominal CCT (K)	Product Code
3000	SI-B8V301B20WW
3500	SI-B8U301B20WW
4000	SI-B8T301B20WW
5000	SI-B8R301B20WW

c) M-series 4ft C

Nominal CCT (K)	Product Code
3000	SI-B8V341B20WW
3500	SI-B8U341B20WW
4000	SI-B8T341B20WW
5000	SI-B8R341B20WW

2. Characteristics

Item	Rating	Unit	Remark
Rated Lifetime	>50,000	hour	L70B50
Ingress Protection (IP)	no rating	-	
Ambient / Operating Temperature (t_{amb})	-20 ~ +50	°C	
Storage Temperature	-30 ~ +80	°C	

(a) M-series 4ft A

Item	Nom. CCT		Rat	ting		Remark
reni	(K)	Min	Тур.	Max	Unit	Remark
	3000	2845	3160	3510		
Luminous Flux (Φ_v)	3500	2890	3210	3565	- lm	
Luminous Flux (Ψ_{v})	4000	2970	3300	3665	. 1111	
	5000	2970	3300	3665		
	3000	127	142	157		
I T. CC	3500	129	144	160	— 1m/W	T 000 A
Luminous Efficacy	4000	133	148	164		$I_{\rm f} = 900 \text{ mA}$ $t_{\rm p} = 50 \text{ °C}$
	5000	133	148	164		
	3000	2922	3038	3166		
CCT	3500	3307	3455	3621	. К	
CCI	4000	3781	3975	4188	K	
	5000	4789	5030	5302		
Color Rendering Index (Ra)		80	83	-	-	
Operating Current (I _f)		-	900	1080	mA	-
Operating Voltage (V _f)		23.56	24.8	26.04	Vdc	If = 900 mA
Power Consumption		21.2	22.3	23.4	W	tp = 50 °C

Notes:

- 1) t_p : temperature at which performance is specified; measured at "te point".
- 2) Samsung maintains a measurement tolerance of: Luminous flux: ±7%, CRI: ±3.0, Voltage: ±0.3V, Power Consumption: ±0.3W

(b) M-series 4ft B

Item	Nom. CCT		Rat	ting		Remark
	(K)	Min	Тур.	Max	Unit	remark
	3000	3790	4210	4680		
Luminous Flux (Φ_v)	3500	3850	4280	4755	_	
Luminous Flux (Φ_v)	4000	3960	4400	4890	- 1m	
	5000	3960	4400	4890	-	
	3000	127	141	157		
Luminous Efficacy	3500	129	144	160	— lm/W	$I_f = 1200 \text{ mA}$
Luminous Efficacy	4000	133	148	164		$t_{\rm p} = 1200 \text{ mA}$ $t_{\rm p} = 50 \text{ °C}$
	5000	133	148	164		
	3000	2922	3038	3166		
CCT	3500	3307	3455	3621	- - к	
CCI	4000	3781	3975	4188		
	5000	4789	5030	5302	-	
Color Rendering Index (Ra)		80	83	-	-	
Operating Current (I _f)		-	1200	1440	mA	-
Operating Voltage (V _f)		23.56	24.8	26.04	Vdc	If = 1200 mA
Power Consumption		28.3	29.8	31.2	W	tp = 50 °C

Notes:

- 3) t_p : temperature at which performance is specified; measured at "te point".
- 4) Samsung maintains a measurement tolerance of: Luminous flux: ±7%, CRI: ±3.0, Voltage: ±0.3V, Power Consumption: ±0.3W

(c) M-series 4ft C

Item	Nom. CCT		Rat	ing		Remark
	(K)	Min	Тур.	Max	Unit	
	3000	4565	5070	5635		
Luminous Flux (Φ_v)	3500	4635	5150	5720	- - 1m	
Lummous Fiux (Ψ _V)	4000	4780	5310	5900	- 1111	
	5000	4780	5310	5900		
	3000	136	151	168		
Luminous Efficacy	3500	138	153	170	- lm/W	Y 1400 A
Luminous Efficacy	4000	142	158	176		$I_{\rm f} = 1400 \text{ mA}$ $t_{\rm p} = 50 \text{ °C}$
	5000	142	158	176		
	3000	2917	3033	3159		
CCT	3500	3298	3445	3610	- к	
CCI	4000	3768	3960	4174		
	5000	4773	5012	5283		
Color Rendering Index (Ra)		80	83	-	-	
Operating Current (I _f)		-	1400	2160	mA	-
Operating Voltage (V _f)		22.8	24.0	25.2	Vdc	If = 1400 mA
Power Consumption		31.9	33.6	35.3	W	tp = 50 °C

Notes:

- 5) t_p : temperature at which performance is specified; measured at "te point".
- 6) Samsung maintains a measurement tolerance of: Luminous flux: ±7%, CRI: ±3.0, Voltage: ±0.3V, Power Consumption: ±0.3W

Item	Nominal*	Life**	Max***	Unit
Temperature	50 (t _p)	80(t _{p, 50})	90(t _c)	°C

Notes:

- * Temperature used to specify performance of the module (t_p) .
- ** Rated maximum performance temperature at which lifetime is specified $(t_{p,50})$.
- *** Rated maximum temperature, highest permissible temperature to avoid safety risk (t_c) .

All temperatures are measured at the designated "tc point" as indicated on the module.

3. Structure and Assembly

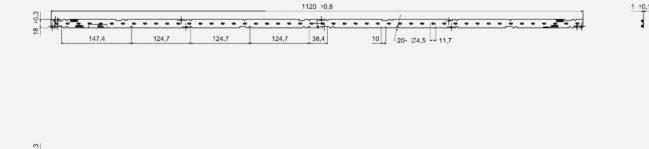
a) Appearance



b) Dimension

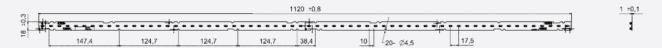
M-series 4ft A

Dimension	Specification	Tolerance	Unit
Module Length	1120.0	±0.8	mm
Module Width	18.0	±0.3	mm
Module Height	5.2	±0.3	mm
PCB Thickness	1.0	±0.16	mm
Module Weight	42.0	±2.2	g



M-series 4ft B

Dimension	Specification	Tolerance	Unit
Module Length	1120.0	±0.8	mm
Module Width	18.0	±0.3	mm
Module Height	5.2	±0.3	mm
PCB Thickness	1.0	±0.16	mm
Module Weight	43.0	±2.2	g





M-series 4ft C

Dimension	Specification	Tolerance	Unit
Module Length	1120.0	±0.8	mm
Module Width	18.0	±0.3	mm
Module Height	5.2	±0.3	mm
PCB Thickness	1.0	±0.16	mm
Module Weight	45.0	±2.3	g







c) Assembly

Connectors on the board are provided for easy wiring with the LED driver and between modules

[Front connector]



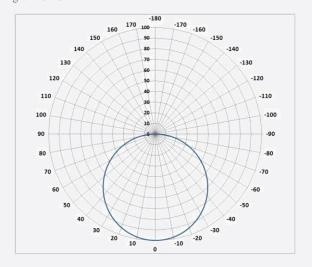


d) Structure

Item	Specification		
LED	LM561B+ Middle Power LED		
PCB	Material: copper, solder mask, epoxy		
Connector	Connector Reworkable poke-in connector type		
Wire	0.511~1.02 mm² (24~18 AWG)		

e) Light Distribution

Polar Intensity Diagram: Beam Angle $115 \pm 5^{\circ}$



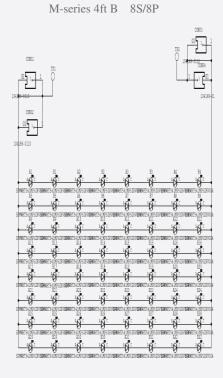
f) Thermal Management

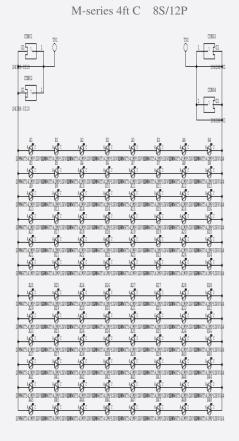
Performance temperatures are measured on "tc point" as indicated on the module.



g) Schematic Circuit

M-series 4ft A 8S/6P






4. Certification and Declaration

Item	Compliant to	Remark
Test & Certification	CE	T.B.D
	ENEC	-
	VDE	-
	UL	E344519
	cUL	E344519
	Photo biological Safety(LM561B+ LED)	IEC / EN 62471
Declaration -	RoHS	Hazardous Substance & Material
	REACH	Hazardous Substance & Material

5. Label Structure

a) Module Label

[Printing Label]



[Information of Barcode]

① Model code: SI-B8X221B20WW

SI-B8**X**301B20WW

SI-B8**X**341B20WW

X: V (3000K), U (3500K), T (4000K), R (5000K), P (6500K)

2 Product name: LT-MB22A

LT-MB22B

LT-MB22C

3 Color temperature: ZZ00K

ZZ: 30, 35, 40, 50

4 LED maker: -S (Samsung)

Group No.: 01 (Binning group)

⑤ SMT date: N321 (2013-March-21)

1 (January), · · · · · 9(September), A (October), B (November), C (December) (month)

01, 02, 03, · · · · · 31th (date)

6 Serial No.: 00001~99999; Setting "00001" every working day

7 Voltage(IF)

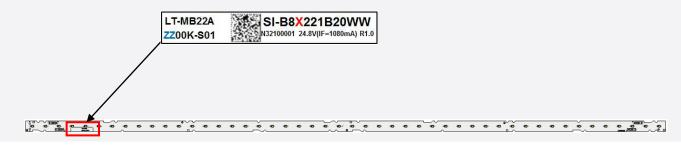
8 Product Revision: R1.0

[QR CODE Information]

① Example: SI-B8X221B20WW_ N321100001ZZ00K-S01

② 34 digits: Model code (14) + Space (1) + SMT date (4) + SMT line No. (1) + Serial No. (5) + Color temperature (5) + Dash(1) + LED maker (1) + GROUP No. (2)

Model CODE	SI-B8 X 221B20WW		
QR CODE Information	SI-B8 X 221B20WW_N321100001 ZZ 00K-S01		



b) Tray & MBB Label

- 100mm x 50mm



① Model code: SI-B8X221B20WW

② LOT: 20160101-D0001

Packing Date(8 digit) → 20160101

Production Site(1digit)

Serial no(4 digit) → 0001~9999, A111~A999

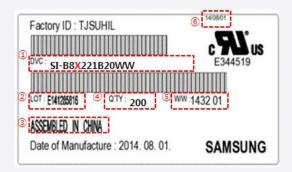
③ QTY: Quantity of Packaged Bar (5 Digit)

W/W: Production Year(2 digit) + Production Week(2 digit)

⑤ Issue date of Label: 16:year/01:month/01:day

c) Box Label

- 100mm x 50mm

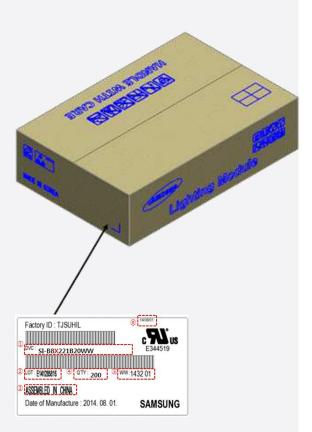


The lot number is composed of the following characters:

- ① Product code
- ② Lot ID
- 3 Place of origin
- 4 Quantity
- ⑤ Describe production week
- 6 Date of Issue



ARTICLE	TRAY	BOX	PALLET	REMARKS
Quantity	20 ea	200 ea	2400 ea	



7. Precautions in Handling & Use

A. The LED Lighting Modules for white light are devices which are materialized by combining white LEDs.

The color of white light can differ a little unusually to diffuser plate(sign-board panel).

Also when the LEDs are illuminating, operating current should be decided after considering the ambient maximum temperature.

B. Handling

To prevent the LED Lighting Modules from making any defectives, please handle the LED Lighting Modules with care as follows.

- (1) Don't drop the unit and don't give the unit any shocks.
- (2) Don't bend the PCB and don't touch the LED Resin.
- (3) Don't storage the Module in a dusty place or room.
- (4) Don't take the product apart.
- (5) Don't touch the LED and also PCB and other circuit parts of Module with your naked fingers or sharpness things.
- (6) Take care so that do not pull wire with hand in case of carries or moves LED Lighting Modules.

C. Cleaning

The LED Lighting Modules should not be used in any type of fluid such as water, oil, organic solvent, etc.

It is recommended that IPA (Isopropyl Alcohol) be used as a solvent for cleaning the LED Lighting Modules.

When using other solvents, it should be confirmed beforehand whether the solvents will dissolve the package and the resin or not. Freon solvents should not be used to clean the LEDs because of

worldwide regulations. Do not clean the LED Lighting Modules by the ultrasonic.

Before cleaning, a pre-test should be done to confirm whether any damage to the LED Lighting Modules will occur.

D. Static Electricity

Static electricity or surge voltage damages the LED Lighting Modules. Please keep the working process anti-static electricity condition to prevent the Lighting from destroying, as following.

- (1) Anyone who handles the unit should be well grounded.(earth ring or anti-static glove)
- (2) Anyone who handles the unit should wear anti-electrostatic working clothes.
- (3) All kinds of device and instruments, such as working table, measuring instruments and assembly jigs in your production lines should be well grounded.

E. Storage

The LED Lighting Modules must be stored to insert a package of a moisture absorbent material(silica gel) in a box.

F. Others

If over voltage which exceeds the absolute maximum rating is applied to LED Lighting Modules.

It will cause damage Circuits(that LED is included) and result in destruction.

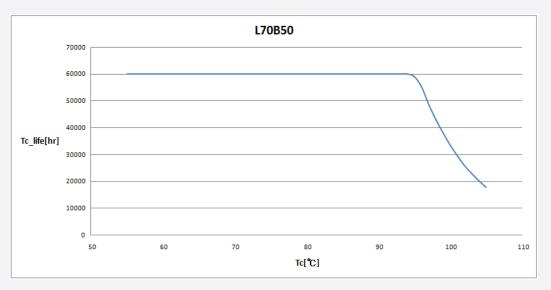
Do not directly look into lighted LED with naked eyes.

Please use this product within 5 months, which is kept in its original packaging unopened when stocked



APPENDIX 1. Tc vs Lifetime

M-series 4ft A,B,C



@150mA/LED

Legal and additional information.

About Samsung Electronics Co., Ltd.

Samsung Electronics Co., Ltd. is a global leader in technology, opening new possibilities for people everywhere. Through relentless innovation and discovery, we are transforming the worlds of TVs, smartphones, tablets, PCs, cameras, home appliances, printers, LTE systems, medical devices, semiconductors and LED solutions. We employ 286,000 people across 80 countries with annual sales of US\$216.7 billion. To discover more, please visit www.samsungled.com.

Copyright © 2016 Samsung Electronics Co., Ltd. All rights reserved.

Samsung is a registered trademark of Samsung Electronics Co., Ltd.

Specifications and designs are subject to change without notice. Non-metric weights and measurements are approximate. All data were deemed correct at time of creation. Samsung is not liable for errors or omissions. All brand, product, service names and logos are trademarks and/or registered trademarks of their respective owners and are hereby recognized and acknowledged.

Samsung Electronics Co., Ltd. 95, Samsung 2-ro Giheung-gu Yongin-si, Gyeonggi-do, 446-711 KOREA

www.samsungled.com

