

Chipsmall Limited consists of a professional team with an average of over 10 year of expertise in the distribution of electronic components. Based in Hongkong, we have already established firm and mutual-benefit business relationships with customers from, Europe, America and south Asia, supplying obsolete and hard-to-find components to meet their specific needs.

With the principle of "Quality Parts, Customers Priority, Honest Operation, and Considerate Service", our business mainly focus on the distribution of electronic components. Line cards we deal with include Microchip, ALPS, ROHM, Xilinx, Pulse, ON, Everlight and Freescale. Main products comprise IC, Modules, Potentiometer, IC Socket, Relay, Connector. Our parts cover such applications as commercial, industrial, and automotives areas.

We are looking forward to setting up business relationship with you and hope to provide you with the best service and solution. Let us make a better world for our industry!



Contact us

Tel: +86-755-8981 8866 Fax: +86-755-8427 6832

Email & Skype: info@chipsmall.com Web: www.chipsmall.com

Address: A1208, Overseas Decoration Building, #122 Zhenhua RD., Futian, Shenzhen, China







LED Module

LT-F562A_G2











Features & Benefits

- Excellent for High Bay, Low Bay and High Mount Fixtures
- Metal Core PCB for maximum heat dissipation
- Simple mounting Screw mounted on module edges
- Continuous LED spacing for even lumen distribution
- Input and Output Poke-In connectors for easy wiring
- End to End mounting for long linear applications
- Full Certifications

Applications

Indoor Lighting:

• High Bay / Low Bay / High Mount Fixtures

Table of Contents

1.	Product Code Information	 3
2.	Characteristics	 4
3.	Structure and Assembly	 6
4.	Certification and Declaration	 Ģ
5.	Label Structure	 1(
6.	Packing Structure	 1
7.	Precautions in Handling & Use	 12
APPENDIX 1.	Tc vs Lifetime	 13
APPENDIX 2.	If vs Luminous Flux	 14
APPENDIX 3	It vs Efficiency	 14

1. Product Code Information

F562A_G2

Nominal CCT (K)	Product Code
3000	SI-B8V342560WW
3500	SI-B8U342560WW
4000	SI-B8T342560WW
5000	SI-B8R342560WW

2. Characteristics

Item	Rating	Unit	Remark
Rated Lifetime	>50,000	hour	L70B50
Ingress Protection (IP)	no rating	-	
Ambient / Operating Temperature (t_{amb})	-20 ~ +50	°C	
Storage Temperature	-30 ~ +80	°C	

F562A_G2

Item	Nom. CCT		Rat	ting		Remark
item	(K) N	Min	Тур.	Max	Unit	recinarie
	3000	4145	4605	5120		
Luminous Flux (Φ_v)	3500	4210	4680	5200	1m	
Lummous Flux (Ψ_v)	4000	4340	4820	5355		
	5000	4340	4820	5355	_	
	3000	124	138	153	_	
Luminous Efficacy	3500	126	140	155		
Luminous Efficacy	4000	130	144	160		$I_f = 1350 \text{ mA}$
	5000	130	144	160		$t_p = 50$ °C
	3000	2917	3033	3159	-	
ССТ	3500	3298	3445	3610		
CCI	4000	3768	3960	4174	— К	
	5000	4773	5012	5283	_	
Color Consistency (initial)		-	4	-	Mac Adam step	
Color Rendering Index (Ra)		80	83	-	-	
Operating Current (I _f)		-	1350	1620	mA	-
Operating Voltage (V _f)		23.56	24.8	26.04	Vdc	$I_f = 1350 \text{ mA}$
Power Consumption		31.8	33.5	35.2	W	$t_p = 50$ °C

Notes:

- 1) t_p : temperature at which performance is specified; measured at "tc point".
- 2) Samsung maintains a measurement tolerance of: Luminous flux: ±7%, CRI: ±3.0, Voltage: ±0.3V, Power Consumption: ±0.3W

Item	Nominal*	Life**	Max***	Unit
Temperature	50 (t _p)	$80(t_{\rm p, 50})$	90(t _c)	°C

Notes:

- * Temperature used to specify performance of the module (t_p) .
- ** Rated maximum performance temperature at which lifetime is specified $(t_{p,50})$.
- *** Rated maximum temperature, highest permissible temperature to avoid safety risk (t_c) .

All temperatures are measured at the designated "tc point" as indicated on the module.

3. Structure and Assembly

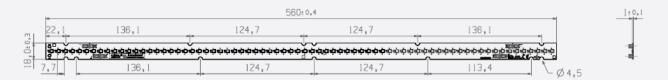
a) Appearance



b) Dimension

F562A_G2

Dimension	Specification	Tolerance	Unit
Module Length	560.0	±0.4	mm
Module Width	18.0	±0.3	mm
Module Height	5.2	±0.3	mm
PCB Thickness	1.0	±0.16	mm
Module Weight	48.0	±2.4	g



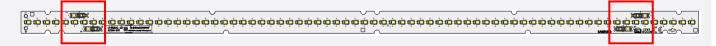


c) Assembly

Connectors on the board are provided for easy wiring with the LED driver and between modules

[Front connector]



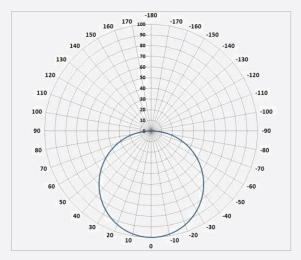


d) Structure

Item	Specification
LED LM561B+ Middle Power LED	
PCB	Material: copper, solder mask, epoxy
Connector	Reworkable poke-in connector type
Wire	0.2~0.75 mm² (24~18 AWG)

e) Light Distribution

Polar Intensity Diagram: Beam Angle $115 \pm 5^{\circ}$



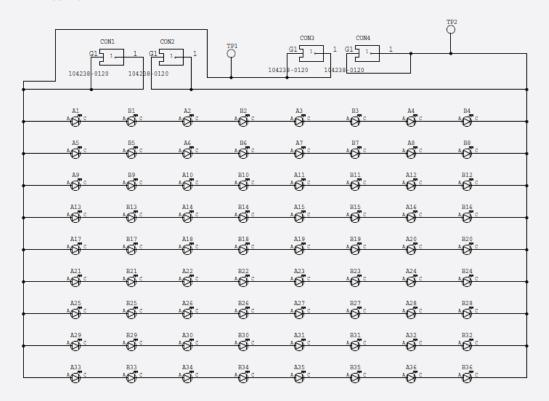
f) Thermal Management

Performance temperatures are measured on "tc point" as indicated on the module.



g) Schematic Circuit

F562A_G2 8S X 9P



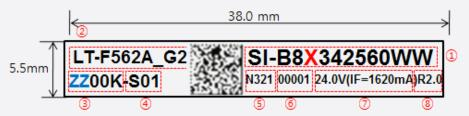
4. Certification and Declaration

Item	Compliant to	Remark
	СЕ	IEC / EN 62031, IEC / EN 62471
	ENEC	-
That & Constitution	VDE	-
Test & Certification -	UL	E344519
	cUL	E344519
	Photo biological Safety(LM561B+ LED)	IEC / EN 62471
Destauries	RoHS	Hazardous Substance & Material
Declaration -	REACH	Hazardous Substance & Material

5. Label Structure

a) Module Label

[Printing Label]



[Information of Barcode]

① Model code: SI-B8X342560WW

X: V (3000K), U (3500K), T (4000K), R (5000K)

2 Product name: LT-F562A_G2

③ Color temperature: ZZ00K

ZZ: 30, 35, 40, 50

4 LED maker: -S (Samsung)

Group No.: 01 (Binning group)

⑤ SMT date: N321 (2013-March-21)

A (2000), B (2001) · · · · · · K (2010), L (2011), M (2012), N (2013) · · · · · · (year)

1 (January), · · · · · 9(September), A (October), B (November), C (December) (month)

01, 02, 03, · · · · · 31th (date)

6 Serial No.: 00001~99999; Setting "00001" every working day

⑦ 24.0V: IF=1620mA

® Product Revision: R2.0

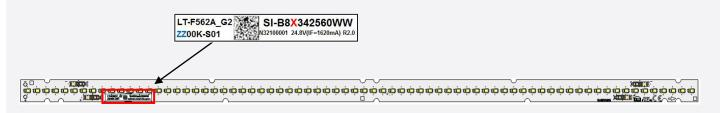
[QR CODE Information]

① Example: SI-B8X342560WW_ N321100001ZZ00K-S01

② 34 digits: Model code (14) + Space (1) + SMT date (4) + SMT line No. (1) + Serial No. (5)

+ Color temperature (5) + Dash (1) + LED maker (1) + GROUP No. (2)

Model CODE	SI-B8 X 342560WW	
QR CODE Information	SI-B8 X 342560WW_N321100001 ZZ 00K-S01	



b) Tray & MBB Label

- 100mm x 50mm

Ex)



① Model code: SI-B8X342560WW

② LOT: 20150101-D0001

Packing Date(8 digit) → 20150101

Production Site(1digit) → PyeongTaek SUHIL(E), TianJIn SUHIL(D),

Serial no(4 digit) → 0001~9999, A111~A999

③ QTY: Quantity of Packaged Bar (5 Digit)

W/W: Production Year(2 digit) + Production Week(2 digit)

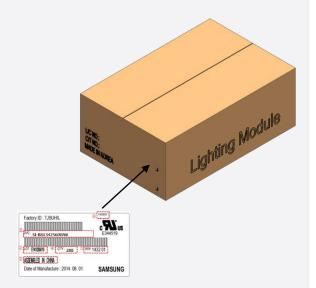
⑤ Issue date of Label: 12:year/01:month/30:day

c) Box Label

- 100mm x 50mm

The lot number is composed of the following characters:

- ① Product code
- ② Lot ID
- ③ Place of origin
- Quantity
- 5 Describe production week
- 6 Date of Issue



6. Packing Structure

ARTICLE	TRAY	BOX	PALLET	REMARKS
Quantity	40 ea	280 ea	5600 ea	

7. Precautions in Handling & Use

A. The LED Lighting Modules for white light are devices which are materialized by combining white LEDs.

The color of white light can differ a little unusually to diffuser plate(sign-board panel).

Also when the LEDs are illuminating, operating current should be decided after considering the ambient maximum temperature.

B. Handling

To prevent the LED Lighting Modules from making any defectives, please handle the LED Lighting Modules with care as follows.

- (1) Don't drop the unit and don't give the unit any shocks.
- (2) Don't bend the PCB and don't touch the LED Resin.
- (3) Don't storage the Module in a dusty place or room.
- (4) Don't take the product apart.
- (5) Don't touch the LED and also PCB and other circuit parts of Module with your naked fingers or sharpness things.
- (6) Take care so that do not pull wire with hand in case of carries or moves LED Lighting Modules.

C. Cleaning

The LED Lighting Modules should not be used in any type of fluid such as water, oil, organic solvent, etc.

It is recommended that IPA (Isopropyl Alcohol) be used as a solvent for cleaning the LED Lighting Modules.

When using other solvents, it should be confirmed beforehand whether the solvents will dissolve the package and the resin or not. Freon solvents should not be used to clean the LEDs because of

worldwide regulations. Do not clean the LED Lighting Modules by the ultrasonic.

Before cleaning, a pre-test should be done to confirm whether any damage to the LED Lighting Modules will occur.

D. Static Electricity

Static electricity or surge voltage damages the LED Lighting Modules. Please keep the working process anti-static electricity condition to prevent the Lighting from destroying, as following.

- (1) Anyone who handles the unit should be well grounded.(earth ring or anti-static glove)
- (2) Anyone who handles the unit should wear anti-electrostatic working clothes.
- (3) All kinds of device and instruments, such as working table, measuring instruments and assembly jigs in your production lines should be well grounded.

E. Storage

The LED Lighting Modules must be stored to insert a package of a moisture absorbent material(silica gel) in a box.

F. Others

If over voltage which exceeds the absolute maximum rating is applied to LED Lighting Modules.

It will cause damage Circuits(that LED is included) and result in destruction.

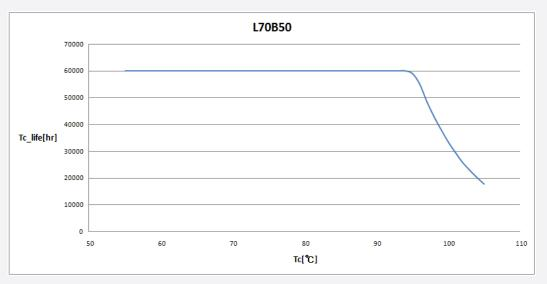
Do not directly look into lighted LED with naked eyes.

Please use this product within 5 months, which is kept in its original packaging unopened when stocked



APPENDIX 1. Tc vs Lifetime

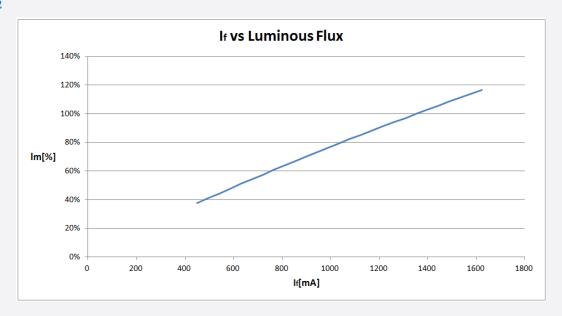
F562A_G2



@150mA/LED

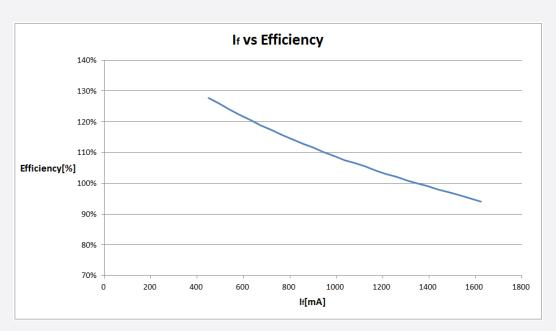
APPENDIX 2. If vs Luminous Flux

F562A_G2



APPENDIX 3. If vs Efficiency

F562A_G2



Legal and additional information.

About Samsung Electronics Co., Ltd.

Samsung Electronics Co., Ltd. is a global leader in technology, opening new possibilities for people everywhere. Through relentless innovation and discovery, we are transforming the worlds of TVs, smartphones, tablets, PCs, cameras, home appliances, printers, LTE systems, medical devices, semiconductors and LED solutions. We employ 286,000 people across 80 countries with annual sales of US\$216.7 billion. To discover more, please visit www.samsungled.com.

Copyright © 2016 Samsung Electronics Co., Ltd. All rights reserved.

Samsung is a registered trademark of Samsung Electronics Co., Ltd.

Specifications and designs are subject to change without notice. Non-metric weights and measurements are approximate. All data were deemed correct at time of creation. Samsung is not liable for errors or omissions. All brand, product, service names and logos are trademarks and/or registered trademarks of their respective owners and are hereby recognized and acknowledged.

Samsung Electronics Co., Ltd. 95, Samsung 2-ro Giheung-gu Yongin-si, Gyeonggi-do, 446-711 KOREA

www.samsungled.com

