

Chipsmall Limited consists of a professional team with an average of over 10 year of expertise in the distribution of electronic components. Based in Hongkong, we have already established firm and mutual-benefit business relationships with customers from, Europe, America and south Asia, supplying obsolete and hard-to-find components to meet their specific needs.

With the principle of "Quality Parts, Customers Priority, Honest Operation, and Considerate Service", our business mainly focus on the distribution of electronic components. Line cards we deal with include Microchip, ALPS, ROHM, Xilinx, Pulse, ON, Everlight and Freescale. Main products comprise IC, Modules, Potentiometer, IC Socket, Relay, Connector. Our parts cover such applications as commercial, industrial, and automotives areas.

We are looking forward to setting up business relationship with you and hope to provide you with the best service and solution. Let us make a better world for our industry!



## Contact us

Tel: +86-755-8981 8866 Fax: +86-755-8427 6832

Email & Skype: info@chipsmall.com Web: www.chipsmall.com

Address: A1208, Overseas Decoration Building, #122 Zhenhua RD., Futian, Shenzhen, China









# Si463x-A10 Data Short

### Single-Chip, AM/FM/HD/DAB/DAB+ Radio Receiver Family

The Si463x single-chip digital receiver is a family of 100% CMOS digital radio broadcast receiver ICs from Silicon Labs. The Si463x family offers a complete and cost-effective digital radio solution integrating the RF tuner, baseband, and audio processing on a single die. The high level of integration provides significant customer benefits compared to traditional digital radio solutions, including a reduction in system implementation complexity, validation and testing, and improved reliability and manufacturability. The Si463x is compatible with the iBiquity Digital and NRSC-5 standards for In-Band-On-Channel (IBOC) digital radio broadcasting, integrating digital channel demodulation and decoding functions, along with audio decoding and IBOC analog-digital blend. The Si463x supports IBOC multicasting, as well as the full range of HD Radio data services, such as PSD, Artist Experience, iTunes® Tagging, Bookmark and real-time Traffic, with the appropriate external decoders.

The Si463x also offers VHF Band III (168-240 MHz) reception capability and is fully compliant with ETSI EN 300 401 and ETSI TS 102 563. The Si463x delivers DAB and DAB+ via an integrated source decoder that supports both MPEG Audio Layer 2 (DAB) and HE-AAC V2 (DAB+). The Si463x supports data services such as Dynamic Labels, Intellitext, Electronic Program Guide (EPG), Slideshow, and Journaline® with the appropriate external decoders.

#### For more information, visit the Si463x Digital Radio Receivers web page.

#### **Features**

- Worldwide FM band support (76-108 MHz)
- Worldwide AM band support (520-1710 kHz)
- LW band support (144-288 kHz)
- SW band support (2.3-30 MHz)
- · Advanced RDS/RBDS decoder
- FM HD Radio<sup>™</sup> support with on-chip IBOC blend
- DAB, DAB+ Band III support (168-240 MHz)
- Integrated OFDM channel demodulator
- · Integrated de-interleaving SRAM
- I<sup>2</sup>S digital audio out with ASRC
- · Integrated 97 dB stereo audio DAC
- Concurrent I<sup>2</sup>S /L-R stereo audio out
- · Full range of signal quality metrics
- Fully-integrated VCO /PLL /synthesizer
- · SPI and I2C host control interfaces
- QFN 48-pin, 7x7x0.85 mm

#### **Applications**

· Aftermarket car audio systems

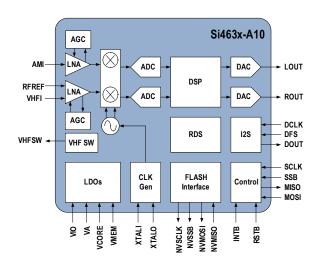


Table 1.1. Selected Electrical Specifications

Parameter	Symbol	Test Conditions	Min	Тур	Max	Units
Ambient Temperature	T <sub>A</sub>		-40	25	85	°C
Analog Supply Voltage	V <sub>A</sub>		1.71	1.8	2.0	V
Interface Supply Voltage	V <sub>IO</sub>		1.62	1.8	3.6	V
Core Digital Sup- ply Voltage	V <sub>CORE</sub>		1.62	1.8	2.0	V
Memory Supply Voltage	V <sub>MEM</sub>		1.62	1.8	2.0	V
Analog FM						
Input Frequency	F <sub>rf</sub>		76	_	108	MHz
Seek/Tune Time			_	_	60	ms/ch
FM HD			1			
Input Frequency	F <sub>rf</sub>		87.5	_	108	MHz
Seek/Tune Time			_	_	160	ms/ch
Analog AM						
Input Frequency	F <sub>rf</sub>		520	_	1710	kHz
AM HD						
Input Frequency	F <sub>rf</sub>		520	_	1710	kHz
DAB/DAB+		1	1			
Input Frequency	F <sub>rf</sub>		168	_	240	MHz
Ensemble Acquisition Time		For a valid chan- nel, after power- up RF level = -47 dBm	_	710	_	ms

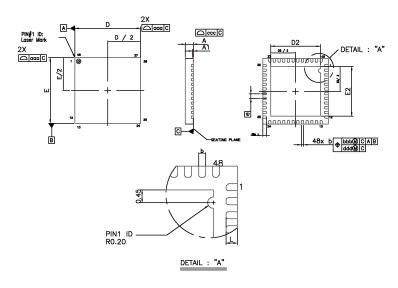
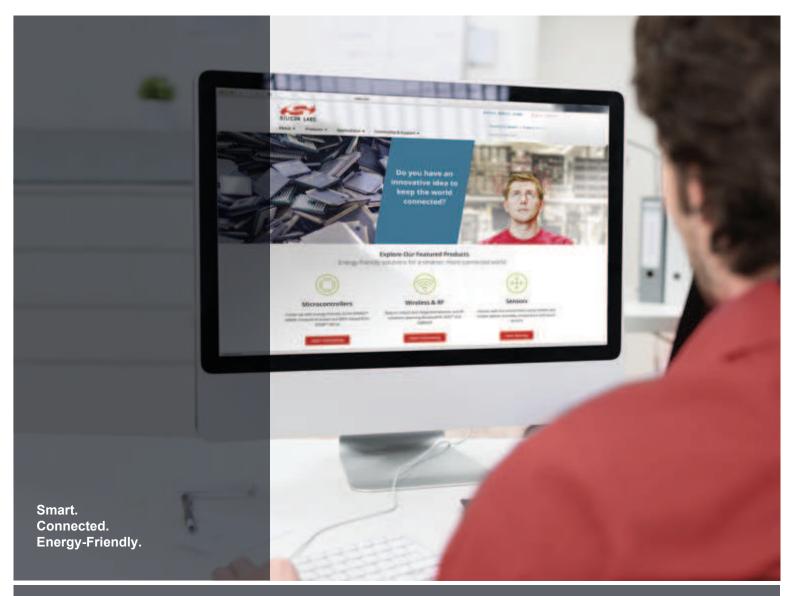


Figure 1.1. Si463x-A10-GM

Dimension	Min	Nom	Max		
A	0.80	0.85	0.90		
A1	0.00	0.02	0.05		
b	0.18	0.25	0.30		
D	7.00 BSC				
D2	5.20	5.30	5.40		
е	0.50 BSC				
E	7.00 BSC				
E2	5.20	5.30	5.40		
L	0.30	0.40	0.50		
aaa	0.15				
bbb	0.10				
ccc	0.10				
ddd	ddd 0.05				

#### Note:

- 1. All dimensions are shown in millimeters (mm) unless otherwise noted.
- 2. Dimensioning and tolerancing per ASME Y14.5M-1994.
- 3. This drawing conforms to JEDEC Outline MO-220, Variation VKKD-4.
- 4. Recommended card reflow profile is per the JEDEC/IPC J-STD-020 specification for Small Body Components.









**Quality** <u>www.silabs.com/quality</u>



Support and Community community.silabs.com

#### Disclaimer

Silicon Laboratories intends to provide customers with the latest, accurate, and in-depth documentation of all peripherals and modules available for system and software implementers using or intending to use the Silicon Laboratories products. Characterization data, available modules and peripherals, memory sizes and memory addresses refer to each specific device, and "Typical" parameters provided can and do vary in different applications. Application examples described herein are for illustrative purposes only. Silicon Laboratories reserves the right to make changes without further notice and limitation to product information, specifications, and descriptions herein, and does not give warranties as to the accuracy or completeness of the included information. Silicon Laboratories shall have no liability for the consequences of use of the information supplied herein. This document does not imply or express copyright licenses granted hereunder to design or fabricate any integrated circuits. The products are not designed or authorized to be used within any Life Support System without the specific written consent of Silicon Laboratories. A "Life Support System" is any product or system intended to support or sustain life and/or health, which, if it fails, can be reasonably expected to result in significant personal injury or death. Silicon Laboratories products are not designed or authorized for military applications. Silicon Laboratories products shall under no circumstances be used in weapons of mass destruction including (but not limited to) nuclear, biological or chemical weapons, or missiles capable of delivering such weapons.

#### **Trademark Information**

Silicon Laboratories Inc.®, Silicon Laboratories®, Silicon Labss®, Silicon Laboratorion Silicon Silicon Labss®, Silicon Laboratorion Silicon Labor



Silicon Laboratories Inc. 400 West Cesar Chavez Austin, TX 78701