

Chipsmall Limited consists of a professional team with an average of over 10 year of expertise in the distribution of electronic components. Based in Hongkong, we have already established firm and mutual-benefit business relationships with customers from, Europe, America and south Asia, supplying obsolete and hard-to-find components to meet their specific needs.

With the principle of "Quality Parts, Customers Priority, Honest Operation, and Considerate Service", our business mainly focus on the distribution of electronic components. Line cards we deal with include Microchip, ALPS, ROHM, Xilinx, Pulse, ON, Everlight and Freescale. Main products comprise IC, Modules, Potentiometer, IC Socket, Relay, Connector. Our parts cover such applications as commercial, industrial, and automotives areas.

We are looking forward to setting up business relationship with you and hope to provide you with the best service and solution. Let us make a better world for our industry!



## Contact us

Tel: +86-755-8981 8866 Fax: +86-755-8427 6832

Email & Skype: info@chipsmall.com Web: www.chipsmall.com

Address: A1208, Overseas Decoration Building, #122 Zhenhua RD., Futian, Shenzhen, China






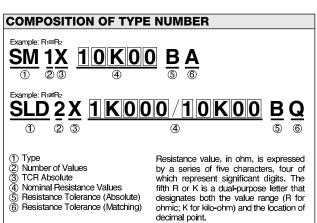


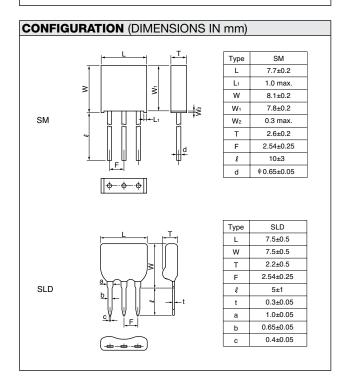


## **Ultra Precision Resistor 1-2-3 Network**



DSCC Specification 8	87026
----------------------	-------



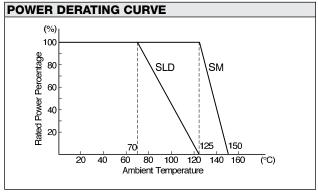


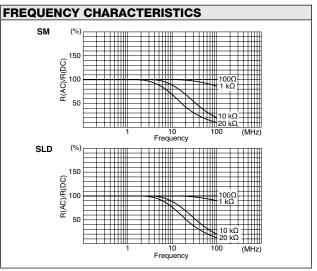
TCR, RESISTANCE RANGE, TOLERANCE, RATED POWER							
Туре	TCR (ppm/°C) -55°C to +125°C		Resistance Range/	Resis Tolerar	Rated Power/		
	Absolute*	Tracking	Element (Ω)**	Absolute*	Matching*	Package (W)	
SM	0±5 (X) 0±2.5 (Y)	See Table 1	50 to 30k	±0.02 (Q) ±0.05 (A) ±0.1 (B)	±0.01 (T) ±0.02 (Q) ±0.05 (A) ±0.1 (B)	0.3 at 125°C	
	0±5 (X) 0±2.5 (Y)	See Table 1	50 to 100	±0.1 (B) ±0.5 (D)	±0.05 (A) ±0.1 (B)	0.25	
SLD			100 to 30k	±0.05 (A) ±0.1 (B)	±0.02 (Q) ±0.05 (A) ±0.1 (B)	at 70°C	

- Symbols parenthesized are for type number composition.
- \* -25°C to +125°C for SLD type.
- \*\*\* Please contact us for the availability.

## TABLE 1. TCR TRACKING IS SUBJECT TO RESISTANCE RATIO

Resistance Ratio	TCR Tracking (ppm/°C)			
Resistance Ratio = 1	±0.5			
1 <resistance ratio="" td="" ≤10<=""><td>±1</td></resistance>	±1			
10 <resistance ratio="" td="" ≤100<=""><td>±2</td></resistance>	±2			
100 <resistance ratio<="" td=""><td>±3</td></resistance>	±3			







PERFORMANCE-SM						
Parameters	Test Condition	ALPHA Specification		ALPHA Typical Test Data		
			ΔRatio	ΔR	ΔRatio	
Maximum Rated Operating Temperature		125°C				
Working Temperature Range		−65°C to +150°C				
Thermal Shock Overload	-65°C/30 min.↔ +150°C/30 min., 5 cycles  Rated Voltage x 2.5, 5 sec.	±0.02% ±0.02%	±0.01% ±0.01%	±0.005% ±0.0025%	±0.0025% ±0.001%	
Solderability	245°C, 5 sec.	over 95% coverage		over 95% coverage		
Resistance to Solvents	Isopropyl Alcohol + Mineral Spirits     Water + Butyl Cellosolve + Monoethanolamine	no damage		no damage		
Low Temperature Storage and Operation Terminal Strength	-65°C, No Load, 24 hrs.→Rated Voltage, 45 min. 0.908 kg (2 pounds), 10 sec.	±0.05% ±0.02%	±0.02% ±0.01%	±0.0025% ±0.0025%	±0.001% ±0.001%	
Dielectric Withstanding Voltage	Atmo. Pres.: AC 300V, 1 min. Baro. Pres. 8 mHg; AC 200V, 1min.		±0.01%	±0.0025%	±0.001%	
Insulation Resistance	DC 500V, 2 min.	over 10,000 MΩ		over 10,000 MΩ		
Resistance to Soldering Heat Moisture Resistance	350°C, 3 sec.  +65°C to -10°C, 90% RH to 98% RH, Rated Voltage, 10 cycles (240 hrs.)	±0.02% ±0.05%	±0.01% ±0.02%	±0.0025% ±0.02%	±0.001% ±0.01%	
Shock Vibration, High Frequency	100G, 6 ms, Sawtooth Wave, X, Y, Z, each 10 shocks 20G, 10 Hz to 2,000 Hz to 10 Hz, 20 min., X, Y, Z, each 2.5 hrs.	±0.01% ±0.02%	±0.005% ±0.01%	±0.0025% ±0.0025%	±0.001% ±0.001%	
Life	125°C, Rated Power, 1.5 hr. – ON, 0.5 hr. – OFF, 2,000 hrs.	±0.05%	±0.02%	±0.015%	±0.005%	
Storage Life	15°C to 35°C, 15% RH to 75% RH, No Load, 10,000 hrs.	±0.005%	±0.0025%	±0.0025%	±0.0015%	
High Temperature Exposure	150°C, No Load, 2,000 hrs.	±0.05%	±0.02%	±0.015%	±0.005%	
Current Noise Voltage Coefficient Thermal EMF		-32 dB 0.0005%/V 1.0 μV/°C		-42 dB 0.00003%/V 1.0 μV/°C		

PERFORMANCE-SLD						
Parameters	Test Condition	ALPHA Specification		ALPHA Typical Test Data		
			ΔRatio	ΔR	ΔRatio	
Maximum Rated Operating Temperature		70°C				
Working Temperature Range		−25°C to +125°C				
Thermal Cycling Overload	–25°C/30 min., Room Temperature/5 min., 125°C/30 min., 5 cycles Rated Voltage x 2.5, 5 sec.	±0.05% ±0.05%	±0.01% ±0.01%	±0.01% ±0.0025%	±0.005% ±0.001%	
Solderability Resistance to Solvents	235°C, 2 sec. Isopropyl Alcohol	over 75% coverage no damage		over 75% coverage no damage		
Low Temperature Operation Terminal Strength	-25°C, No Load, 2 hrs. 0.908 kg (2 pounds), 10 sec.	±0.05% ±0.05%	±0.01% ±0.01%	±0.0025% ±0.0025%	±0.001% ±0.001%	
Dielectric Withstanding Voltage	Atmo. Pres.: AC 300V, 1 min.	±0.03%	±0.01%	±0.0025%	±0.001%	
Insulation Resistance	DC 100V, 1 min.	over 10,000 MΩ		over 10,000 MΩ		
Resistance to Soldering Heat Moisture Resistance	350°C, 3 sec. +65°C to -10°C, 90% RH to 98% RH, Rated Voltage, 10 cycles (240 hrs.)	±0.03% ±0.1%	±0.01% ±0.05%	±0.0025% ±0.03%	±0.001% ±0.01%	
Shock Vibration	50G, 11 ms, Half-Sine Wave, X, Y, Z, each 3 shocks 20G, 10 Hz to 55 Hz to 10 Hz, 1 min., X, Y, Z, each 2 hrs.	±0.03% ±0.03%	±0.01% ±0.01%	±0.005% ±0.005%	±0.001% ±0.001%	
Life (Rated Load)	70°C, Rated Power, 1.5 hr. – ON, 0.5 hr. – OFF, 1,000 hrs.	±0.1%	±0.05%	±0.01%	±0.005%	
Life (Moisture Load)	40°C 90% RH to 95% RH, Rated Power 1.5 hrs – ON, 0.5 hr. – OFF, 1,000 hrs.	±0.05%	±0.01%	±0.01%	±0.005%	
Storage Life	15°C to 35°C, 15% RH to 75% RH, No Load, 10,000 hrs	±0.02%	±0.01%	±0.005%	±0.0025%	
High Temperature Exposure	125°C, No Load, 1,000 hrs.	±0.05%	±0.01%	±0.01%	±0.005%	

## **EXAMPLE OF APPLICATION**

An application of type SM/SLD (input/feedback resistors for amplifiers) Because the input and the feedback resistors are incorporated into one single element, amplification is not affected by temperature range.



