

Chipsmall Limited consists of a professional team with an average of over 10 year of expertise in the distribution of electronic components. Based in Hongkong, we have already established firm and mutual-benefit business relationships with customers from, Europe, America and south Asia, supplying obsolete and hard-to-find components to meet their specific needs.

With the principle of "Quality Parts, Customers Priority, Honest Operation, and Considerate Service", our business mainly focus on the distribution of electronic components. Line cards we deal with include Microchip, ALPS, ROHM, Xilinx, Pulse, ON, Everlight and Freescale. Main products comprise IC, Modules, Potentiometer, IC Socket, Relay, Connector. Our parts cover such applications as commercial, industrial, and automotives areas.

We are looking forward to setting up business relationship with you and hope to provide you with the best service and solution. Let us make a better world for our industry!



# Contact us

Tel: +86-755-8981 8866 Fax: +86-755-8427 6832

Email & Skype: info@chipsmall.com Web: www.chipsmall.com

Address: A1208, Overseas Decoration Building, #122 Zhenhua RD., Futian, Shenzhen, China







# swissbit<sup>®</sup>

# **EMBEDDED MEMORY AND STORAGE SOLUTIONS**

AUTOMOTIVE COMMUNICATIONS INDUSTRIAL NETWORKING SECURITY



#### WHY CHOOSE SWISSBIT

Swissbit, the largest independent embedded memory and storage solutions manufacturer in Europe, was created through a management buyout from Siemens Semiconductor in 2001. With over 20 years of experience in the memory and storage industry, Swissbit has become a world class leader in technology supplying high quality, high reliability memory and storage solutions with all established DRAM and Flash interfaces.

Overview of services Swissbit is offering its customers:

#### **PRODUCTS**

- Complete line of DRAM modules and NAND Flash Solid State Drives with industry standard interfaces and form factors
- Both leading edge technology and legacy product offerings
- Extended and industrial temperature grade products
- Chip-On-Board (COB) and Systemin-Package technology
- Small form factor removable NAND Flash cards
- Memory in-Package solutions
- Mobile Security Solutions, like Secure microSD, SD and more
- Security firmware, drivers and SDK

# SALES SERVICE AND **ENGINEERING SUPPORT**

- Fast, effective, and competent sales staff on hand to serve your needs
- Our expert technical staff is available for quick response
- Joint product qualification service
- In-house manufacturing in Germany
- Design-in support

#### **CUSTOMIZATION**

- Custom memory and storage solutions
- Security features
- Individual marking
- Conformal coating

#### **OEM SERVICES**

- Controlled bill of materials (BOM)
- Serialization and lot code tracking
- Support of long life cycles
- Stringent PCN and ECN process

#### **TEST FOR RELIABILITY**

- Final extended and industrial temperature testing with KTI and Tanisys Technology equipment
- World class Swissbit application testing
- System Level Test During Burn-In (TDBI)
- Environmental testing according to industrial and automotive standards

#### **COMPLIANCE WITH**

- JEDEC, SDA, CFA, USB-IF, SATA-IO
- RoHS, REACH, and WEEE
- UL
- FCC, CE

# **QUALITY STANDARDS**

- ISO 9001:2008
- TS 16949
- ISO 14001

#### **ASSOCIATIONS**

- JEDEC
- CompactFlash Association (CFA)
- SATA-10
- USB Implementer Forum
- Secure Digital Association (SDA)
- Memory Implementers Forum
- Small Form Factor Special Interest Group SFF-SIG

























# INTRODUCTION

Swissbit Target Applications	4
Swissbit Product Features	6
Swissbit's Unique 360°	
Customer Service	8

#### STORAGE SOLUTIONS

Flash Storage Solutions 9
2.5" PATA & SATA SSDs 10
SATA SSD Modules 12
SATA SSD Modules SLC13
SATA SSD Modules MLC15
Flash Life Time Prediction14
CFast™ cards
CompactFlash™ cards 18
MicroSD memory cards 20
SD memory cards 22
USB Flash Drives / Modules 24

# SECURITY SOLUTIONS

Security Products	26
Security microSD card	28

#### **MEMORY SOLUTIONS**

Unbuffered DIMMs	33
SODIMMs	33
XRDIMMs	33
Mini/Micro DIMMs	33
Module Options	31
Mini RDIMMs	35
SORDIMMs	35
Registered DIMMs	35

# TECHNOLOGY

System-in-Package	(SiP)		36
-------------------	-------	--	----

### PART NUMBER DECODERS

Storage and Security	
Part Numbers	38
Memory Solutions	
Part Numbers	39
Global Presence	40



#### INDUSTRY

#### Typical applications:

#### Industrial Automation

- Process-/motion control
- Industrial PC/embedded
- industrial measurement
- Building technology
- Identification / access systems
- Surveillance

#### Energy

- Energy distribution
- Energy consumption
- · Smart grid

#### Infotainment

- POS terminals
- Information terminals
- Ticket-/vending terminals
- Digital signage and advertising
- Casino gaming
- · VLTs & lottery terminals

#### Healthcare

- Diagnostics
- Point of care testing
- Mobil systems
- Imaging

#### Transportation

- Train Control and Monitoring Systems (TCMS)
- · Multifunctional terminals
- Data recorders

### Aerospace and defense

- In-flight Entertainment & Communication (IFE&C)
- Communications, Command, Control and Intelligence (C4ISR)
- Combat management systems
- · Battlefield sensor systems









Memory and non-volatile storage solutions for embedded applications must provide reliable operation even in the most extreme conditions (e.g., temperature, shock, and vibration). As such, both the qualification cycle and the support life cycle needed for these products far exceed those of devices designed for typical consumer applications.

Swissbit's embedded memory and storage solutions are the perfect fit for such demanding applications. They offer the highest reliability and quality with long availability and controlled BOM. To guarantee such high quality standards, each product undergoes thorough functional testing before being released for shipment.

#### AUTOMOTIVE

### Typical applications:

- Entertainment systems
- Navigation systems
- Head unit/dashboard
- Black box/crash recorder

The increasing varieties of infotainment and dashboard applications in our cars today require significantly higher storage capacities than before. All components used in automotive applications need to operate within a wide temperature range and withstand sudden power loss as well as shock and vibration. Additionally, very low failure rates are essential, because replacements of malfunctioning parts can incur high costs.

Swissbit is the only independent embedded memory and storage manufacturer with TS16949. Our new S-45 SD and microSD memory card lineup caters to the demands of an automotive application, offering the highest reliability and quality at competitive prices.









# Typical applications:

- ATCA Blade
- Cable modem
- Content and video delivery
- Digital Subscriber Line access multiplexer
- · Enterprise Media Gateway
- · Switches and routers

- Optical network
- · Radar/Sonar
- · Radio network controller
- Security
- · Tetra Base Station
- · Wireless Base Station



Telecommunication infrastructure is implemented globally in every possible climate zone; therefore the equipment has to operate under most severe weather conditions such as heat, cold, humidity, or dust. This results in a long, expensive qualification and testing process and the need for products that guarantee long-term availability to minimize the number of requalifications. Our cards provide features that are particularly suitable for NetCom applications, where high reliability, longer duty cycles, and on-field firmware upgrade are key requirements.

Swissbit's product portfolio is very much focused on products and form factors that will dominate the NetCom sector in the near future, such as small form factors like our newest SATA III devices including M.2, mSATA, and slimSATA. Among our solutions, we have customized products able to guarantee a high level of random performance meeting or exceeding most NetCom application requirements.

Swissbit's embedded memory and storage solutions are tested specifically for rough environmental conditions and guarantee industry leading reliability standards. Long-term relationships with our suppliers allow us to guarantee a fixed BOM along with the highest possible longevity.

# SECURITY

Governments, enterprises, banks, and industry demand high-end security. Swissbit's secure storage solutions offer smart modularization of algorithms and secure storage of encryption keys in one runtime environment. Thus solution providers can concentrate fully on system design while the computation of cryptographic operations is delegated to the trusted execution environment, e.g., a smart card chip in the Flash memory device. The Swissbit Security Interface supports all relevant mobile, portable, embedded, and PC platforms.



#### SWISSBIT PRODUCT FEATURES



#### WIDE TEMPERATURE SUPPORT

Swissbit's embedded memory and storage solutions are designed and approved for reliable operation over a wide temperature range. The products are verified at temperature corners and pre-stressed with a burn-in operating functional test (Test During Burn In-TDBI).



#### ESD AND EMI SAFE

The product designs are in line with the latest regulations for electrostatic discharge and electromagnetic interference. Swissbit strives to exceed these limits with our own in-house technology and production capabilities, for example with System-in-Package (SiP) competence.



### SHOCK AND VIBRATION

Robustness is one of our key specification targets. The design, assembly, and use of selected materials guarantee an extremely solid design, which has been validated by extensive testing.



#### LIFE TIME MONITORING (LTM)

The Swissbit Life Time Monitoring feature enables users to access the memory device's detailed Life Time Status and allows imminent failure prediction thereby avoiding unexpected data loss. This feature uses an extended S.M.A.R.T. (Self-Monitoring, Analysis and Reporting Technology) interface or vendor specific commands to retrieve Flash product information.



# **ZONE PROTECTION**

The device allows the configuration of multiple zones with either no protection, write protection, or access protected settings. Each zone is secured with a separate password. A Windows tool and a programming library are available.



#### SECURE ERASE (SANITIZE/PURGE)/ FAST ERASE

This feature uses an uninterruptable sequence of data erase commands. Even a power-off can't stop the process, which will continue upon restoration of power. The optional enhanced feature allows the customer to sanitize the data according to different standards like DoD, NSA, IREC, etc. The purge algorithm can be started by a software command or through a hardware pin.



#### CONFORMAL COATING

Swissbit offers a special protective coating on selected products. This coating is a thin polyurethane film, which protects against aggressive environmental conditions such as dust, moisture, or corrosive gas.



### TEMPERATURE SENSOR

The sensor allows the host hardware or software to monitor memory device temperature to improve data reliability in the target application environment.



#### **HEAT SPREADER**

Heat spreader for DRAM modules allow temperature hot spots to be dissipated over a larger surface area and improve the module's reliability.



# POWER FAIL PROTECTION AND RECOVERY

Intelligent power fail protection and recovery protects data from unexpected power loss. During an unintentional shutdown, firmware routines and an intelligent hardware architecture ensure that no corruption of user or system data will occur.



# WEAR LEVELING

Sophisticated wear leveling and bad block management ensure that Flash cells are sparingly and equally used to prolong the device's life.



#### **READ-ONLY OPTIMIZED**

In many industrial applications, content is written to the NAND Flash once and is only read afterwards. For such cases, the firmware can be optimized to guarantee the highest possible data retention and less read disturb.



#### TRIM SUPPORT

The TRIM command allows the operating system to inform the SSD about which blocks of data are no longer considered in use and can be wiped internally, which increases system performance during subsequent write accesses. With TRIM support, data scrap, which would otherwise slow down future write operations to the involved blocks, can be deleted in advance.



#### LOW POWER CONSUMPTION

Electronic devices with lower power consumption increase the value of the product, because they decrease energy cost, prolong battery life, and reduce heat generation in the device and hence require less cooling.



#### DATA CARE MANAGEMENT

Various effects like data retention, read disturb limits, or temperature can impact data reliability. The latest generation of Swissbit products uses special methods to maintain and refresh the data for greater data integrity.



#### LONGEVITY

The longevity product lines use special components with a long-term supply commitment of up to ten years. These products offer the lowest TCO in demanding applications with high requalification cost.

**SECURITY FEATURES** 



#### TRUE HARDWARE RNG

True random numbers are generated inside the secure element. True randomness is the key prerequisite for secure systems to prevent brute force attacks.



#### SECURE VOICE

Secure Voice calls are a requirement for confidential communication. Swissbit Security products are optimal for fast, encrypted, user friendly secure voice solutions.



# DIGITAL SIGNATURE AND

**VERFICATION** 

Digital signatures are very popular and inevitable to protect against data or code manipulation.



# ELLIPTIC CURVE CRYPTOGRAPHY

SUPPORT
Elliptic curves are faster and more efficient than



HARDWARE BASED DATA ENCRYPTION

Hardware based security is key when it comes to replaceability, simple workflows, and trusted runtime environments.



# SECURE CD-ROM

RSA cryptography.

The Flash memory can be partially or totally switched to read-only. This function ensures that e.g., important data can be modified only after PIN authentication.



MOBILE BANKING AND EPURSE

Swissbit Security products for mobile banking and payment offer strong authentication and offline security.



### DATA PROTECTION AND ENCRYPTION

Various data protection modes ensure privacy of stored data. The card offers a data safe function with strong AES encryption and PIN access protection.



DEVICE PROTECTION BY DUAL FACTOR AUTHENTICATION

The user needs to have the card and know the PIN.



#### SECURE LOGGING

In large, hidden storage, any system event log, tax data, consumption data, or audit trails can be stored securely in write-once mode, queue mode, or random access mode.



#### PRE-SALES

YOUR FUTURE WITH OUR SOLUTION

Swissbit's experienced BDM and FAE teams in Europe, North America, and Asia support you in the selection and qualification of the most suitable memory and storage solution for your applications.

#### Our services include

- TCO support,
- consulting (design / concept / technology),
- · qualification cycle support & joint qualification,
- evaluation units,

- hardware customization,
- firmware customization,
- · midware customization for security products, and
- consulting for your future product generations.



#### AFTERSALES

LOCAL SUPPORT — GLOBALLY

Our engagement stretches far beyond the delivery of our products. Through sophisticated lifecycle management, we can ensure maximum longevity and smooth transitions in the event of product changes. And while we are proud of our best-in-class quality, we are still prepared to provide fast and solution-oriented RMA support at any time, including 4D and 8D reports whenever required.

#### Our services include

- · local high level engineering support,
- · longevity of product lines up to ten years,
- field support (including firmware upgrades),
- full product and service life support, and
- PCN process.

### SALES

LOCAL SUPPORT - GLOBALLY

We understand the importance of providing local support in your language and time zone. For that reason, Swissbit has established sales offices in all major regions plus a strong network of partners that reaches even farther. Our experienced sales teams manage forecasting and order fulfillment, if desired also through third-party logistics or distribution networks.

# Our services include

- Global Account and Key Account Management,
- highly sophisticated channel partners who can support sampling within 24 hours,
- · fast, reliable response time,
- highly reliable inventory management using an integrated CRM/ERP/BI system for smart data analysis and forecasting.

OEM's of various industries require a variety of memory and storage solutions. In contrast to typical consumer devices, Swissbit's embedded memory and storage solutions are designed for highest reliability under extreme environmental conditions. They come with a large feature set tailored to the demands of the industrial, automotive, and NetCom markets and with our commitment to long-term availability. Swissbit's embedded memory and storage solutions portfolio covers all relevant interfaces and form factors including SD and microSD memory cards, CompactFlash™ and CFast™ cards, 2.5" PATA and SATA SSDs, SLIM SATA and mSATA SSDs, M.2, USB Flash Drives (UFD) and modules. Our sophisticated Flash handling algorithms optimize performance and life of the Single Level Cell (SLC) and Multi Level Cell (MLC) NAND Flash used in our products.

Product development according to stringent design rules and extensive product qualification procedures ensures the electrical and mechanical robustness of Swissbit's embedded storage solutions. All products are offered in commercial (o°C to +70°C) and industrial (-40°C to +85°C) temperature ranges. Available Flash handling features include diagnostic information, built-in error correction. bad block management, static and dynamic wear leveling and power fail protection. Our service team can offer product life time calculations for special use cases with specific workloads. The diagnostic features we provide enable our customers to access device state information and schedule replacements before the system stops working.

	SLC	EM-MLC	MLC	TLC
Chip Capacity	++	+++	+++	++++
Cost per Bit	++++	+++	++	+
Reliability & Endurance	++++	+++	++	+
Industrial Temperature	++++	+++	+++	+
Write Performance	++++	++	+++	+
ECC Requirement	+	++	++	++++
Data Retention	++++	++	+++	+
Longevity	++++	+++	++	+

NAND FLASH TECHNOLOGY COMPARISON

++++ highest; +++ high; ++ medium; + low



Swissbit offers various 2.5" SSDs with PATA and SATA interfaces. Swissbit's X-500 and X-55 SATA II SSDs are designed as a rugged and extremely reliable storage solution for stable operation in harsh environmental conditions such as wide temperature range, shock, vibration, or humidity. They use the most reliable SLC (X-500) or EM-MLC (X-55) NAND Flash available on the market today and comprise a large number of features. These features include various options for Secure Erase, Purge, and Sanitize methods as well as detailed, S.M.A.R.T. based Life Time Monitoring tools that allow the user to have full control of mission critical data at any given time. The BCH-ECC (error correction code) in combination with an intelligent power fail protection mechanism guarantees the highest possible data reliability. Special features such as ATA-8, NCQ, and TRIM commands enable higher sequential and random performance while providing the high level of reliability required in industrial applications.

X-500 SSDs are the ideal solution for applications requiring the highest level of endurance or maximum longevity. The X-55 series were designed for industrial applications with a balanced read/write workload and offer more than ten times the endurance of SSDs using standard MLC.

The P-120 (PATA) and X-200 (SATA II) complement Swissbit's 2.5" SSD product portfolio and are an ideal fit for low-to medium-density applications. They are designed for longterm industrial use and support key requirements such as long data retention, no compromise power fail safety, and long product life cycles.

Cross section

LOCKING/LATCHING SATA CONNECTOR

Swissbit's X-500 and X-55 SSDs are designed with a latching SATA connector. Multiple notches support the latching cables for highest vibration and shock



★ Industry Leading; • default implemented; • on request; • not available

# swissbit<sup>®</sup>









	2.5" SATA	2.5" SATA	2.5" SATA	2.5" PATA		
	SSD	SSD	SSD	SSD		
Series Name	X-55	X-500	X-200	P-120		
Interface Data Transfer Mode		SATA II – 3 Gbit/s up to UDMA6 / PIO4/ MDMA2		IDE / PATA up to UDMA4 / PIO4 / MDMA2		
Connector		vith latch protection / ure connector	15 + 7 pin Serial ATA	ATA 44 pin, 2 mm pitch		
Outline Dimensions		100.2 x 69.85 x 9.3 mm		100.2 x 69.85 x 9 mm		
Flash Type	EM-MLC		SLC			
Density Range	30 GB - 480 GB	16 GB - 512 GB	4GB - 8GB	4GB - 32GB		
Data Retention	5 years @ life begin 3 months @ life end		10 years @ life begin 1 year @ life end			
Endurance	420 / 310 TBW (60 GB, JESD219 Client / Enterprise workload)	2700 / 370 TBW (64 GB, JESD219 Client / Enterprise workload)	l	P/E cycles ell level)		
Operating Temperature			l: o°C to +70°C -40°C to +85°C			
Storage Temperature	-55°C t	o +95°C	-50°C to +100°C			
Performance Burst Rate (MB/s) Sequential Read (MB/s) Sequential Write (MB/s) Random 4KB Read (IOPS) Random 4KB Write (IOPS)	up to 240 up to 160 up to 14,800	up to 240 up to 240 up to 160 up to 220 up to 14,800 up to 14,500		up to 66 up to 45 up to 35 up to 3,840 up to 51		
MTBF	≥ 2,000,0	ooo hours	up to 25 up to 51 ≥ 2,500,000 hours			
Shock	MIL-STD810; 2,000 G	, o.4 ms; 50 G, 11 ms	1,500 G			
Vibration	MIL-STD810; 20 G, 1	10-2,000 Hz random	20 G			
Humidity		85 % RH 85	°C, 1,000 hrs			
Voltage		10 % ptional	5 V ± 10 %			
Power Consumption	max 7	r 140 mA 00 mA 00 mA	max 320 mA Idle 140 mA	PIO typ 55 mA max 160 mA Idle 5 mA		
Features & Tools	ATA security Enhanced Secure Erase, Purge NCQ, Advanced Wear Leveling In-field firm	er Fail Safety y feature set and Sanitize features (MIL STD) TRIM & Bad Block management Iware update T. based Life Time Monitoring	Security Features available  Wear Leveling & Bad Block management  SBLTM Tool & SDK for S.M.A.R.T. based Life Time Monito			
Part Number	SFSAxxxxQvBJx	ss-t-dd-rrr-ccc	SFSAxxxxQvBRxss-t-dd-rrr-ccc	SFPAxxxxQvB0xss-t-dd-rrr-ccc		

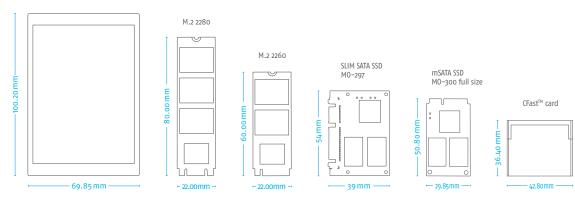




Swissbit's mSATA (M0-300), SLIM SATA (M0-297), and the new M.2 SSDs are ideal solutions for embedded applications requiring solid state storage in smaller, removable form factors. Our SATA SSD modules offer a long service life combined with controlled BOM and a change notification process. Each unit undergoes extensive testing over the full temperature range before being released for shipment.

The X-60 SATA III series is Swissbit's solution for high performance, cost sensitive, high capacity markets. The SSD modules will be available as mSATA (X-60m), SLIM SATA (X-60s), and M.2 (X-60m2). They were designed for all industrial, NetCom, and automotive applications requiring high data transfer rates up to 525 MB/s in sequential access and 79,000 IOPS in 4 KB random access. In addition, they offer a wide range of features such as Swissbit's proven Power Fail Safety, ATA security feature set, Data Care Management tools, a Windows or Linux tool and SDK for detailed S.M.A.R.T.-based Life Time Monitoring, NCQ, TRIM, advanced wear leveling & bad block management and in-field firmware update functionality. The newly introduced SLC-based X-600 series are highly reliable storage solutions with outstanding endurance and are available with the same set of features as the X-60 products. They are built using the most reliable SLC Flash on the market and an industrial grade SATA III controller and operate from -40°C to +85°C.

SATA 2.5" SOLID STATE DRIVE

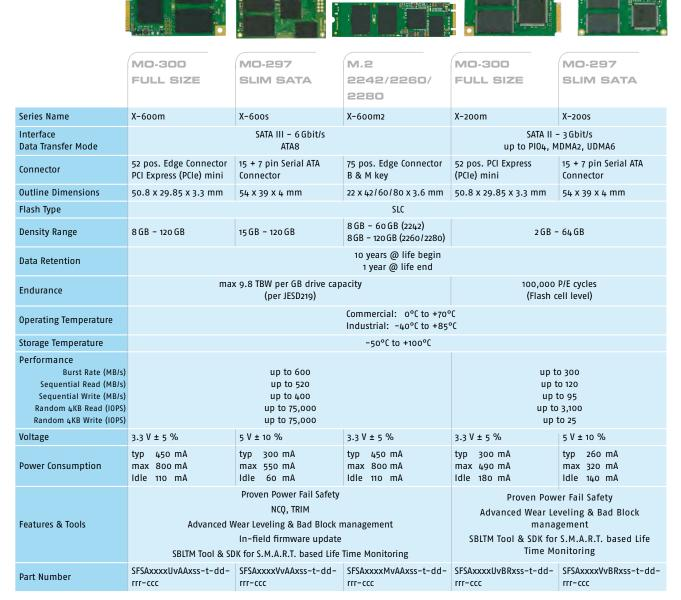


#### PRODUCT SIZE COMPARISION

	<b>*</b>	7	<b>&gt;</b>						\[ \sigma^{\frac{1}{2}} \]			$\infty$
X-600m / X-60m	•	•	*	•	•	•	•	*	•	•	*	0
X-600s / X-60s	•	•	*	•	•	•	•	*	•	•	*	0
X-600m2 / X-60m2	•	•	*	•	•	•	•	*	•	•	*	0
X-200m	•	•	•	0	0	•	0	•	•	0	0	•
X-200s	•	•	•	0	0	•	0	•	•	0	0	•

 $<sup>\</sup>bigstar$  Industry Leading; lacktriangle default implemented; lacktriangle on request; lacktriangle not available

#### **SLC BASED MODULES**



X-600 series: target specification





**FLASH LIFE TIME PREDICTION** 

The endurance of Flash based products is one of the most controversial aspects of this technology.

NAND Flash component suppliers specify the endurance of their products based on the number of allowed PE (program/ erase) cycles before Flash cell degradation reaches a level exceeding the controller's error correction capability. SLC components allow 100,000 PE cycles per block while MLC is typically specified as 3,000 PE cycles.

This transparency of NAND component endurance is no longer provided for integrated Flash cards with controllers and firmware. For each write that the host initiates, the Flash controller has to perform internal management steps and may need to erase and write multiple blocks even at the smallest external write transfer size. The ratio between internal write data volume and the external request size is called WAF (write amplification factor).

The WAF can vary between one (theoretical best case) and several hundred depending on card structure, Flash components used, firmware architecture, and user-application write profile.

The WAF directly influences the IOPS rate but the endurance even more. With a WAF of 100, internal PE cycles are 100 times greater than expected from the external data rate, and the endurance limit is reached 100 times faster than anticipated.

Customer application use cases have a huge impact on the WAF. For example data base applications can cause catastrophic numbers of small writes to the disk that wear out the Flash in shortest time frame. In most cases, how the software's access profile will translate into Flash writes can hardly be predicted.

Swissbit supports a realistic prediction of the WAF and the endurance of their SSDs and storage cards with help of the Swissbit Life Time Monitoring Tool and statistical data stored into the Flash by the firmware. This tool can read out usage data such as number of writes, number of erase cycles, the bad block statistic, the successful ECC correction, and much more.

The realistic predicted endurance can be calculated following this procedure:

- Dump the status of a Swissbit Flash product as initial state with help of the Swissbit Life Time Monitor.
- Run your real-life application for a defined period of time, e.g., seven days.
- Dump the product's status after finishing the test run.

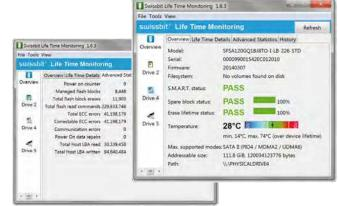
Send the initial and final dump to the Swissbit FAE team which will happily provide you with the calculated life expectancy of this card in your application.

If you have confidential applications where you don't want to disclose the results, Swissbit will instruct you how to extrapolate the recorded number of PE cycles into the life expectancy.

The Swissbit Life Time Monitor can also be used to visualize the detailed S.M.A.R.T. status and history of Swissbit's Flash products.

The Swissbit Life Time Monitor is available as stand-alone executables for Windows or Linux, or as an API to be integrated into the customer's software architecture. Swissbit also offers to port the tool into an existing embedded application.

The monitor can be run as a background process in minimized mode in the system tray where it displays the current device S.M.A.R.T. status and performs periodic snapshots of the statistical values for a complete device life history.



# MLC BASED MODULES

	70 m					
	MO-300	MO-297	M.2			
	FULL SIZE	SLIM SATA	2242/2260/ 2280			
Series Name	X-60m	X-60s	X-60m2			
Interface Data Transfer Mode		SATA III – 6 Gbit/s ATA8				
Connector	52 pos. Edge Connector PCI Express (PCIe) mini	15 + 7 pin Serial ATA Connector	75 pos. Edge Connector B & M key			
Outline Dimensions	50.8 x 29.85 x 3.3 mm	54 x 39 x 4 mm	22 x 42/60/80 x 3.6 mm			
Flash Type		MLC				
Density Range	8 GB -	480 GB	30 GB - 240 GB (2242) 30 GB - 480 GB (2260/2280)			
Data Retention		10 years @ life begin 1 year @ life end				
Endurance		max. 1.9 TBW per GB drive capacit (per JESD219)	У			
Operating Temperature		Commercial: o°C to +70°C Industrial: -40°C to +85°C				
Storage Temperature		-50°C to +95°C				
Performance Burst Rate (MB/s) Sequential Read (MB/s) Sequential Write (MB/s) Random 4KB Read (IOPS) Random 4KB Write (IOPS)		up to 600 up to 525 up to 450 up to 75,000 up to 79,000				
Voltage	3.3 V ± 5 %	5 V ± 10 %	3.3 V ± 5 %			
Power Consumption	typ 450 mA max 800 mA Idle 110 mA	typ 300 mA max 550 mA Idle 60 mA	typ 450 mA max 800 mA Idle 110 mA			
Features & Tools	Proven Power Fail Safety NCQ, TRIM Advanced Wear Leveling & Bad Block management In-field firmware update SBLTM Tool & SDK for S.M.A.R.T. based Life Time Monitoring					
Part Number	SFSAxxxxUvAAxss-t-dd-rrr-ccc	SFSAxxxxVvAAxss-t-dd-rrr-ccc	SFSAxxxxMvAAxss-t-dd-rrr-ccc			

X-60 series: target specification





CFast™ CARDS

CFast™ cards combine two existing industry standards into a single product: the CompactFlash™ (CF) card form factor and the Serial ATA (SATA) interface commonly used in hard disks. CFast™ cards can replace both HDDs and CompactFlash™ cards in applications requiring small form factors, high endurance and the ability to withstand shock, vibration, extreme temperatures (-40°C to +85°C), high altitude and rough environmental conditions. Swissbit's CFast™ cards provide rugged storage for embedded and industrial systems where performance, data and system reliability, power fail protection and flexibility are important design considerations.

Swissbit CFast™ cards operate with a 3.3 Volt low power source and support three SATA power management states: Active, Partial, and Slumber. This standard is a perfect choice for both boot devices and as removable media for applications requiring low to medium storage densities with a small footprint. Additionally, the Swissbit CFast™ cards come with full engineering and customization support, S.M.A.R.T. based Life Time Monitoring features, our intelligent Flash Management algorithms and Error Correction, guaranteeing the highest level of reliability even in rough application environments.

Swissbit's latest innovations are the F-60/F-600 SATA III CFast™ card series. Using state of the art controllers and MLC/SLC Flash technology, the F-60/F-600 achieve data transfer rates up to 525 MB/s in sequential access and 70,000 IOPS in 4KB random access. In addition, the F-60/F-600 series feature Swissbit's proven Power Fail Safety, ATA security feature set, enhanced Secure Erase tools, a Windows or Linux tool and SDK for detailed S.M.A.R.T.-based Life Time Monitoring, NCQ, TRIM, advanced wear leveling and bad block management or in-field firmware update functionality.

	<b>*</b>	4		TOT DO		3.						8	$\infty$
F-600	•	•	•	*	•	•	•	*	•	•	•	*	0
F-60	•	•	•	*	•	•	•	*	•	•	•	*	0
F-240	•	•	•	*	0	•	0	*	•	*	•	0	•

★ Industry Leading; • default implemented; • on request; • not available







	CFAST™ CARD	CFAST™ CARD	CFAST™ CARD
Series Name	F-600	F-60	F-240
Interface Data Transfer Mode		ATA III – 6 Gbit/s 'A8	CFast™ 1.0 - SATA II - 3 Gbit/s ATA7
Connector		CFast™ Type I	
Outline Dimensions		36.4 x 42.8 x 3.6 mm	
Flash Type	SLC	MLC	SLC
Density Range	8 GB - 60 GB	16 GB - 240 GB	2GB - 64GB
Data Retention		10 years @ life begin 1 year @ life end	
Endurance	9.8 TBW per GB drive capacity	1.9 TBW per GB drive capacity	100,000 P/E cycles (Flash cell level)
Operating Temperature		Commercial: o°C to +70°C Industrial: -40°C to +85°C	
Storage Temperature		-50°C to +100°C	
Performance Burst Rate (MB/s) Sequential Read (MB/s) Sequential Write (MB/s) Random 4KB Read (IOPS) Random 4KB Write (IOPS)	up to 520 up to 340 up to 70,000	up to 600 up to 525 up to 340 up to 70,000 up to 40,000	up to 300 up to 130 up to 100 up to 3,300 up to 95
MTBF		≥ 2,500,000 hours	
Shock		1,500 G	
Vibration		20 G	
Humidity		85 % RH 85°C, 1,000 hrs	
Voltage		3.3 V ± 5 %	
Power Consumption	typ 450 mA max 650 mA	typ 450 mA max 650 mA	typ 140 mA max 250 mA Idle 55 mA PHYSLP <20 mA
Features & Tools	Proven Pow NCQ, Advanced Wear Leveling i In-field firm SBLTM Tool & SDK for S.M.A.R.	Proven Power Fail Safety Sophisticated Wear Leveling & Bad Block management Read Disturb Management TRIM Low Power Consumption Security & SBZoneProtection features available SBLTM Tool & SDK for S.M.A.R.T. based Life Time Monitoring Evaluation kit with 2.5" SATA adapter board available	
Part Number	SFCAxxxxHvAAxss-t-dd-rrr-ccc	SFCAxxxxHvAAxss-t-dd-rrr-ccc	SFCAxxxxHvBVxss-t-dd-rrr-ccc

F-600 series: target specification



#### CompactFlash™ CARDS



To this day, CompactFlash™ (CF) cards are still the most popular Flash-based storage solution used in the embedded and industrial markets and the CompactFlash™ card form factor and connector are well established. Swissbit's CF cards were developed with strong focus on quality, reliability, robustness, and longevity. We select only high-quality components and apply design rules fitting the stringent requirements of our customers. Hardware and firmware were tested and qualified by our experienced technical team and features and functionality have been proven in many challenging customer applications. Swissbit's CF Series C-3xo and C-4xo are offered in both commercial (o°C to +70°C) and industrial (-40°C to +85°C) temperature ranges, providing rugged, reliable memory for a wide range of demanding use cases. They are designed to address a broad range of concerns from compatibility, booting, and power fail safety to long-term supply, controlled BOM, and outstanding Flash protocolhandling techniques to ensure highest possible data integrity. In contrast to commonly promoted sequential performance values, Swissbit is especially focused on optimized random-access speed, one of the key requirements in legacy embedded CompactFlash applications.

Swissbit's most recent CF card product family is the C-300 Longevity series, which offers maximum long-term availability (until at least 2021). In addition, the C-300 Longevity CF card ensures optimized backward compatibility with legacy systems, high random access speed, and a wide range of capacities from 32 MB to 8 GB using highly reliable SLC Flash with 100,000 program / erase cycles.

	*	7	<b>7</b>			11	<b>₩</b>	55			$\infty$
C-300	•	•	•	•	0	•	*	•	0	0	•
C-300 LONGEVITY	•	•	•	*	0	•	*	•	•	0	*
C-320	•	•	•	•	•	•	*	•	•	0	•
C-440	•	•	•	*	•	•	*	•	*	•	•

<sup>★</sup> Industry Leading; 
■ default implemented; 
■ on request; 
○ not available

# swissbit®









	COMPACTFLASH™	COMPACTFLASH™	COMPACTFLASH™	COMPACTFLASH™					
	CARD	CARD	CARD	CARD					
Series Name	C-300	C-300 Longevity	C-320	C-440					
Interface Data Transfer Mode	True ID	CFA4.1 E/PC card – Up to UDMA4, MDMA4 8	& PI06	CFA5.0 True IDE/PC card - Up to UDMA6, MDMA4 & PI06					
Connector		СРС Тур	oe I						
Outline Dimensions		36.4 x 42.8 x	x 3.3 mm						
Flash Type		SLC							
Density Range	128 MB to 8 GB	32 MB to 8 GB	2 GB to 32 GB	2 GB to 64 GB					
Data Retention		10 years @ l 1 year @ li	_						
Endurance		100,000 P/ (Flash Cell	•						
Operating Temperature		Commercial: o°C to +70°C Industrial: -40°C to +85°C							
Storage Temperature		-50°C to -	+100°C						
Performance Burst Rate (MB/s) Sequential Read (MB/s) Sequential Write (MB/s) Random 4KB Read (10PS) Random 4KB Write (10PS)	up to 37 up to 20 up to 3,300	up to 66 up to 37 up to 20 up to 3,300 up to 50	up to 66 up to 45 up to 35 up to 2,800 up to 44	up to 133 up to 65 up to 40 up to 2,400 up to 300 (with TRIM)					
MTBF		≥ 3,000,00							
Shock		1,500							
Vibration		20 0	i						
Humidity		85 % RH 85°C	, 1,000 hrs						
Voltage		3.3V ± 5V ± 10							
Power Consumption	,	50 mA @ 3.3 V 70 mA @ 3.3 V 110 mA @ 5 V	PIO typ 60 mA @ 3.3 V DMA typ 90 mA @ 3.3 V DMA typ 130 mA @ 5 V	PIO typ 60 mA @ 3.3V DMA typ 80 mA @ 3.3V DMA typ 90 mA @ 5V					
Features & Tools	Sophisticated Wear Levelin Security & SBZoneProte	er Fail Safety g & Bad Block management ection features available .T. based Life Time Monitoring	Proven Power Fail Safety Sophisticated Wear Leveling & Bad Block management Read Disturb Management TRIM Security & SBZoneProtection features available SBLTM Tool & SDK for S.M.A.R.T. based Life Time Monitoring						
Part Number	SFCFxxxxHxBKxss-t-xx-rrr-ccc	SFCFxxxxHxBKxss-t-xx-rrr-ccc	SFCFxxxxHxB0xss-t-dd-rrr-ccc	SFCFxxxxHvBUxss-t-dd-rrr-ccc					





# **FLASH MANAGEMENT** MECHANISM

- Optimized error correction code
- Efficient algorithms for bad block management
- Real life time monitoring
- Sophisticated wear leveling and bad block management
- Power fail protection

microSD MEMORY CARDS

Swissbit's Industrial microSD memory cards are designed, manufactured and tested to withstand extreme environmental conditions.

Each of our product series is designed for a broad, embedded use case with its unique requirements for longevity, service life, endurance, temperature, data retention, and cost. In addition to the existing microSD memory card series, Swissbit has recently introduced the S-4ou, which targets read-centric applications requiring the highest level of data reliability for long periods of time. The combination of MLC (multi level cell) NAND Flash with innovative controller and firmware technology enables prolonged data retention and extended life cycles despite the write endurance limitations of MLC Flash. The special firmware features in the S-40u include powerful built-in error correction, read retry, autonomous data care management, life time monitoring and diagnostic features, randomizer, wear leveling and bad block management algorithms, and intelligent power fail protection. The new S-45u (MLC version) and S-45ou (SLC version) series include the same set of sophisticated features and, through the implementation of UHS-I, support data transfer rates of up to 80 MB/s. All Swissbit microSD cards can withstand extreme environmental conditions. They provide the highest level of mechanical stability and enhanced ESD protection. Furthermore, the hard gold SD connectors

	<b>*</b>	4			31				<b>3</b>	$\infty$
S-300U	•	•	•	0	•	•	•	•	0	•
S-200U	•	•	•	•	•	*	•	0	0	•
S-40U/S-45U	•	•	•	*	•	*	•	*	*	0
S-450U	•	•	•	*	•	*	•	*	*	•

endure a minimum of 20,000 insertion cycles.

★ Industry Leading; • default implemented; • not available











				_			
	microSD	microSD	microSD		microSD	microSD	
	MEMORY	MEMORY	MEMORY		MEMORY	MEMORY	
	CARD	CARD	CARD		CARD	CARD	
	(SD / SDHC)	(SD)	(SDHC)		(SDHC)	(SD / SDHC)	
Series Name	S-300µ	S-200µ	S-40µ		S-45µ	S-450µ	
Interface Data Transfer Mode	SD 2.0, Class 6 / 10	SD 2.0, Class 6	SD 3.0, Class 6		SD 3.0, Cla	ss 10, UHS-I	
Connector			microSD				
Outline Dimensions			15 X 11 X 0.7 / 1 I	mm			
Flash Type	S	LC		М	LC	SLC	
Density Range	1GB - 2GB (SD) 4GB - 8GB (SDHC)	512 MB - 2 GB (SD)	4	GB - 32	GB (SDHC)	512 MB - 2 GB (SD) 4 GB - 8 GB (SDHC)	
Data Retention			10 years @ life b 1 year @ life e	_			
Endurance	-	P/E Cycles ell Level)					
Operating Temperature			extended: -25°C to ndustrial: -40°C to	-			
Storage Temperature	-40°C to +85°C			-40°C to	) +100°C		
Performance Burst Rate (MB/s) Sequential Read (MB/s) Sequential Write (MB/s)	up to 24	up to 25 up to 21 up to 18	up to 25 up to 24 up to 14		up to 104 up to 50 up to 19 Optimized for random write IOPS	up to 104 up to 30 up to 24	
MTBF			≥ 3,000,000 ho	ours			
Shock			1,500 G				
Vibration			50 G				
Humidity	93 % RH 40°C, 500 hrs		85 %	6 RH 85°	°C, 1,000 hrs		
Voltage			2.7 - 3.6V Norm	ıal			
Power Consumption	Read typ 50 mA Write typ 50 mA	Read typ 30 mA Write typ 40 mA	Read typ 40 m Write typ 60 m		Read typ Write typ	100 mA 100 mA	
Features & Tools	Proven Power Fail Safety Advanced Wear Leveling & Bad Block management	Proven Power Fail Safety Sophisticated Wear Leveling & Bad Block Management Diagnostic features Life Time Monitoring Proven Power Fail Safety Sophisticated Wear Leveling & Bad Block management Autonomous Data Care Management SBLTM Tool & SDK for detailed Life Time Monitoring					
Part Number	SFSDxxxxLvBWxss-t-dd- rrr-ccc	SFSDxxxxNxBNxss-t-dd- rrr-ccc	SFSDxxxxNxBMxss-t-dd-rrr-ccc				

S-45µ: target specification





SD MEMORY CARDS

Swissbit's Industrial Secure Digital (SD) card series are designed, manufactured and tested to withstand extreme environmental conditions.

The use of SLC Flash in the S-200/220 series combined with an industrial grade Flash controller provide a number of enhanced product features such as built-in error correction, wear leveling and bad block management algorithms, power fail protection, and power saving modes. The housing with special connector support provides resistance against bending and torque.

In addition to the existing SD memory card series, Swissbit has recently introduced the S-40, which targets read-centric applications requiring the highest level of data reliability for long periods of time. The combination of MLC (multi level cell) NAND Flash with innovative controller and firmware technology enable prolonged data retention and extended life cycles despite the write endurance limitations of MLC Flash. The special firmware features in the S-40 include a powerful built-in error correction, read retry, autonomous data care management, life time monitoring and diagnostic features, randomizer, wear leveling and bad block management algorithms and intelligent power fail protection.

The new S-45 (MLC version) and S-450 (SLC version) series include the same set of sophisticated features and, through the implementation of UHS-I, support data transfer rates of up to 80 MB/s. All Swissbit SD cards can withstand extreme environmental conditions. They provide the highest level of mechanical stability and enhanced ESD protection. Furthermore, the hard gold SD connectors endure a minimum of 20,000 insertion cycles.

	<b>*</b>	7			11	₩.	<b>4</b>		<b>*</b>	$\infty$
S-200/220	•	•	•	•	0	*	•	0	0	•
S-40/S-45	•	•	•	*	•	*	•	*	*	0
S-450	•	•	•	*	•	*	•	*	*	•

★ Industry Leading; ■ default implemented; ○ not available









	SD MEMORY	SD MEMORY	SD MEMORY	SD MEMORY			
	CARD	CARD	CARD	CARD			
	(SD / SDHC)	(SDHC / SDXC)	(SD / SDHC)	(SD / SDHC)			
Series Name	S-200/220	S-40	S-45	S-450			
Interface Data Transfer Mode	SD 2.0, Class 6 / 10	SD 3.0, Class 6	SD 3.0, Cla	SD 3.0, Class 10, UHS-I			
Connector		S	SD .				
Outline Dimensions		32 X 24 2	x 2.1 mm				
Flash Type	SLC	M	ILC	SLC			
Density Range	512 MB - 2 GB (SD) 4 GB - 8 GB (SDHC)	_	GB (SDHC) 8 GB (SDXC)	512 MB - 2 GB (SD) 4 GB - 32 GB (SDHC)			
Data Retention		, ,	) life begin ) life end				
Endurance	100,000 P/E Cycles (Flash Cell Level)	3,000 P (Flash C	100,000 P/E Cycles (Flash Cell Level)				
Operating Temperature	Extended: -25°C to +85°C Industrial: -40°C to +85°C						
Storage Temperature		-40°C to	o +100°C				
Performance Burst Rate (MB/s) Sequential Read (MB/s) Sequential Write (MB/s)	up to 21	up to 25 up to 24 up to 19	up to 104 up to 50 up to 19 Optimized for random write IOPS	up to 104 up to 90 up to 75			
MTBF		≥ 3,000,0	000 hours				
Shock	1,000 G		1,500 G				
Vibration	15 G		50 G				
Humidity		85 % RH 85	°C, 1,000 hrs				
Voltage		2.7 - 3.6 V Norm	nal				
Power Consumption	Read typ 28 mA Write typ 55 mA	Read typ 40 mA Read typ 100 mA Write typ 60 mA Write typ 100 mA					
Features & Tools	Proven Power Fail Safety Sophisticated Wear Leveling & Bad Block management Diagnostic features & Life Time Monitoring through SD/SPI command set	Proven Power Fail Safety Sophisticated Wear Leveling & Bad Block management Autonomous Data Care Management SBLTM Tool & SDK for detailed Life Time Monitoring					
Part Number	SFSDxxxxLvBNxss-t-dd-rrr-ccc		SFSDxxxxLxBMxss-t-dd-rrr-ccc				

S-45: target specification





#### USB FLASH DRIVES / MODULES

The Universal Serial Bus (USB) interface is very well established and has almost entirely replaced any other forms of serial or parallel interfaces for computer peripherals and memory storage devices. Advantages of USB are its flexibility, fast sequential data transfer rate, and the ability to obtain power through the connector. Most computer and embedded systems support these devices either via the standard USB connector or internal, on-board terminal headers. Swissbit offers both options in different form factors and in commercial and industrial operating temperature ranges. State of the art NAND Flash handling algorithms, stringent component selection, product change control, and a 100% in-process final system test at full temperature range (-40°C to +85°C) qualify Swissbit's USB Flash Drive (UFDs) for embedded and industrial markets.

Swissbit's U-110 and U-4x Series (USB Flash Module) offers a no compromise Flash based storage solution for:

- · embedded PCs that need a rugged reliable storage solution,
- · servers with backup or recovery functionality, and
- general industrial computers needing easy-to-use boot media.

All Swissbit USB solutions combine security features and Life Time Monitoring tools for product life control.

	<b>*</b>	7			<b>₩</b>	<u> </u>	$\infty$
U-45	•	0	•	•	•	•	•
U-400	•	0	•	•	•	•	•
U-110	•	0	•	•	•	•	•
unitedCONTRAST II	•	•	•	•	•	•	•

● default implemented;
 ● on request;
 ○ not available

# swissbit®









eUSB	FLASH
MODL	JLE

# eUSB FLASH MODULE

# eUSB FLASH MODULE

### USB FLASH DRIVE

Series Name	U-400	U-45	U-110	unitedCONTRAST II					
Interface Data Transfer Mode	USB 2.0 High/Full Speed								
Connector		Standard: 2.54 mm - 10 Pin Low Profile: 2.00 mm - 10 Pin		USB 2.0 A-Plug					
Outline Dimensions		lard: 36.8 mm x 26.65 mm x 9. rofile: 36.8 mm x 26.65 mm x 9		68.0 mm x 18.0 mm x 8.0 mm					
Flash Type	SLC	MLC (pSLC mode option)	SLC	SLC					
Density Range	1 GB to 16 GB (32 GB opt.)	4 GB to 32 GB	1 GB to 16 GB	512 MB to 16 GB					
Data Retention		10 years @ 1 year @	) life begin ) life end						
Endurance	100,000 P/E Cycles (Flash Cell Level)	3,000 P/E Cycles (Flash Cell Level)		P/E Cycles ell Level)					
Operating Temperature			l: o°C to +70°C -40°C to +85°C						
Storage Temperature		-50°C to	o +100°C						
Performance Burst Rate (MB/s) Sequential Read (MB/s) Sequential Write (MB/s) Random 4KB Read (10PS) Random 4KB Write (10PS)	up to 37 up to 26 up to 1,600	up to 60 up to 32 up to 23 up to 650 up to 650	up to 60 up to 32 up to 23 up to 1,600 up to 30	up to 60 up to 32 up to 23 up to 1,600 up to 30					
MTBF			000 hours						
Shock			o G						
Vibration			5 G						
Humidity			5°C, 500 hrs						
Voltage	3.3 V ± 5 %	/ 5 V ± 10 %	5 V ± 10 % (3.3 V ± 5 % optional)	5 V ± 10 %					
Power Consumption		Full Speed typ 90 mA High Speed typ 100 mA		Full Speed typ 80 mA High Speed typ 100 mA					
Features & Tools	W Co	Proven Power Fail Safety Windows/Linux – Spare block read out Hot Pluggable/Plug & Play Optimized Wear Leveling Security features Password manager available							
Part Number	SFUIXXXXJVABX: 2.00	mm: ss-t-dd-rrr-ccc mm: ss-t-dd-rrr-ccc	2.54 mm: SFUIxxxxJvBPxss-t-dd-rrr-ccc 2.00 mm: SFUIxxxxKvBPxss-t-dd-rrr-ccc	SFU2xxxxEvBPxss-t-dd-rrr-ccc					

U-4x: target specification

