

Chipsmall Limited consists of a professional team with an average of over 10 year of expertise in the distribution of electronic components. Based in Hongkong, we have already established firm and mutual-benefit business relationships with customers from, Europe, America and south Asia, supplying obsolete and hard-to-find components to meet their specific needs.

With the principle of "Quality Parts, Customers Priority, Honest Operation, and Considerate Service", our business mainly focus on the distribution of electronic components. Line cards we deal with include Microchip, ALPS, ROHM, Xilinx, Pulse, ON, Everlight and Freescale. Main products comprise IC, Modules, Potentiometer, IC Socket, Relay, Connector. Our parts cover such applications as commercial, industrial, and automotives areas.

We are looking forward to setting up business relationship with you and hope to provide you with the best service and solution. Let us make a better world for our industry!



Contact us

Tel: +86-755-8981 8866 Fax: +86-755-8427 6832

Email & Skype: info@chipsmall.com Web: www.chipsmall.com

Address: A1208, Overseas Decoration Building, #122 Zhenhua RD., Futian, Shenzhen, China







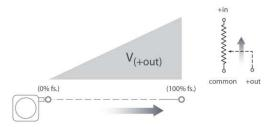




The SP2 String Pot from Celesco is a compact, economical and water resistant device that utilizes a flexible cable, a spring-loaded spool and a potentiometer to detect and measure linear position.

The SP2 is identical to the SP1 except for an added 40-inch electrical cable with a watertight rubber strain relief. The SP2 has been compactly designed for tight spaces and high cycle applications and generously allows for measuring cable misalignment. With 4 different ranges and a handy mounting bracket, the SP2 is a perfect solution for many applications from light industrial to OEM.

Output Signal



SP₂

Compact String Pot • Incremental

Linear Position to 50 inches (1270 mm)

Low-Cost, Long Life • Rugged Polycarbonate Enclosure 40-in. Electrical Cable • Free-Release Tolerant In Stock for Quick Delivery!

Specifications

Full Stroke Range Options0-4.75, 0-12.5, 0-25, 0-50 inchesOutput Signalvoltage divider (potentiometer)Accuracy±0.25 to ±1.00% (see part no. above)

Repeatability $\pm 0.05\%$ full stroke **Resolution** essentially infinite

Measuring Cable 0.019-in. dia. nylon-coated stainless steel

Measuring Cable Tension 7 oz. (1,9 N) ±25%

Maximum Cable Acceleration 15 g

Enclosure Material polycarbonate

Sensor plastic-hybrid precision potentiometer
Weight 5 oz. (w/o mounting bracket) max.

Electrical

Input Resistance 10K ohms, ±10%

Power Rating, Watts 2.0 at 70°F derated to 0 at 250°

Recommended Maximum 30 V (AC/DC)

Input Voltage

Output Signal Change Over

Full Stroke Range

ange Over 94% ±4% of input voltage

Electrical Connection 40-inch long, 24 gauge shielded electrical cable

Environmental

Enclosure IP 50

Operating Temperature 0° to 160°F (-18° to 71°C)

Vibration up to 10 g to 2000 Hz maximum

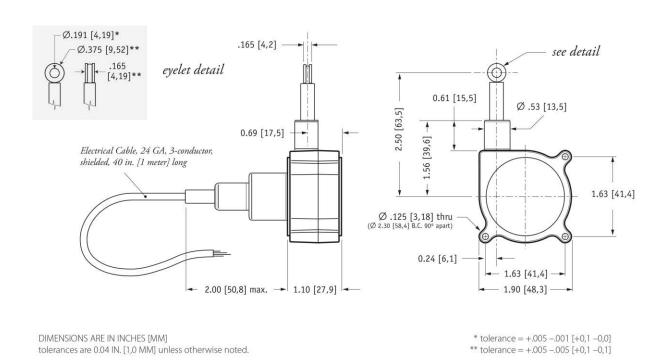


Part No.	full stroke range	accuracy (% of f.s.)	cycle life
SP2-4	4.75 in (120 mm)	1.00%	2.5M cycles
SP2-12	12.5 in (317 mm)	0.25%	500K cycles
SP2-25	25 in (635 mm)	0.25%	500K cycles
SP2-50	50 in (1270 mm)	0.25%	250K cycles

SENSOR SOLUTIONS /// SP2 12//2015 Page 1


Mounting Options Electrical Connection For added flexibilty, mounting bracket +in (red) can easily be switched to the opposite side. +out common (green) (black) To change measuring cable direction simply remove the 3 bracket attaching screws 2.50 [63,5] -.57 [14,5] 2.50 [63,5] and rotate sensor body to desired direction. 1.63 [41,4] .48 [12,2] 1.45 [36,8]

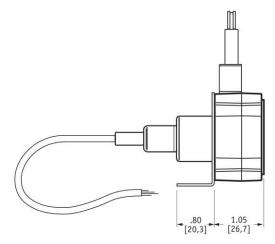
Outline Drawing (w/o bracket)



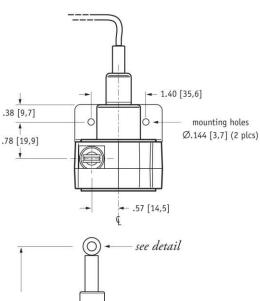
SENSOR SOLUTIONS /// SP2 12//2015 Page 2

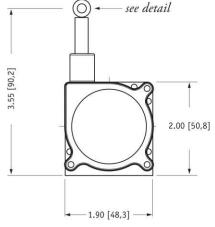
Outline Drawing (w/ bracket)





DIMENSIONS ARE IN INCHES [MM] tolerances are 0.04 IN. [1,0 MM] unless otherwise noted.





- * tolerance = +.005 -.001 [+0,1 -0,0]
- ** tolerance = +.005 -.005 [+0,1 -0,1]

NORTH AMERICA

Measurement Specialties, Inc., a TE Connectivity company 20630 Plummer Street Chatsworth, CA 91311 Tel +1 800 423 5483 Tel +1818 701 2750 Fax +1 818 701 2799 info@celesco.com

TE.com/sensorsolutions

Measurement Specialties, Inc., a TE Connectivity company.

Measurement Specialties, TE Connectivity, TE Connectivity (logo) and EVERY CONNECTION COUNTS are trademarks. All other logos, products and/or company names referred to herein might be trademarks of their respective owners.

The information given herein, including drawings, illustrations and schematics which are intended for illustration purposes only, is believed to be reliable. However, TE Connectivity makes no warranties as to its accuracy or completeness and disclaims any liability in connection with its use. TE Connectivity's obligations shall only be as set forth in TE Connectivity's Standard Terms and Conditions of Sale for this product and in no case will TE Connectivity be liable for any incidental, indirect or consequential damages arising out of the sale, resale, use or misuse of the product. Users of TE Connectivity products should make their own evaluation to determine the suitability of each such product for the specific application.

© 2015 TE Connectivity Ltd. family of companies All Rights Reserved.

SP2 12/01/2015

SENSOR SOLUTIONS /// SP2 12//2015 Page 3