

Chipsmall Limited consists of a professional team with an average of over 10 year of expertise in the distribution of electronic components. Based in Hongkong, we have already established firm and mutual-benefit business relationships with customers from, Europe, America and south Asia, supplying obsolete and hard-to-find components to meet their specific needs.

With the principle of "Quality Parts, Customers Priority, Honest Operation, and Considerate Service", our business mainly focus on the distribution of electronic components. Line cards we deal with include Microchip, ALPS, ROHM, Xilinx, Pulse, ON, Everlight and Freescale. Main products comprise IC, Modules, Potentiometer, IC Socket, Relay, Connector. Our parts cover such applications as commercial, industrial, and automotives areas.

We are looking forward to setting up business relationship with you and hope to provide you with the best service and solution. Let us make a better world for our industry!



Contact us

Tel: +86-755-8981 8866 Fax: +86-755-8427 6832

Email & Skype: info@chipsmall.com Web: www.chipsmall.com

Address: A1208, Overseas Decoration Building, #122 Zhenhua RD., Futian, Shenzhen, China







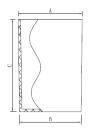


SPD-277P-10KA SPD-277S-10KA **SPD-277P-20KA** SPD-277S-20KA SPD-277S-20KA-EILR

Surge Protectors

ERP Part Number	Nominal Input Voltage (Vac)	MCOV/Uc ⁽⁴⁾ (Vac)	Max. Pea (8/2) (k			tion Wave s-8/20µs) /kA)	Measure	ed Limited (MLV) ⁽³⁾ (V)	l Voltage	Thermal Fuse	EOL (End of Life) Remote Indicator	Connection	Case
	(Vac)		Inom ⁽¹⁾	Imax ⁽²⁾	Vnom	Vmax	L-N	L-G	N-G		LED		
SPD-277P-10KA	120 to 277	320	5	10	10	20	1230	1400	1420			Parallel	Α
SPD-277P-20KA	120 to 277	320	10	20	20	20	1890	1900	1870			Parallel	В
SPD-277S-10KA ⁽⁵⁾	120 to 277	320	5	10	10	20	1140	1140	1130	*		Series	Α
SPD-277S-20KA(5)	120 to 277	320	10	20	20	20	1260	1280	1840	*		Series	В
SPD-277S-20KA-EILR ⁽⁵⁾	120 to 277	320	10	20	20	20	1300	1290	2000	*	*	Series with EOL Remote LED Indicator	В





Dimensions (mm)	Case A	Case B
Diameter (E):	35	45
Height (C):	64	65
Top Width (A):	35	45
Rottom Width (R):	33	43

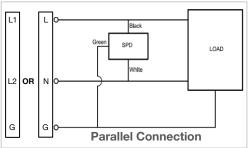
Notes:

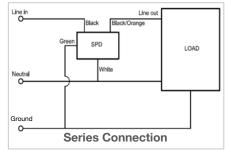
- 1. NOMINAL DISCHARGE CURRENT (In) (kA): It is the peak value of the current through the device having a current waveshape of 8/20µs where the device is capable of discharging 15 times.
- 2. MAXIMUM DISCHARGE CURRENT (Imax) (kA): It is the peak value of the current through the device having a current waveshape of 8/20µs where the device is capable of discharging once.
- 3. MEASURED LIMITING VOLTAGE (MLV) (V): Maximum residual voltage after the application of 8/20µs impulses at nominal discharge current.
- 4. MAXIMUM CONTINUOUS OPERATING VOLTAGE (MCOV/Uc) (Vac): It is the maximum root-mean-square (rms) voltage that may be continuously applied to the device.
- 5. MAXIMUM CONTINUOUS OPERATING LOAD: 8 A for "SPD-277S-xxkA"

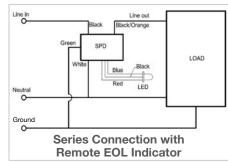
RoHS











OVERVIEW

- IP67, optimized for use in outdoor applications
- Protects against surges in accordance with UL1449 and IEEE C62.41.2.C
- 90°C high temperature flameproof enclosure
- · CAUTION: Only for use with universal input voltage LED drivers (120 to 277 Vac)

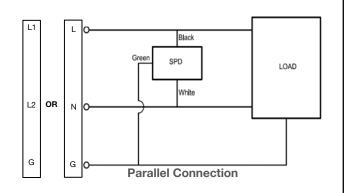
- Additional level of protection from dangerous power line transient in commercial and industrial applications
- · Area & Roadway lighting
- Factory, Warehouse, and Distribution Center lighting
- Sports & Stage lighting
- · Airports & Dockyard lighting

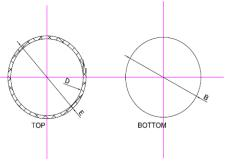


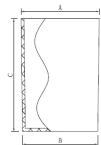
SPD-277P-10KA

10 kA/kV Surge Protector, Parallel Connection

Input Voltage (Vac)	120 to 277	
Frequency (Hz)	50/60	
Max Continuous Ope	erating Voltage (Vac)	320
Max Peak Current	Inom	5
(8/20µs) (kA)	Imax	10
Combination Wave	Vnom	10
(1.2/50μs – 8/20μs) (kV/kA)	Vmax	20
Measured Limited	L-N	1230
Voltage (MLV)	L-G	1400
(V)	N-G	1420
	Top Width (A)	35
Case Dimensions	Bottom Width (B)	33
(mm)	Height (C)	64
	Diameter (E)	35
Operating Temperature (°C)		-40 to +85
Lead Wire Gauge (AWG)		16
	Black (half- stripped by 10mm)	200±1
Lead Wire Length (mm)	White (half- stripped by 10mm)	200±1
	Green (half- stripped by 10mm)	200±1







RoHS





10 kA Strike Rating (8/20 μs)		
1 @ 10,000 A		
2	@ 6,500 A	
15	@ 5,000 A	
110	@ 1,500 A	

OVERVIEW

- IP67, optimized for use in outdoor applications
- Protects against surges in accordance with UL1449 and IEEE C62.41.2.C
- 90°C high temperature flameproof enclosure
- CAUTION: Only for use with universal input voltage LED drivers (120 to 277 Vac)

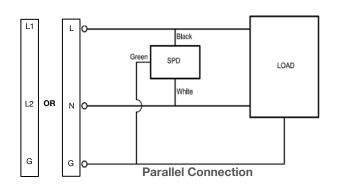
- Additional level of protection from dangerous power line transient in commercial and industrial applications
- Area & Roadway lighting
- · Factory, Warehouse, and Distribution Center lighting
- Sports & Stage lighting
- Airports & Dockyard lighting

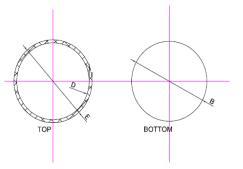


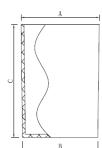
SPD-277P-20KA

20 kA/kV Surge Protector, Parallel Connection

Input Voltage (Vac)	120 to 277	
Frequency (Hz)	50/60	
Max Continuous Ope	erating Voltage (Vac)	320
Max Peak Current	Inom	10
(8/20µs) (kA)	Imax	20
Combination Wave	Vnom	20
(1.2/50μs – 8/20μs) (kV/kA)	Vmax	20
Measured Limited	L-N	1890
Voltage (MLV)	L-G	1900
(V)	N-G	1870
	Top Width (A)	45
Case Dimensions	Bottom Width (B)	43
(mm)	Height (C)	65
	Diameter (E)	45
Operating Temperature (°C)		-40 to +85
Lead Wire Gauge (AWG)		16
	Black (half- stripped by 10mm)	200±1
Lead Wire Length (mm)	White (half- stripped by 10mm)	200±1
	Green (half- stripped by 10mm)	200±1







RoHS





20 kA Strike Rating (8/20 μs)			
1 @ 25,000 A			
2	@ 20,000 A		
5	@ 15,000 A		
18	@ 10,000 A		
130	@ 3,000 A		

OVERVIEW

- IP67, optimized for use in outdoor applications
- Protects against surges in accordance with UL1449 and IEEE C62.41.2.C
- 90°C high temperature flameproof enclosure
- CAUTION: Only for use with universal input voltage LED drivers (120 to 277 Vac)

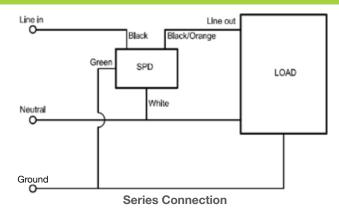
- Additional level of protection from dangerous power line transient in commercial and industrial applications
- Area & Roadway lighting
- · Factory, Warehouse, and Distribution Center lighting
- Sports & Stage lighting
- Airports & Dockyard lighting

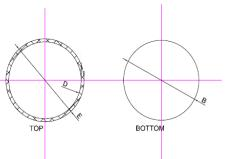


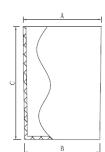
SPD-277S-10KA

10 kA/kV Surge Protector, Series Connection, with Thermal Fuse

Input Voltage (Vac)	120 to 277	
Frequency (Hz)	50/60	
Max Continuous Oper	320	
Max Peak Current	Inom	5
(8/20µs) (kA)	Imax	10
Combination Wave	Vnom	10
(1.2/50µs – 8/20µs) (kV/kA)	Vmax	20
Measured Limited	L-N	1140
Voltage (MLV)	L-G	1140
(V)	N-G	1130
	Top Width (A)	35
Case Dimensions	Bottom Width (B)	33
(mm)	Height (C)	64
	Diameter (E)	35
Operating Temperature (°C)		-40 to +85
Lead Wire Gauge (AWG)		16
	Black (half-stripped by 10mm)	200±1
Lead Wire Length (mm)	White (half-stripped by 10mm)	200±1
	Green (half-stripped by 10mm)	200±1
	Black & Orange (half- stripped by 10mm)	220±1







RoHS





10 kA Strike Rating (8/20 μs)		
1	@ 10,000 A	
2	@ 6,500 A	
15	@ 5,000 A	
110	@ 1,500 A	

OVERVIEW

- IP67, optimized for use in outdoor applications
- Protects against surges in accordance with UL1449 and IEEE C62.41.2.C
- 90°C high temperature flameproof enclosure
- 8.0 A maximum continuous operating load
- CAUTION: Only for use with universal input voltage LED drivers (120 to 277 Vac)

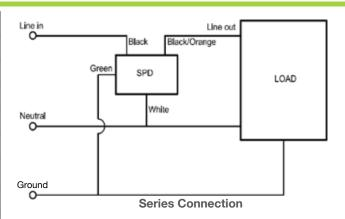
- Additional level of protection from dangerous power line transient in commercial and industrial applications
- Area & Roadway lighting
- Factory, Warehouse, and Distribution Center lighting
- Sports & Stage lighting
- Airports & Dockyard lighting

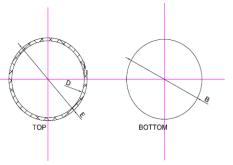


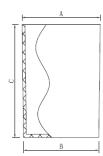
SPD-277S-20KA

20 kA/kV Surge Protector, Series Connection, with Thermal Fuse

Input Voltage (Vac)	120 to 277		
Frequency (Hz)	50/60		
Max Continuous Ope	Max Continuous Operating Voltage (Vac)		
Max Peak Current	Inom	10	
(8/20μs) (kA)	Imax	20	
Combination Wave	Vnom	20	
(1.2/50μs – 8/20μs) (kV/kA)	Vmax	20	
Measured Limited	L-N	1260	
Voltage (MLV)	L-G	1280	
(V)	N-G	1840	
	Top Width (A)	45	
Case Dimensions	Bottom Width (B)	43	
(mm)	Height (C)	65	
	Diameter (E)	45	
Operating Temperature (°C)		-40 to +85	
Lead Wire Gauge (AWG)		16	
	Black (half-stripped by 10mm)	200±1	
Lead Wire Length	White (half-stripped by 10mm)	200±1	
(mm)	Green (half-stripped by 10mm)	200±1	
	Black & Orange (half- stripped by 10mm)	220±1	







RoHS





20 kA Strike Rating (8/20 μs)			
1	@ 25,000 A		
2	@ 20,000 A		
5	@ 15,000 A		
18	@ 10,000 A		
130	@ 3,000 A		

OVERVIEW

- IP67, optimized for use in outdoor applications
- CAUTION: Only for use with universal input voltage LED drivers (120 to 277 Vac)
- Protects against surges in accordance with UL1449 and IEEE C62.41.2.C
- 90°C high temperature flameproof enclosure
- 12.0 A maximum continuous operating load

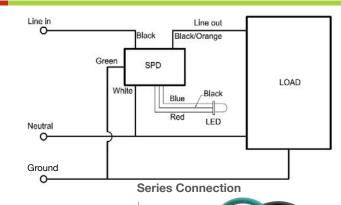
- Additional level of protection from dangerous power line transient in commercial and industrial applications
- · Area & Roadway lighting
- Factory, Warehouse, and Distribution Center lighting
- Sports & Stage lighting
- Airports & Dockyard lighting

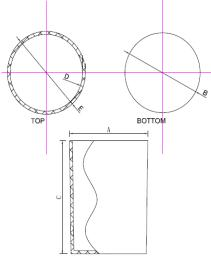


SPD-277S-20KA-EILR

20 kA/kV Surge Protector, Series Connection, with Thermal Fuse and Remote EOL LED Indicator

Input Voltage (Vac)	120 to 277	
Frequency (Hz)	50/60	
Max Continuous Operat	ing Voltage (Vac)	320
Max Peak Current	Inom	10
(8/20µs) (kA)	Imax	20
Combination Wave (1.2/50µs – 8/20µs)	Vnom	20
(kV/kA)	Vmax	20
Measured Limited	L-N	1300
Voltage (MLV)	L-G	1290
(V)	N-G	2000
	Top Width (A)	45
0 0	Bottom Width (B)	43
Case Dimensions (mm)	Height (C)	65
	Diameter (E)	45
Operating Temp. (°C)		-40 to +85
Wire Gauge (AWG)		16
	Black (half- stripped by 10mm)	200±1
Lead Wire Length (mm)	White (half- stripped by 10mm)	200±1
	Green (half- stripped by 10mm)	200±1
	Black & Orange (half-stripped by 10mm)	220±1







20 kA Strike Rating (8/20 µs)		
1	@ 25,000 A	
2	@ 20,000 A	
5	@ 15,000 A	
18	@ 10,000 A	
130	@ 3,000 A	

IMPORTANT INFORMATION:

The SPD-277S-20KA-EILR is shipped with the LED indicator not soldered to the surge protector. Please solder the Red, Blue and Black wires of the LED indicator to respectively the Red, Blue and Black wires coming out of the surge protector.

OVERVIEW

- CAUTION: Only for use with universal input voltage LED drivers (120 to 277 Vac)
- IP67, optimized for use in outdoor applications
- 90°C high temperature flameproof enclosure
- 12 A maximum continuous operating load
- Remote EOL (End of Life) bi-color LED indicator:
 - Green LED On: the device is functional and operating.
 - · Red LED On: the device has reached its end of life.



- · Additional level of protection from power line transient in commercial and industrial applications
- Area & Roadway lighting
- · Factory, Warehouse, Industrial lighting
- Sports & Stage lighting
- · Airports & Dockyard lighting

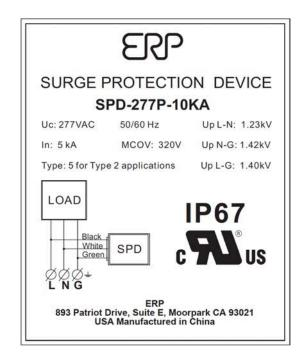


SPD-277P-10KA SPD-277S-10KA **SPD-277P-20KA** SPD-277S-20KA SPD-277S-20KA-EILR

Surge Protectors

LABELING

An example of label is shown here below, for the SPD-277P-10KA.



USA Headquarters

Tel: +1-805-517-1300 Fax: +1-805-517-1411 893 Patriot Drive, Suite E, Moorpark, CA 93021, USA

CHINA Operations Tel: +86-756-6266298 Fax: +86-756-6266299 No. 8 Pingdong Road 2 Zhuhai, Guangdong, China 519060

ERP Power, LLC (ERP) reserves the right to make changes without further notice to any products herein. ERP makes no warranty, representation or guarantee regarding the suitability of its products for any particular purpose, nor does ERP assume any liability arising out of the application or use of any product or circuit, and specifically disclaims any and all liability, including without limitation special, consequential or incidental damages. "Typical" parameters which may be provided in ERP data sheets and/or specifications can and do vary in different applications and actual performance may vary over time. All operating parameters, including "Typicals" must be validated for each customer application by customer's technical experts. ERP does not convey any license under its patent rights nor the rights of others. ERP products are not designed, intended, or authorized for use as components in systems intended for surgical implant into the body, or other applications intended to support or sustain life, or for any other application in which the failure of the ERP product could create a situation where personal injury or death may occur. Should Buyer purchase or use ERP products for any such unintended or unauthorized application, Buyer shall indemnify and hold ERP and its officers, employees, subsidiaries, affiliates, and distributors harmless against all claims, costs, damages, and expenses, and reasonable attorney fees arising out of, directly or indirectly, any claim of personal injury or death associated with such unintended or unauthorized use, even if such claim alleges that ERP was negligent regarding the design or manufacture of the part. ERP is an Equal Opportunity/Affirmative Action Employer. This literature is subject to all applicable copyright laws and is not for resale in any manner.