

Chipsmall Limited consists of a professional team with an average of over 10 year of expertise in the distribution of electronic components. Based in Hongkong, we have already established firm and mutual-benefit business relationships with customers from, Europe, America and south Asia, supplying obsolete and hard-to-find components to meet their specific needs.

With the principle of "Quality Parts, Customers Priority, Honest Operation, and Considerate Service", our business mainly focus on the distribution of electronic components. Line cards we deal with include Microchip, ALPS, ROHM, Xilinx, Pulse, ON, Everlight and Freescale. Main products comprise IC, Modules, Potentiometer, IC Socket, Relay, Connector. Our parts cover such applications as commercial, industrial, and automotives areas.

We are looking forward to setting up business relationship with you and hope to provide you with the best service and solution. Let us make a better world for our industry!



Contact us

Tel: +86-755-8981 8866 Fax: +86-755-8427 6832

Email & Skype: info@chipsmall.com Web: www.chipsmall.com

Address: A1208, Overseas Decoration Building, #122 Zhenhua RD., Futian, Shenzhen, China











Dual Common Cathode Schottky Rectifier

FEATURES

- Low power loss, high efficiency
- Guardring for overvoltage protection
- High surge current capability
- UL Recognized File # E-326243
- Compliant to RoHS Directive 2011/65/EU and in accordance to WEEE 2002/96/EC
- Halogen-free according to IEC 61249-2-21 definition



Case: TO-247AD (TO-3P)

Molding compound, UL flammability classification rating 94V-0 Base P/N with suffix "G" on packing code - halogen-free Base P/N with prefix "H" on packing code - AEC-Q101 qualified **Terminal:** Matte tin plated leads, solderable per JESD22-B102

Meet JESD 201 class 1A whisker test

with prefix "H" on packing code meet JESD 201 class 2 whisker test

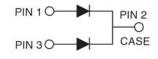
Polarity: As marked

Mounting torque: 10 in-lbs maximum **Weight:** 6.1 g (approximately)











MAXIMUM RATINGS AND ELECTRICAL CHARACTERISTICS (T _A =25°C unless otherwise noted)									
PARAMETER	SYMBOL	SR 4020	SR 4030	SR 4040	SR 4050	SR 4060	SR 4090	SR 40100	UNIT
		PT	PT	PT	PT	PT	PT	PT	
Maximum repetitive peak reverse voltage	V_{RRM}	20	30	40	50	60	90	100	٧
Maximum RMS voltage	V_{RMS}	14	21	28	35	42	63	70	V
Maximum DC blocking voltage	V_{DC}	20	30	40	50	60	90	100	V
Maximum average forward rectified current	I _{F(AV)}	40					Α		
Peak forward surge current, 8.3 ms single half sine-wave superimposed on rated load	I _{FSM}	400					Α		
Maximum instantaneous forward voltage (Note 1) I _F = 20 A	V _F	0.55 0.70 0.90			90	V			
Maximum reverse current @ rated VR T₁=25 °C		1.0 0.5				.5			
T _J =100 °C	I _R		30		20		-		mA
T _J =125 ℃		-				10			
Typical thermal resistance	$R_{ heta JC}$	1.2			°C/W				
Operating junction temperature range	TJ	- 55 to +125 - 55 to +150				оС			
Storage temperature range	T _{STG}	- 55 to +150					оС		

Note 1: Pulse test with PW=300µs, 1% duty cycle



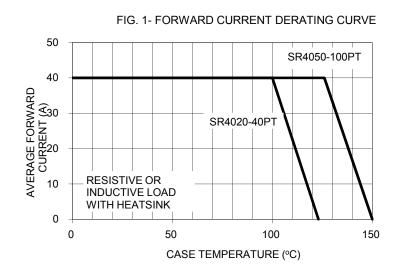
ORDERING INFORMATION						
PART NO.	AEC-Q101 QUALIFIED	PACKING CODE	GREEN COMPOUND CODE	PACKAGE	PACKING	
SR40xxPT (Note 1)	Prefix "H"	C0	Suffix "G"	TO-3P	30 / Tube	

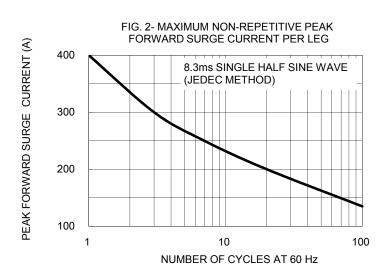
Note 1: "xx" defines voltage from 20V (SR4020PT) to 100V (SR40100PT)

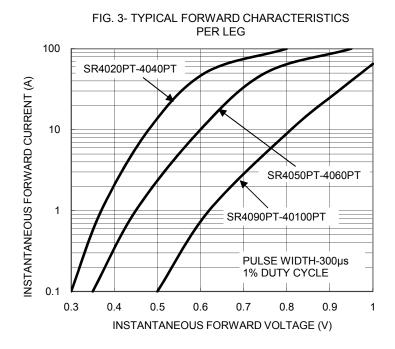
EXAMPLE							
PREFERRED P/N	PART NO.	AEC-Q101 QUALIFIED	PACKING CODE	GREEN COMPOUND CODE	DESCRIPTION		
SR4060PT C0	SR4060PT		C0				
SR4060PT C0G	SR4060PT		C0	G	Green compound		
SR4060PTHC0	SR4060PT	Н	C0		AEC-Q101 qualified		

RATINGS AND CHARACTERISTICS CURVES

(TA=25°C unless otherwise noted)







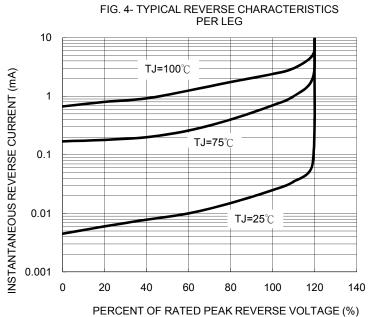




FIG. 5- TYPICAL JUNCTION CAPACITANCE PER LEG

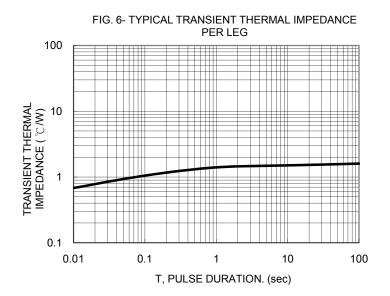
10000

SR4020PT-4040PT

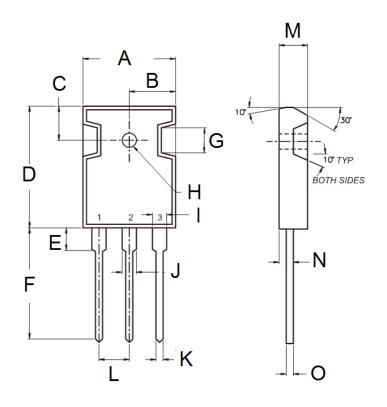
SR4050PT-40100PT

0.1 1 10 100

REVERSE VOLTAGE (V)



PACKAGE OUTLINE DIMENSIONS



DIM.	Unit	(mm)	Unit (inch)		
DIIVI.	Min	Max	Min	Max	
Α	15.90	16.40	0.626	0.646	
В	7.90	8.20	0.311	0.323	
С	5.70	6.20	0.224	0.244	
D	20.80	21.30	0.819	0.839	
E	3.50	4.10	0.138	0.161	
F	19.70	20.20	0.776	0.795	
G	-	4.30	-	0.169	
Н	2.90	3.40	0.114	0.134	
1	1.93	2.18	0.076	0.086	
J	2.97	3.22	0.117	0.127	
K	1.12	1.22	0.044	0.048	
L	5.20	5.70	0.205	0.224	
М	4.90	5.16	0.193	0.203	
Ν	2.70	3.00	0.106	0.118	
0	0.51	0.76	0.020	0.030	

MARKING DIAGRAM



P/N = Marking Code
G = Green Compound
YWW = Date Code

= Factory Code

Document Number: DS_D1309032



Taiwan Semiconductor

Notice

Specifications of the products displayed herein are subject to change without notice. TSC or anyone on its behalf, assumes no responsibility or liability for any errors inaccuracies.

Information contained herein is intended to provide a product description only. No license, express or implied,to any intellectual property rights is granted by this document. Except as provided in TSC's terms and conditions of sale for such products, TSC assumes no liability whatsoever, and disclaims any express or implied warranty, relating to sale and/or use of TSC products including liability or warranties relating to fitness for a particular purpose, merchantability, or infringement of any patent, copyright, or other intellectual property right.

The products shown herein are not designed for use in medical, life-saving, or life-sustaining applications. Customers using or seling these products for use in such applications do so at their own risk and agree to fully indemnify TSC for any damages resulting from such improper use or sale.

Document Number: DS_D1309032 Version: G13