# imall

Chipsmall Limited consists of a professional team with an average of over 10 year of expertise in the distribution of electronic components. Based in Hongkong, we have already established firm and mutual-benefit business relationships with customers from, Europe, America and south Asia, supplying obsolete and hard-to-find components to meet their specific needs.

With the principle of "Quality Parts, Customers Priority, Honest Operation, and Considerate Service", our business mainly focus on the distribution of electronic components. Line cards we deal with include Microchip, ALPS, ROHM, Xilinx, Pulse, ON, Everlight and Freescale. Main products comprise IC, Modules, Potentiometer, IC Socket, Relay, Connector. Our parts cover such applications as commercial, industrial, and automotives areas.

We are looking forward to setting up business relationship with you and hope to provide you with the best service and solution. Let us make a better world for our industry!



## Contact us

Tel: +86-755-8981 8866 Fax: +86-755-8427 6832 Email & Skype: info@chipsmall.com Web: www.chipsmall.com Address: A1208, Overseas Decoration Building, #122 Zhenhua RD., Futian, Shenzhen, China





### **Dual Common Cathode Schottky Rectifier**

#### FEATURES

- Low power loss, high efficiency
- Guardring for overvoltage protection
- High surge current capability
- UL Recognized File # E-326243
- Compliant to RoHS Directive 2011/65/EU and in accordance to WEEE 2002/96/EC
- Halogen-free according to IEC 61249-2-21 definition

#### MECHANICAL DATA

Case: ITO-220AB

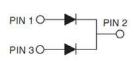
Molding compound, UL flammability classification rating 94V-0 Base P/N with suffix "G" on packing code - halogen-free Base P/N with prefix "H" on packing code - AEC-Q101 qualified **Terminal:** Matte tin plated leads, solderable per JESD22-B102 Meet JESD 201 class 1A whisker test with prefix "H" on packing code meet JESD 201 class 2 whisker test **Polarity:** As marked **Mounting torque:** 5 in-lbs maximum

Weight: 1.7 g (approximately)





ITO-220AB





	SYMBOL	SRF	SRF	SRF	SRF	SRF	SRF	SRF	SRF	RF	
PARAMETER		1620	1630	1640	1650	1660	1690	16100	16150	UNIT	
Maximum repetitive peak reverse voltage	V <sub>RRM</sub>	20	30	40	50	60	90	100	150	V	
Maximum RMS voltage	V <sub>RMS</sub>	14	21	28	35	42	63	70	105	V	
Maximum DC blocking voltage	V <sub>DC</sub>	20	30	40	50	60	90	100	150	V	
Maximum average forward rectified current	I <sub>F(AV)</sub>	16							Α		
Peak forward surge current, 8.3 ms single half sine-wave superimposed on rated load	I <sub>FSM</sub>	200				А					
Maximum instantaneous forward voltage (Note 1) $I_F$ = 8 A	V <sub>F</sub>		0.55		0.	70	0.	90	1.00	V	
Maximum reverse current @ Rated VR T <sub>J</sub> =25 °C		0.5 0.1									
T <sub>J</sub> =100 ℃	I <sub>R</sub>		15		1	0		-		mA	
T <b>」=125</b> ℃		- 5						<b> </b>			
cal thermal resistance R <sub>0JC</sub>		2.5				4		<sup>o</sup> C/W			
Operating junction temperature range	TJ	- 55 to +125 - 55 to +150				°C					
Storage temperature range	T <sub>STG</sub>		- 55 to +150						°C		

Note 1: Pulse test with PW=300µs, 1% duty cycle



Taiwan Semiconductor

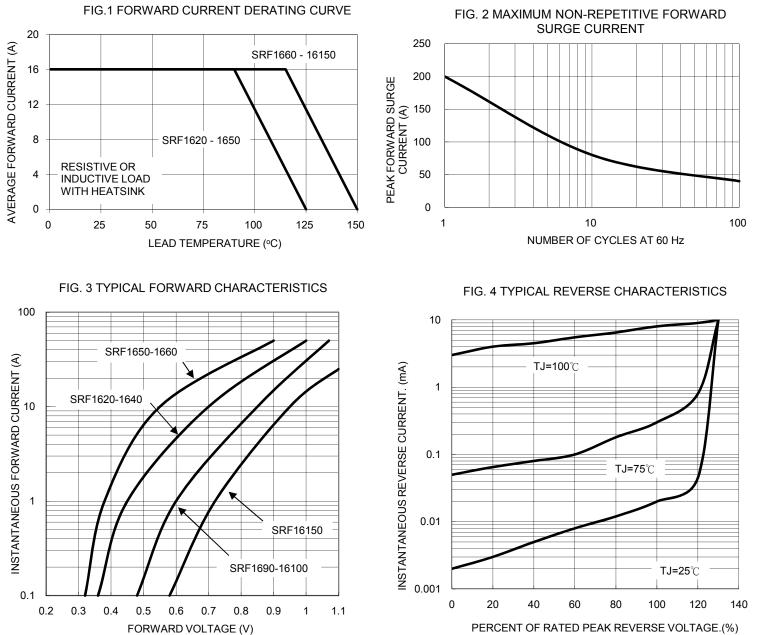
ORDERING INFORMATION						
PART NO.	AEC-Q101	PACKING CODE	GREEN COMPOUND	PACKAGE	PACKING	
	QUALIFIED		CODE			
SRF16xx (Note 1)	Prefix "H"	CO	Suffix "G"	ITO-220AB	50 / Tube	

Note 1: "xx" defines voltage from 20V (SRF1620) to 150V (SRF16150)

EXAMPLE							
PREFERRED P/N	PART NO.	AEC-Q101 QUALIFIED	PACKING CODE	GREEN COMPOUND CODE	DESCRIPTION		
SRF1660 C0	SRF1660		C0				
SRF1660 C0G	SRF1660		C0	G	Green compound		
SRF1660HC0	SRF1660	Н	C0		AEC-Q101 qualified		

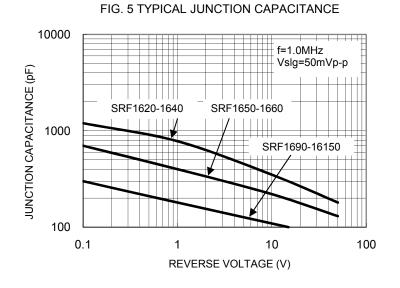
#### **RATINGS AND CHARACTERISTICS CURVES**

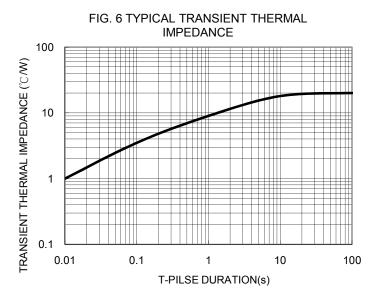
(TA=25°C unless otherwise noted)



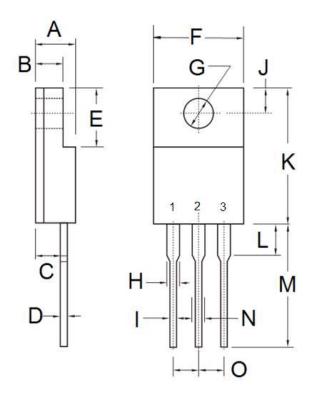


**Taiwan Semiconductor** 





#### PACKAGE OUTLINE DIMENSIONS



P/N

G

F

DIM.	Unit	(mm)	Unit (inch)		
	Min Max		Min	Max	
Α	4.30	4.70	0.169	0.185	
В	2.50	3.16	0.098	0.124	
С	2.30	2.96	0.091	0.117	
D	0.46	0.76	0.018	0.030	
Е	6.30	6.90	0.248	0.272	
F	9.60	10.30	0.378	0.406	
G	3.00	3.40	0.118	0.134	
Н	0.95	1.45	0.037	0.057	
I	0.50	0.90	0.020	0.035	
J	2.40	3.20	0.094	0.126	
K	14.80	15.50	0.583	0.610	
L	-	4.10	-	0.161	
М	12.60	13.80	0.496	0.543	
Ν	-	1.80	-	0.071	
0	2.41	2.67	0.095	0.105	

#### MARKING DIAGRAM



= Specific Device Code

= Green Compound

YWW = Date Code

= Factory Code



Taiwan Semiconductor

#### Notice

Specifications of the products displayed herein are subject to change without notice. TSC or anyone on its behalf, assumes no responsibility or liability for any errors inaccuracies.

Information contained herein is intended to provide a product description only. No license, express or implied, to any intellectual property rights is granted by this document. Except as provided in TSC's terms and conditions of sale for such products, TSC assumes no liability whatsoever, and disclaims any express or implied warranty, relating to sale and/or use of TSC products including liability or warranties relating to fitness for a particular purpose, merchantability, or infringement of any patent, copyright, or other intellectual property right.

The products shown herein are not designed for use in medical, life-saving, or life-sustaining applications. Customers using or seling these products for use in such applications do so at their own risk and agree to fully indemnify TSC for any damages resulting from such improper use or sale.