

Chipsmall Limited consists of a professional team with an average of over 10 year of expertise in the distribution of electronic components. Based in Hongkong, we have already established firm and mutual-benefit business relationships with customers from, Europe, America and south Asia, supplying obsolete and hard-to-find components to meet their specific needs.

With the principle of "Quality Parts, Customers Priority, Honest Operation, and Considerate Service", our business mainly focus on the distribution of electronic components. Line cards we deal with include Microchip, ALPS, ROHM, Xilinx, Pulse, ON, Everlight and Freescale. Main products comprise IC, Modules, Potentiometer, IC Socket, Relay, Connector. Our parts cover such applications as commercial, industrial, and automotives areas.

We are looking forward to setting up business relationship with you and hope to provide you with the best service and solution. Let us make a better world for our industry!



Contact us

Tel: +86-755-8981 8866 Fax: +86-755-8427 6832

Email & Skype: info@chipsmall.com Web: www.chipsmall.com

Address: A1208, Overseas Decoration Building, #122 Zhenhua RD., Futian, Shenzhen, China







BUSSMANN SERIES

SS-5H

300V Subminiature, radial leaded, time-delay fuses



Product description

- Radial leaded, time delay with high breaking capacity
- Designed to IEC60127-3
- Plastic cap and base, flammability UL 94V0
- Protects against harmful overcurrents in primary and secondary applications
- Small rectangular-leaded design utilizes less board space
- High frequency vibration: MIL-STD-202F, Method 201A
- · Halogen free, lead free, RoHS compliant

Applications

Primary and secondary circuit protection:

- · Power supplies
- · Notebooks and laptops
- · Appliances and white goods
- · Lighting ballasts
- · Power adapters
- · Set top boxes
- · LED/LCD televisions and displays
- · Air conditioners
- · Battery chargers

Agency information

- UL Recognition: File E19180, Guide JDYX2/ JDYX8
- VDE: 40031800
- TUV: J50190080
- · CQC: 11012056980
- PSE: JET 1641-31007-1006 (1- 5A); JET 1641-31007-1007 (6.3A)
- KC: SU05011-11001 (1~2.5A); SU05011-11002 (3.15~6.3A)

Ordering

Specify part number and packaging suffix as shown

Part number SS-5H-1A Packaging suffix -AP

Packaging suffixes

250V Version

- -AP (1000 parts Ammo pack, Pitch =12.7mm)
- -BK (200 parts in a polybag, Lead L=4.3 ±0.3mm)
- -BK2 (200 parts in a polybag, Lead L=21 ±3.0mm)

300V Version

- -APH (1000 parts Ammo pack, Pitch =12.7mm)
- -BKH (200 parts in a polybag, Lead L=4.3 ±0.3mm)
- -BK2H (200 parts in a polybag, Lead L=21 ±3.0mm



Electrical characteristics

I <u>.</u>	1.5l min minute	2.1I _n max minute	2.75l _n min ms	2.75l _n max s	4I min ms	4I _n max s	10l _n min ms	10ln max ms
1A - 6.3A	60	2	400	10	150	3	20	150

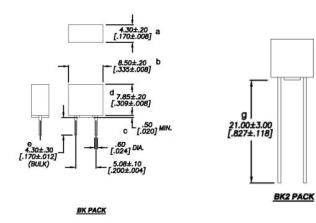
Product specifications

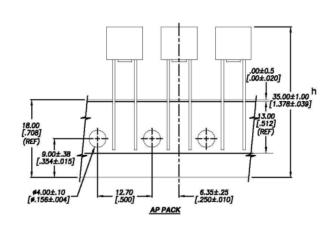
Part number	Voltage rating¹ AC	Interrupting rating at rated voltage (50Hz) AC (amps)	Typical DC cold resistance 2 (m Ω)	Typical melting ³ I ² t (A2s)	Typical voltage drop⁴ (mV)	VDE ¹	TUV ¹	CURUs ¹	CQC1	KC¹	PSE+ JET¹
SS-5H-1A	300	100	78	7.4	94.5	Χ	Χ	Χ	Χ	Χ	Х
SS-5H-1.25A	300	100	57	12.8	87	Χ	Χ	Χ	Χ	Χ	Χ
SS-5H-1.6A	300	100	43	23	79	Χ	Χ	Χ	Χ	Χ	Х
SS-5H-2A	300	100	31.2	29.8	75	Χ	Χ	Χ	Χ	Χ	Х
SS-5H-2.5A	300	100	23.0	40.3	73.5	Χ	Χ	Χ	Χ	Χ	Х
SS-5H-3.15A	300	100	17.5	67	62.5	Χ	Χ	Χ	Χ	Χ	Х
SS-5H-4A	300	100	12	87	60.5	Χ	Χ	Χ	Χ	Χ	Х
SS-5H-5A	300	100	7.35	120	43	Χ	Χ	Χ	Χ	Χ	Х
SS-5H-6.3A	300	100	7.4	176	59	Χ	Χ	Χ	Χ	Χ	Х

CQC and KC-Mark voltage rating only 250Vac. VDE, TUV, cURus and PSE voltage ratings given at both 250Vac and 300Vac

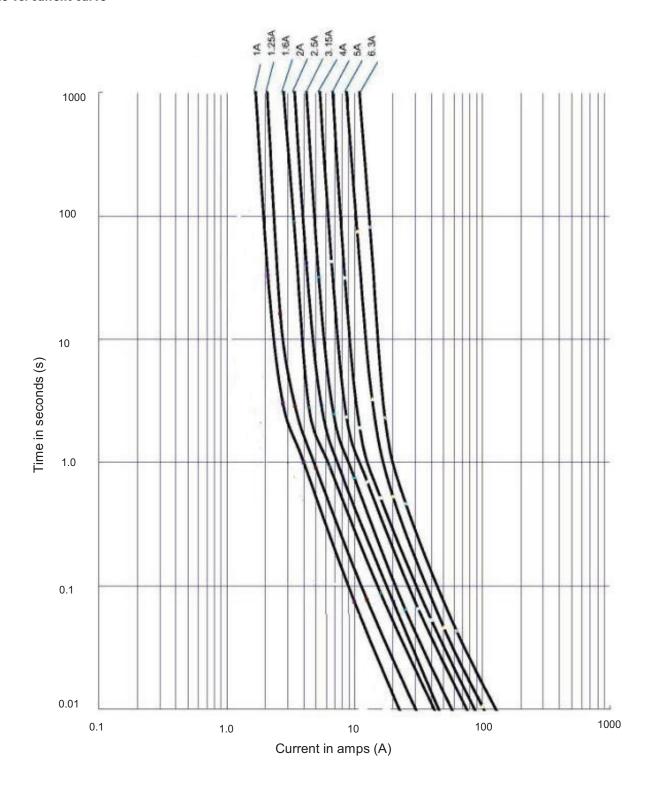
- 2. Typical cold resistance (measured at <10% of rated current)
- 3. I2T value is measured at 10I DC
- 4. Typical voltage drop (voltage drop was measured at 20°C ambient temperature at rated current)

Dimensions and packaging (mm)



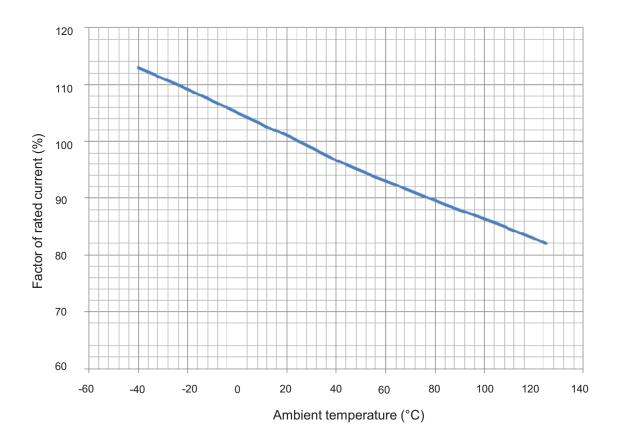


Time vs. current curve



Temperature derating curve

Normal Operating Temperature: 25°C±2°C

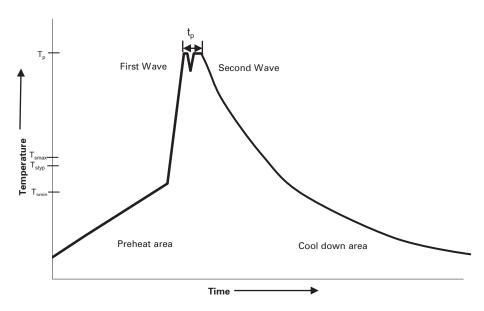


Environmental data

Operating temperature -40°C to 125°C w ith proper correction factor applied
Storage temperature -10°C to 40°C
Solderability-EIA-186-9E Method 9
High Frequency Vibration Test-Withstands 10-55Hz per MIL-STD-202F, Method 201A
Endurance Test-IEC60127-3/4

Wave solder profile

Reflow soldering not recommended



Reference EN 61760-1:2006

Profile Feature		Standard SnPb Solder	Lead (Pb) Free Solder		
Preheat	• Temperature min. (T _{smin})	100°C	100°C		
	• Temperature typ. (T _{styp})	120°C	120°C		
	• Temperature max. (T _{smax})	130°C	130°C		
	Time (T _{smin} to T _{smax}) (t _s)	70 seconds	70 seconds		
Δ preheat to max Temperature		150°C max.	150°C max.		
Peak temperature (Tp)*		235°C – 260°C	250°C – 260°C		
Time at peak temperature (t_p)		10 seconds max 5 seconds max each wave	10 seconds max 5 seconds max each wave		
Ramp-down r	rate	~ 2 K/s min ~3.5 K/s typ ~5 K/s max	~ 2 K/s min ~3.5 K/s typ ~5 K/s max		
Time 25°C to 25°C		4 minutes	4 minutes		

Manual solder

350°C, 4-5 seconds (by soldering iron), generally manual hand soldering is not recommended.

Life Support Policy: Eaton does not authorize the use of any of its products for use in life support devices or systems without the express written approval of an officer of the Company. Life support systems are devices which support or sustain life, and whose failure to perform, when properly used in accordance with instructions for use provided in the labeling, can be reasonably expected to result in significant injury to the user.

Eaton reserves the right, without notice, to change design or construction of any products and to discontinue or limit distribution of any products. Eaton also reserves the right to change or update, without notice, any technical information contained in this bulletin.

Eaton Electronics Division 1000 Eaton Boulevard Cleveland, OH 44122 United States www.eaton.com/elx

© 2015 Eaton All Rights Reserved Printed in USA Publication No. 4416 BU-MC15043 October 2015

