# imall

Chipsmall Limited consists of a professional team with an average of over 10 year of expertise in the distribution of electronic components. Based in Hongkong, we have already established firm and mutual-benefit business relationships with customers from, Europe, America and south Asia, supplying obsolete and hard-to-find components to meet their specific needs.

With the principle of "Quality Parts, Customers Priority, Honest Operation, and Considerate Service", our business mainly focus on the distribution of electronic components. Line cards we deal with include Microchip, ALPS, ROHM, Xilinx, Pulse, ON, Everlight and Freescale. Main products comprise IC, Modules, Potentiometer, IC Socket, Relay, Connector. Our parts cover such applications as commercial, industrial, and automotives areas.

We are looking forward to setting up business relationship with you and hope to provide you with the best service and solution. Let us make a better world for our industry!



# Contact us

Tel: +86-755-8981 8866 Fax: +86-755-8427 6832 Email & Skype: info@chipsmall.com Web: www.chipsmall.com Address: A1208, Overseas Decoration Building, #122 Zhenhua RD., Futian, Shenzhen, China





Is Now Part of



# **ON Semiconductor**®

To learn more about ON Semiconductor, please visit our website at <u>www.onsemi.com</u>

ON Semiconductor and the ON Semiconductor logo are trademarks of Semiconductor Components Industries, LLC dba ON Semiconductor or its subsidiaries in the United States and/or other countries. ON Semiconductor owns the rights to a number of patents, trademarks, copyrights, trade secrets, and other intellectual property. A listing of ON Semiconductor's product/patent coverage may be accessed at www.onsemi.com/site/pdf/Patent-Marking.pdf. ON Semiconductor reserves the right to make changes without further notice to any products herein. ON Semiconductor makes no warranty, representation or guarantee regarding the suitability of its products for any particular purpose, nor does ON Semiconductor assume any liability arising out of the application or use of any product or circuit, and specifically disclaims any and all liability, including without limitation special, consequential or incidental damages. Buyer is responsible for its products and applications using ON Semiconductor dates sheds, regardless of any support or applications information provided by ON Semiconductor. "Typical" parameters which may be provided in ON Semiconductor dates sheds and/or specifications can and do vary in different applications and actual performance may vary over time. All operating parameters, including "Typicals" must be validated for each customer application by customer's technical experts. ON Semiconductor does not convey any license under its patent rights of others. ON Semiconductor products are not designed, intended, or authorized for use on similar classification in a foreign jurisdiction or any devices intended for implantation in the human body. Should Buyer purchase or use ON Semiconductor and its officers, employees, subsidiaries, affliates, and distributors harmless against all claims, costs, damages, and expenses, and reasonable attorney fees arising out or i, directly or indirectly, any claim of personal injury or death associated with such unintended or unauthorized use, even if such claim alleges that ON Semiconduc

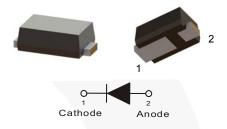
February 2017



## SS13HE - SS16HE 1 A, 30 V - 60 V Surface Mount Schottky Barrier Rectifiers

#### Features

- Very Low Profile Typical Height of 0.68 mm
- Low Power Loss, High Efficiency
- Moisture Sensitivity Level 1 per J-STD-020
- UL Flammability 94V-0 Classification
- RoHS Compliant / Green Mold Compound
- Industrial Devices Qualified Per AEC-Q101 Rev. C Standards
  \* see authorized use policy



#### **Ordering Information**

Part Number	Top Mark	Package	Packing Method
SS13HE	1A	SOD-323HE	Tape and Reel
SS14HE	1B	SOD-323HE	Tape and Reel
SS16HE	1C	SOD-323HE	Tape and Reel

### Absolute Maximum Ratings

Stresses exceeding the absolute maximum ratings may damage the device. The device may not function or be operable above the recommended operating conditions and stressing the parts to these levels is not recommended. In addition, extended exposure to stresses above the recommended operating conditions may affect device reliability. The absolute maximum ratings are stress ratings only. Values are at  $T_A = 25^{\circ}$ C unless otherwise noted.

Symbol	Parameter		Unit		
	Falameter	SS13HE	SS14HE	SS16HE	Unit
V <sub>RRM</sub>	Maximum Repetitive Peak Reverse Voltage	30	40	60	V
V <sub>R</sub>	Reverse Voltage	30	40	60	V
I <sub>F(AV)</sub>	Maximum Average Forward Rectified Current	1		A	
I <sub>FSM</sub>	Peak Forward Surge Current, 8.3 ms Single Half Sine-Wave Superimposed on Rated Load	25		A	
TJ	Operating Junction Temperature Range	-55 to +150		°C	
T <sub>STG</sub>	Storage Temperature Range	-55 to +150			°C

www.fairchildsemi.com

### Thermal Characteristics<sup>(1)</sup>

Values are at  $T_A = 25^{\circ}C$  unless otherwise noted.

Symbol	Parameter	Value	Unit
ΨJL	Junction to Lead Thermal Resistance Thermocouple Soldered to Cathode	21	°C/W
$R_{ ext{ heta}JA}$	Junction to Ambient Thermal Resistance (1)	199	°C/W

Note 1: Per JESD51-3 Recommended Thermal Test Board. Device mounted on FR-4 PCB, board size = 76.2mm x 114.3mm

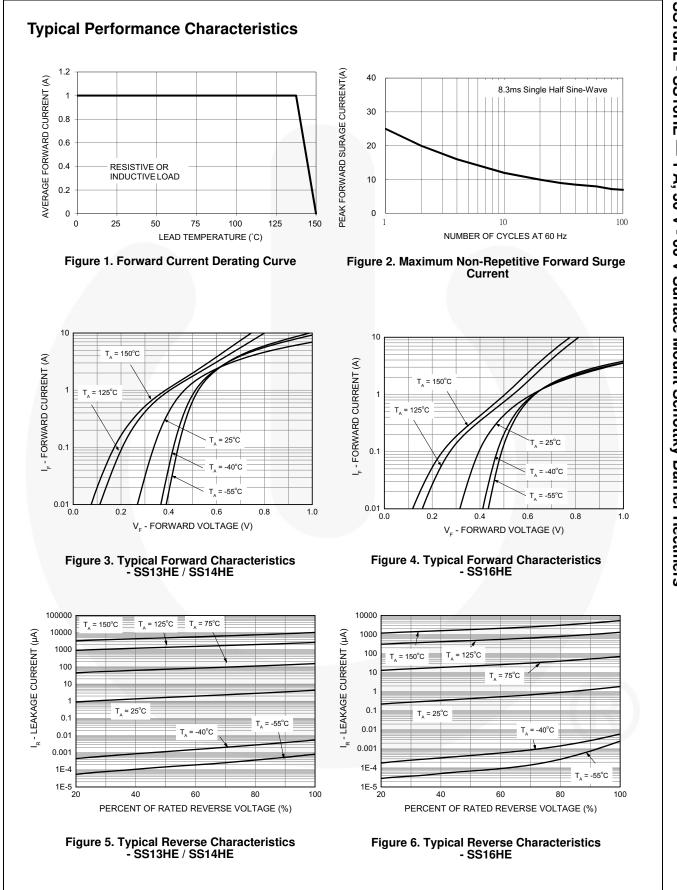
### **Electrical Characteristics**

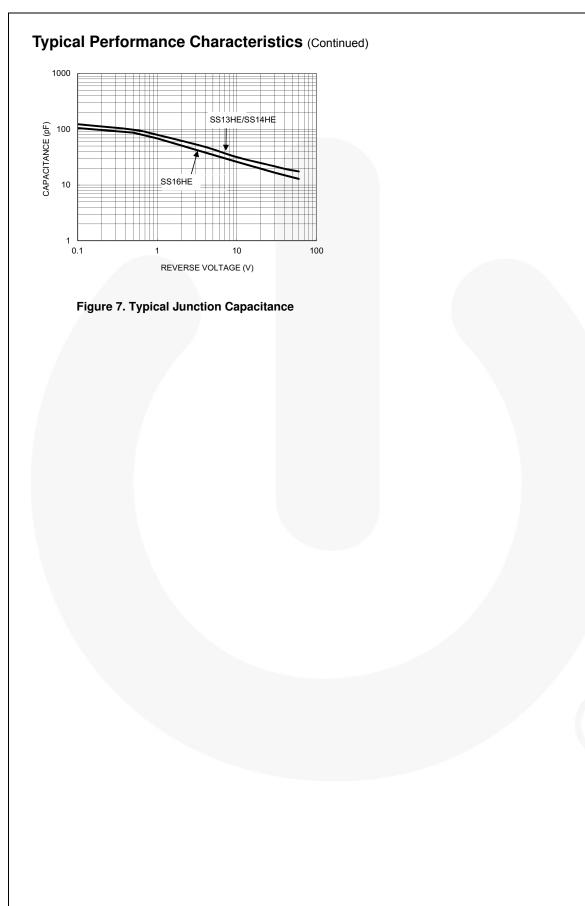
Values are at  $T_A = 25^{\circ}C$  unless otherwise noted.

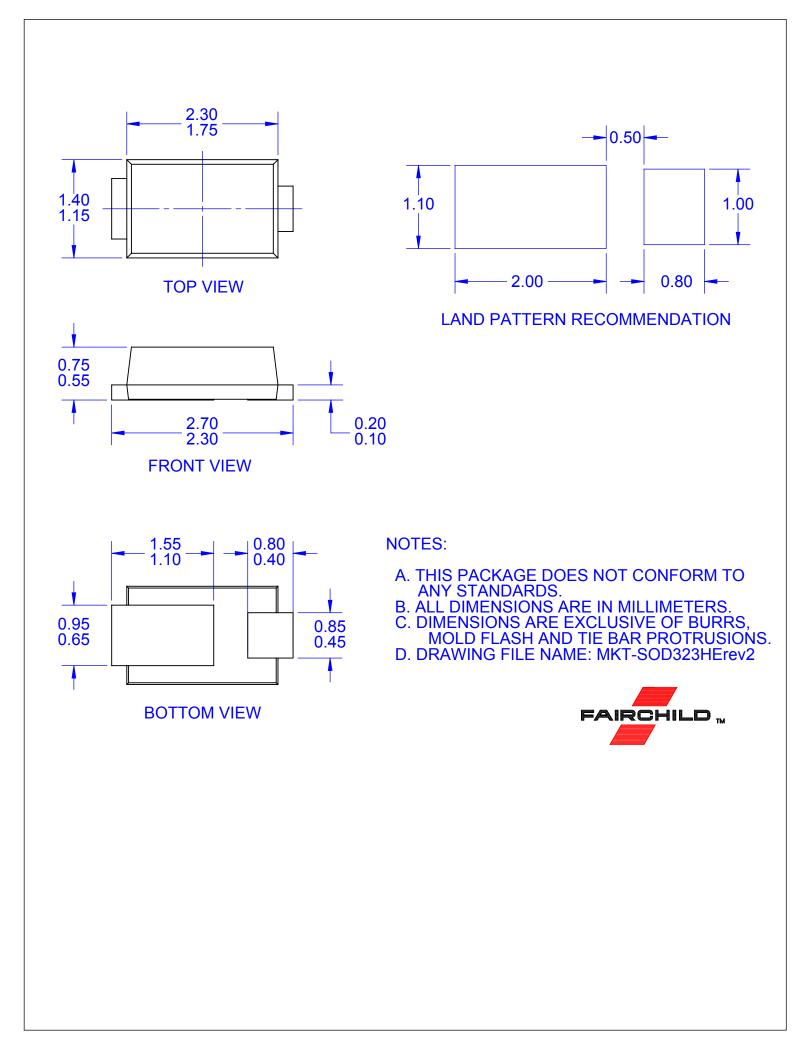
Symbol	Parameter	Conditions		Min.	Тур.	Max.	Unit
V <sub>F</sub>	Instantaneous Forward Voltage <sup>(2)</sup>	I <sub>F</sub> = 0.5 A, T <sub>J</sub> = 25°C	SS13HE SS14HE		0.41		V
		I <sub>F</sub> = 0.5 A, T <sub>J</sub> = 125°C			0.31		
		I <sub>F</sub> = 1.0 A, T <sub>J</sub> = 25°C			0.46	0.55	
		I <sub>F</sub> = 1.0 A, T <sub>J</sub> = 125°C			0.40	0.50	
		I <sub>F</sub> = 0.5 A, T <sub>J</sub> = 25°C	SS16HE		0.51		
		I <sub>F</sub> = 0.5 A, T <sub>J</sub> = 125°C			0.45		
		I <sub>F</sub> = 1.0 A, T <sub>J</sub> = 25°C			0.61	0.68	
		I <sub>F</sub> = 1.0 A, T <sub>J</sub> = 125°C			0.54	0.60	
I <sub>R</sub>	Reverse Current at Rated V <sub>R</sub>	T <sub>J</sub> = 25°C	SS13HE SS14HE		5.0	50	μA
		T <sub>J</sub> = 125°C			3.0	10	mA
		T <sub>J</sub> = 25°C	SS16HE		2.0	50	μA
		T <sub>J</sub> = 125°C			1.5	10	mA
T <sub>rr</sub>	Reverse Recovery Time	I <sub>F</sub> = 0.5 A, I <sub>R</sub> = 1.0 A,	SS13HE SS14HE		5.6		ns
		I <sub>rr</sub> = 0.25 A	SS16HE		8.3		
С <sup>ј</sup>	Junction Capacitance	V <sub>R</sub> = 4.0 V, f = 1 MHz	SS13HE SS14HE		55		pF
			SS16HE		43		

#### Note:

2. Pulse test with PW = 300  $\mu$ s, 1% duty cycle.







ON Semiconductor and are trademarks of Semiconductor Components Industries, LLC dba ON Semiconductor or its subsidiaries in the United States and/or other countries. ON Semiconductor owns the rights to a number of patents, trademarks, copyrights, trade secrets, and other intellectual property. A listing of ON Semiconductor's product/patent coverage may be accessed at <u>www.onsemi.com/site/pdf/Patent-Marking.pdf</u>. ON Semiconductor reserves the right to make changes without further notice to any products herein. ON Semiconductor makes no warranty, representation or guarantee regarding the suitability of its products for any particular purpose, nor does ON Semiconductor assume any liability arising out of the application or use of any product or circuit, and specifically disclaims any and all liability, including without limitation special, consequential or incidental damages. Buyer is responsible for its products and applications using ON Semiconductor products, including compliance with all laws, regulations and safety requirements or standards, regardless of any support or applications information provided by ON Semiconductor. "Typical" parameters which may be provided in ON Semiconductor data sheets and/or specifications can and do vary in different applications and actual performance may vary over time. All operating parameters, including "Typicals" must be validated for each customer application by customer's technical experts. ON Semiconductor does not convey any license under its patent rights of others. ON Semiconductor products are not designed, intended, or authorized for use as a critical component in life support systems or any FDA Class 3 medical devices or medical devices with a same or similar classification in a foreign jurisdiction or any devices intended for implantation in the human body. Should Buyer purchase or use ON Semiconductor has against all claims, costs, damages, and expenses, and reasonable attorney fees arising out of, directly or indirectly, any claim of personal injury or death ass

#### PUBLICATION ORDERING INFORMATION

#### LITERATURE FULFILLMENT:

Literature Distribution Center for ON Semiconductor 19521 E. 32nd Pkwy, Aurora, Colorado 80011 USA Phone: 303-675-2175 or 800-344-3860 Toll Free USA/Canada Fax: 303-675-2176 or 800-344-3867 Toll Free USA/Canada Email: orderlit@onsemi.com N. American Technical Support: 800–282–9855 Toll Free USA/Canada Europe, Middle East and Africa Technical Support: Phone: 421 33 790 2910

Japan Customer Focus Center Phone: 81-3-5817-1050 ON Semiconductor Website: www.onsemi.com

Order Literature: http://www.onsemi.com/orderlit

For additional information, please contact your local Sales Representative

© Semiconductor Components Industries, LLC