imall

Chipsmall Limited consists of a professional team with an average of over 10 year of expertise in the distribution of electronic components. Based in Hongkong, we have already established firm and mutual-benefit business relationships with customers from, Europe, America and south Asia, supplying obsolete and hard-to-find components to meet their specific needs.

With the principle of "Quality Parts, Customers Priority, Honest Operation, and Considerate Service", our business mainly focus on the distribution of electronic components. Line cards we deal with include Microchip, ALPS, ROHM, Xilinx, Pulse, ON, Everlight and Freescale. Main products comprise IC, Modules, Potentiometer, IC Socket, Relay, Connector. Our parts cover such applications as commercial, industrial, and automotives areas.

We are looking forward to setting up business relationship with you and hope to provide you with the best service and solution. Let us make a better world for our industry!



Contact us

Tel: +86-755-8981 8866 Fax: +86-755-8427 6832 Email & Skype: info@chipsmall.com Web: www.chipsmall.com Address: A1208, Overseas Decoration Building, #122 Zhenhua RD., Futian, Shenzhen, China



TOSHIBA Field Effect Transistor Silicon P Channel MOS Type(U-MOSVI)

SSM6J501NU

Power Management Switch Applications

- 1.5V drive
- Low ON-resistance: $R_{DS(ON)}$ = 43.0 m Ω (max) (@V_{GS} = -1.5 V)
 - $\mathsf{R}_{\mathsf{DS}(\mathsf{ON})}$ = 26.5 m Ω (max) (@V_{\mathsf{GS}} = -1.8 V)
 - $R_{DS(ON)}$ = 19.0 m Ω (max) (@V_{GS} = -2.5 V)
 - $R_{DS(ON)}$ = 15.3 m Ω (max) (@V_{GS} = -4.5 V)

Absolute Maximum Ratings (Ta = 25°C)

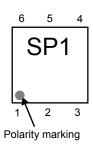
Charac	teristics	Symbol	Rating	Unit	
Drain-Source voltag	ge	V _{DSS}	-20	V	
Gate-Source voltage		V _{GSS}	±8	V	
Drain current	DC	۱ _D	-10	А	
	Pulse	I _{DP} (Note 1)	-30	~	
Power dissipation		P _D (Note 2)	1	w	
		t≦10s	2	vv	
Channel temperature		T _{ch}	150	°C	
Storage temperature		T _{stg}	–55 to 150	°C	

Note: Using continuously under heavy loads (e.g. the application of high temperature/current/voltage and the significant change in temperature, etc.) may cause this product to decrease in the reliability significantly even if the operating conditions (i.e. operating temperature/current/voltage, etc.) are within the absolute maximum ratings.

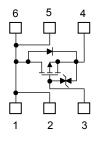
Please design the appropriate reliability upon reviewing the Toshiba Semiconductor Reliability Handbook ("Handling Precautions"/"Derating Concept and Methods") and individual reliability data (i.e. reliability test report and estimated failure rate, etc).

- Note 1: The pulse width limited by max channel temperature.
- Note 2: Mounted on an FR4 board. $(25.4 \text{ mm} \times 25.4 \text{ mm} \times 1.6 \text{ mm}, \text{Cu Pad: 645 mm}^2)$

Marking(Top View)



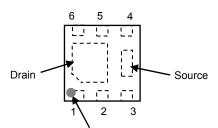




AB ģ 0.00 0.86 0.075⊕0.05@A **∲**0.05 (M) A B 0.95 ±0.075 BOTTOM VIEW 1,2,5,6: Drain 3: Gate 4: Source UDFN6B JEDEC JEITA TOSHIBA 2-2AA1A

Weight: 8.5 mg (typ.)

Pin Condition(Top View)



Polarity marking (on the top) *Electrodes : on the bottom

Start of commercial production 2010-11

Unit: mm

Electrical Characteristics (Ta = 25°C)

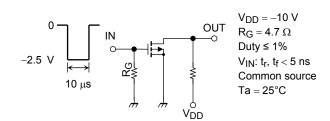
Chara	acteristic	Symbol	Test Conditions		Min	Тур.	Max	Unit
Drain Source breakdown veltage		V (BR) DSS	$I_{D} = -1 \text{ mA}, V_{GS} = 0 \text{ V}$		-20		_	V
Drain-Source breakdown voltage		V (BR) DSX	I _D = -1 mA, V _{GS} = 5 V	-15		_	v	
Drain cut-off curre	nt	IDSS	$V_{DS} = -20 V, V_{GS} = 0 V$		_		-1	μA
Gate leakage curr	ent	I _{GSS}	$V_{GS} = \pm 8 \text{ V}, \text{ V}_{DS} = 0 \text{ V}$		_		±1	μA
Gate threshold vo	Itage	V _{th}	$V_{DS} = -3 V, I_D = -1 mA$		-0.3		-1.0	V
Forward transfer a	admittance	Y _{fs}	$V_{DS} = -3 V, I_D = -2.0 A$	(Note 3)	11	22	_	S
			$I_D = -4.0 \text{ A}, \text{ V}_{GS} = -4.5 \text{ V}$	(Note 3)	_	12	15.3	
Drain–source ON-resistance		R _{DS (ON)}	$I_D = -4.0 \text{ A}, \text{ V}_{GS} = -2.5 \text{ V}$	(Note 3)	_	14	19	mΩ
			$I_D = -4.0 \text{ A}, \text{ V}_{GS} = -1.8 \text{ V}$	(Note 3)	_	17	26.5	
			$I_D = -2.0 \text{ A}, \text{ V}_{GS} = -1.5 \text{ V}$	(Note 3)	_	20	43	
Input capacitance		C _{iss}			_	2600	_	
Output capacitance		C _{oss}	V _{DS} = -10 V, V _{GS} = 0 V, f = 1 MHz		_	290	_	pF
Reverse transfer capacitance		C _{rss}		_	280	_		
Total Gate Charge		Qg			_	29.9	_	
Gate-Source Charge		Q _{gs1}	$V_{DD} = -10 \text{ V}, \text{ I}_{D} = -10 \text{ A}$		_	3.0	_	nC
Gate-Drain Charge		Q _{gd}	V _{GS} = -4.5 V		_	5.6	_	
Switching time	Turn-on time	t _{on}	$V_{DD} = -10 \text{ V}, \text{ I}_{D} = -2.0 \text{ A},$		_	45.2	_	
	Turn-off time	t _{off}	V_{GS} = 0 to -2.5 V, R_{G} = 4.7 Ω		_	201	_	ns
Drain-Source forward voltage		V _{DSF}	$I_D = 4 \text{ A}, \text{ V}_{GS} = 0 \text{ V} \qquad (\text{Note 3})$		_	0.70	1.1	V

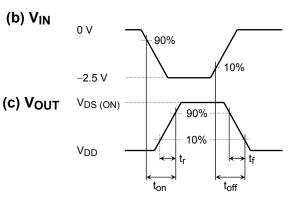
Note 3: Pulse test

Note 4: If a forward bias is applied between gate and source, this device enters V(BR)DSX mode. Note that the drain-source breakdown voltage is lowered in this mode

Switching Time Test Circuit

(a) Test circuit





Precaution

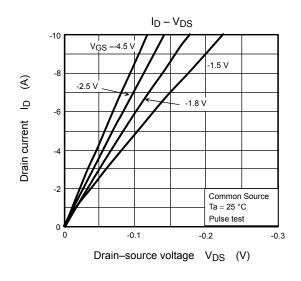
Let V_{th} be the voltage applied between gate and source that causes the drain current (I_D) to be low (-1 mA for the SSM6J501NU). Then, for normal switching operation, $V_{GS(on)}$ must be higher than V_{th} , and $V_{GS(off)}$ must be lower than V_{th} . This relationship can be expressed as: $V_{GS(off)} < V_{th} < V_{GS(on)}$.

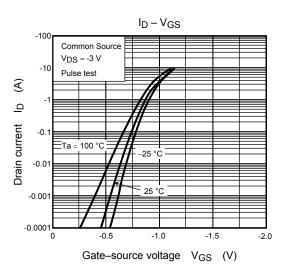
Take this into consideration when using the device.

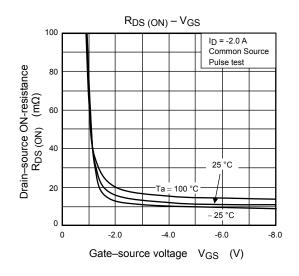
Handling Precaution

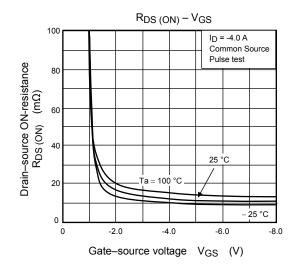
When handling individual devices that are not yet mounted on a circuit board, make sure that the environment is protected against electrostatic discharge. Operators should wear antistatic clothing, and containers and other objects that come into direct contact with devices should be made of antistatic materials.

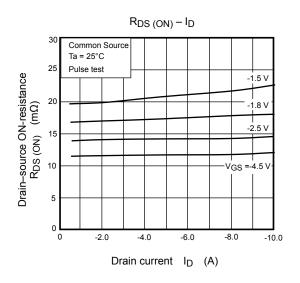
Thermal resistance $R_{th (ch-a)}$ and power dissipation P_D vary depending on board material, board area, board thickness and pad area. When using this device, please take heat dissipation into consideration

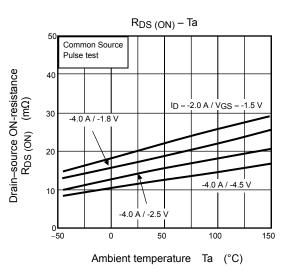


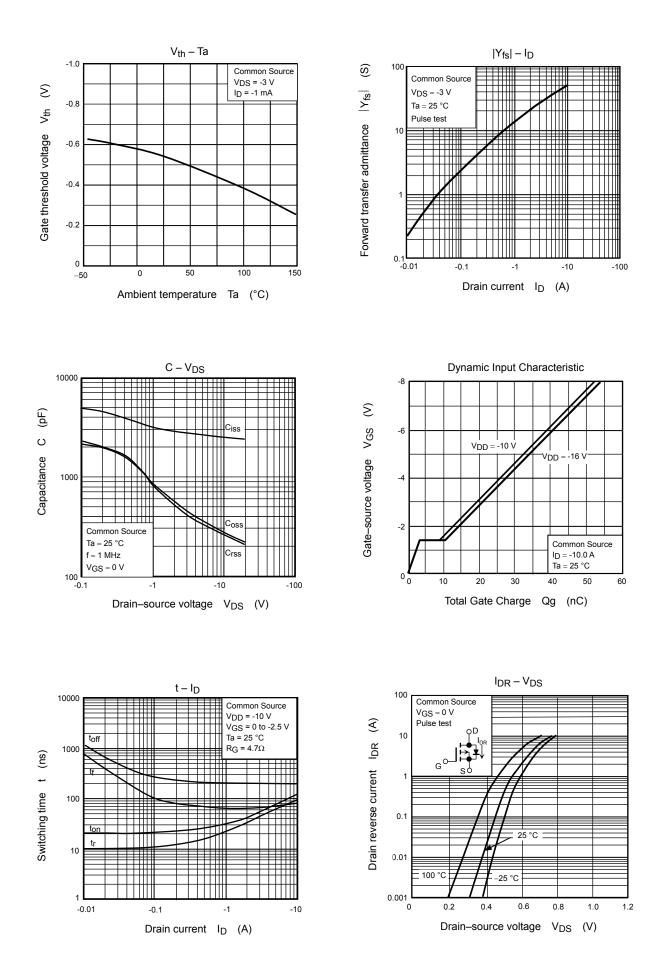




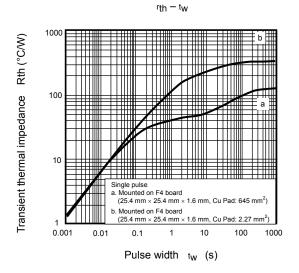


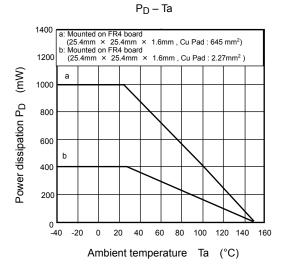






SSM6J501NU





2014-03-01

RESTRICTIONS ON PRODUCT USE

- Toshiba Corporation, and its subsidiaries and affiliates (collectively "TOSHIBA"), reserve the right to make changes to the information in this document, and related hardware, software and systems (collectively "Product") without notice.
- This document and any information herein may not be reproduced without prior written permission from TOSHIBA. Even with TOSHIBA's written permission, reproduction is permissible only if reproduction is without alteration/omission.
- Though TOSHIBA works continually to improve Product's quality and reliability, Product can malfunction or fail. Customers are responsible for complying with safety standards and for providing adequate designs and safeguards for their hardware, software and systems which minimize risk and avoid situations in which a malfunction or failure of Product could cause loss of human life, bodily injury or damage to property, including data loss or corruption. Before customers use the Product, create designs including the Product, or incorporate the Product into their own applications, customers must also refer to and comply with (a) the latest versions of all relevant TOSHIBA information, including without limitation, this document, the specifications, the data sheets and application notes for Product and the precautions and conditions set forth in the "TOSHIBA Semiconductor Reliability Handbook" and (b) the instructions for the application with which the Product will be used with or for. Customers are solely responsible for all aspects of their own product design or applications, including but not limited to (a) determining the appropriateness of the use of this Product in such design or applications; (b) evaluating and determining the applicability of any information contained in this document, or in charts, diagrams, programs, algorithms, sample application circuits, or any other referenced documents; and (c) validating all operating parameters for such designs and applications. TOSHIBA ASSUMES NO LIABILITY FOR CUSTOMERS' PRODUCT DESIGN OR APPLICATIONS.
- PRODUCT IS NEITHER INTENDED NOR WARRANTED FOR USE IN EQUIPMENTS OR SYSTEMS THAT REQUIRE EXTRAORDINARILY HIGH LEVELS OF QUALITY AND/OR RELIABILITY, AND/OR A MALFUNCTION OR FAILURE OF WHICH MAY CAUSE LOSS OF HUMAN LIFE, BODILY INJURY, SERIOUS PROPERTY DAMAGE AND/OR SERIOUS PUBLIC IMPACT ("UNINTENDED USE"). Except for specific applications as expressly stated in this document, Unintended Use includes, without limitation, equipment used in nuclear facilities, equipment used in the aerospace industry, medical equipment, equipment used for automobiles, trains, ships and other transportation, traffic signaling equipment, equipment used to control combustions or explosions, safety devices, elevators and escalators, devices related to electric power, and equipment used in finance-related fields. IF YOU USE PRODUCT FOR UNINTENDED USE, TOSHIBA ASSUMES NO LIABILITY FOR PRODUCT. For details, please contact your TOSHIBA sales representative.
- Do not disassemble, analyze, reverse-engineer, alter, modify, translate or copy Product, whether in whole or in part.
- Product shall not be used for or incorporated into any products or systems whose manufacture, use, or sale is prohibited under any
 applicable laws or regulations.
- The information contained herein is presented only as guidance for Product use. No responsibility is assumed by TOSHIBA for any infringement of patents or any other intellectual property rights of third parties that may result from the use of Product. No license to any intellectual property right is granted by this document, whether express or implied, by estoppel or otherwise.
- ABSENT A WRITTEN SIGNED AGREEMENT, EXCEPT AS PROVIDED IN THE RELEVANT TERMS AND CONDITIONS OF SALE FOR PRODUCT, AND TO THE MAXIMUM EXTENT ALLOWABLE BY LAW, TOSHIBA (1) ASSUMES NO LIABILITY WHATSOEVER, INCLUDING WITHOUT LIMITATION, INDIRECT, CONSEQUENTIAL, SPECIAL, OR INCIDENTAL DAMAGES OR LOSS, INCLUDING WITHOUT LIMITATION, LOSS OF PROFITS, LOSS OF OPPORTUNITIES, BUSINESS INTERRUPTION AND LOSS OF DATA, AND (2) DISCLAIMS ANY AND ALL EXPRESS OR IMPLIED WARRANTIES AND CONDITIONS RELATED TO SALE, USE OF PRODUCT, OR INFORMATION, INCLUDING WARRANTIES OR CONDITIONS OF MERCHANTABILITY, FITNESS FOR A PARTICULAR PURPOSE, ACCURACY OF INFORMATION, OR NONINFRINGEMENT.
- Do not use or otherwise make available Product or related software or technology for any military purposes, including without
 limitation, for the design, development, use, stockpiling or manufacturing of nuclear, chemical, or biological weapons or missile
 technology products (mass destruction weapons). Product and related software and technology may be controlled under the
 applicable export laws and regulations including, without limitation, the Japanese Foreign Exchange and Foreign Trade Law and the
 U.S. Export Administration Regulations. Export and re-export of Product or related software or technology are strictly prohibited
 except in compliance with all applicable export laws and regulations.
- Please contact your TOSHIBA sales representative for details as to environmental matters such as the RoHS compatibility of Product. Please use Product in compliance with all applicable laws and regulations that regulate the inclusion or use of controlled substances, including without limitation, the EU RoHS Directive. TOSHIBA ASSUMES NO LIABILITY FOR DAMAGES OR LOSSES OCCURRING AS A RESULT OF NONCOMPLIANCE WITH APPLICABLE LAWS AND REGULATIONS.