

Chipsmall Limited consists of a professional team with an average of over 10 year of expertise in the distribution of electronic components. Based in Hongkong, we have already established firm and mutual-benefit business relationships with customers from, Europe, America and south Asia, supplying obsolete and hard-to-find components to meet their specific needs.

With the principle of "Quality Parts, Customers Priority, Honest Operation, and Considerate Service", our business mainly focus on the distribution of electronic components. Line cards we deal with include Microchip, ALPS, ROHM, Xilinx, Pulse, ON, Everlight and Freescale. Main products comprise IC, Modules, Potentiometer, IC Socket, Relay, Connector. Our parts cover such applications as commercial, industrial, and automotives areas.

We are looking forward to setting up business relationship with you and hope to provide you with the best service and solution. Let us make a better world for our industry!



Contact us

Tel: +86-755-8981 8866 Fax: +86-755-8427 6832

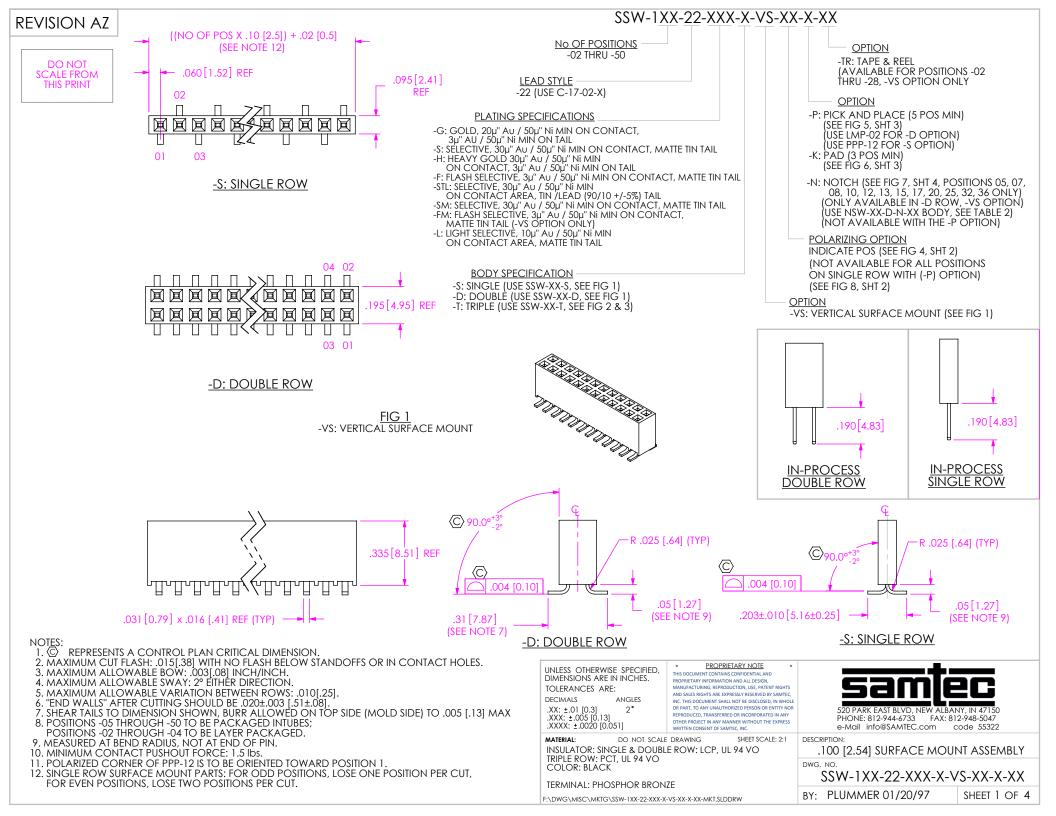
Email & Skype: info@chipsmall.com Web: www.chipsmall.com

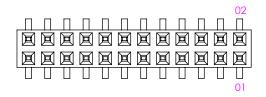
Address: A1208, Overseas Decoration Building, #122 Zhenhua RD., Futian, Shenzhen, China

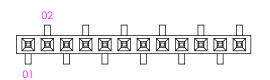


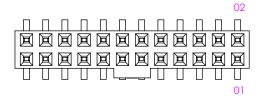












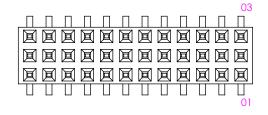
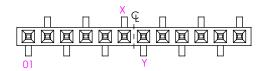
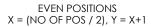
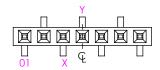


FIG 4
POLARIZATION LOCATION
INSERT PK-15-N INTO SPECIFIED POS AND BREAK OFF TAB







ODD POSITIONS X = ((NO OF POS - 1) / 2), Y = X+1

PROPRIETARY NOTE

THIS DOCUMENT CONTAINS CONFIDENTIAL AND PROPRETERS INFORMATION AND ALL DESIGN, MANUFACTURING, REPRODUCTION, USE, PATENT RIGHTS AND SALES RIGHTS ARE EXPRESSLY RESERVED BY SAMTEC, INC. THIS DOCUMENT SHALL NOT BE DISCLOSED, IN WHOLE OR PART, TO ANY UNAUTHORIZED PERSON OR ENTITY NOR PERPODUCED, TRANSFERRED OR INCORPORATED IN ANY OTHER PROJECT IN ANY MANNER WITHOUT THE EXPRESS WRITTEN CONSENT OF SAMTEC, IN

Sam lec

520 PARK EAST BLVD, NEW ALBANY, IN 47150 PHONE: 812-944-6733 FAX: 812-948-5047 e-Mail info@SAMTEC.com code 55322

DO NOT SCALE DRAWING

SHEET SCALE: 2:1

DESCRIPTION

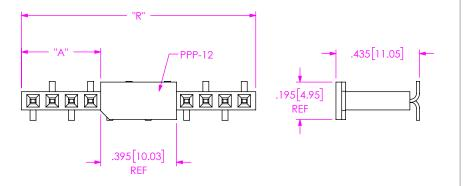
.100 [2.54] SURFACE MOUNT ASSEMBLY

G. NO.

SSW-1XX-22-XXX-X-VS-XX-XX

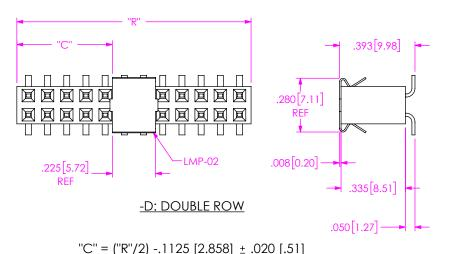
BY: PLUMMER 01/20/97 SHEET 2 OF 4

REVISION AZ



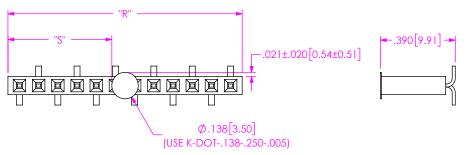
-S: SINGLE ROW (SEE NOTE 11)

FOR ODD: "A" = ("R"/2) -.2475 [6.287] \pm .020 [.51] FOR EVEN: "A" = ("R"/2) -.1975 [5.027] \pm .020 [.51]



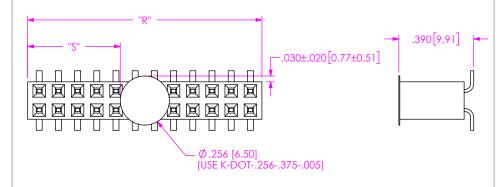
 $C = (R/2) - .1125 [2.656] \pm .020 [.51]$

FIG 5 -P: PICK & PLACE PAD OPTION



-S: SINGLE ROW

NOTE: "R" = USED MEASURED DIMENSION (REF) "S" = {("R" / 2 - .069 [1.75]) ± .020 [.51]



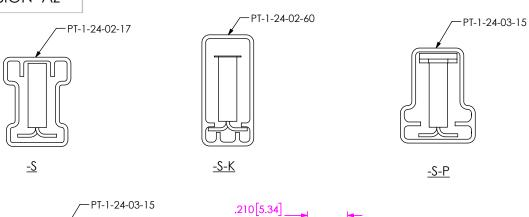
-D: DOUBLE ROW

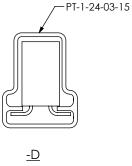
NOTE: "R" = USED MEASURED DIMENSION (REF) "S" = {("R" / 2 - .128 [3.25]) ± .020 [.51]

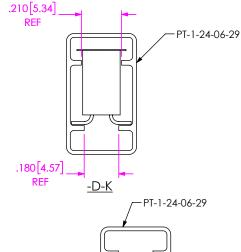
<u>FIG 6</u> -K: PAD OPTION

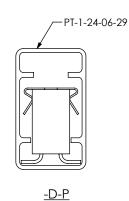
F:\DWG\MISC\MKTG\SSW-1XX-22-XXX-X-VS-XX-X-XX-MKT.SLDDRW PROPRIETARY NOTE THIS DOCUMENT CONTAINS CONFIDENTIAL AND PROPRIETARY INFORMATION AND ALL DESIGN, MANUFACTURING REPRODUCTION USE PATENT RIGHTS AND SALES RIGHTS ARE EXPRESSLY RESERVED BY SAMTEC, INC. THIS DOCUMENT SHALL NOT BE DISCLOSED, IN WHOLE OR PART, TO ANY UNAUTHORIZED PERSON OR ENTITY NOR 520 PARK EAST BLVD, NEW ALBANY, IN 47150 REPRODUCED, TRANSFERRED OR INCORPORATED IN ANY OTHER PROJECT IN ANY MANNER WITHOUT THE EXPRESS PHONE: 812-944-6733 FAX: 812-948-5047 WRITTEN CONSENT OF SAMTEC, INC. e-Mail info@SAMTEC.com DESCRIPTION: DO NOT SCALE DRAWING .100 [2.54] SURFACE MOUNT ASSEMBLY DWG. NO. SHEET SCALE: 2:1 SSW-1XX-22-XXX-X-VS-XX-X-XX BY: PLUMMER 01/20/97 SHEET 3 OF 4

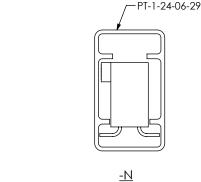
REVISION AZ











PACKAGING VIEWS

TABLE 1 (SEE NOTE 8)		
ROW	TUBE	PLUG
-S	PT-1-24-02-17	TP-09
-D	PT-1-24-03-15	TP-03
-D-P	PT-1-24-06-29	TP-03
-S-P	PT-1-24-03-15	TP-03
-D-K	PT-1-24-06-29	TP-03
-s-K	PT-1-24-02-60	TP-03
-N	PT-1-24-06-29	TP-03

TABLE 2		
POS PER ROW	NSW-XX-D-N-XX	
5	NSW-47-D-N-05	
7	NSW-47-D-N-07	
8	NSW-44-D-N-08	
10	NSW-43-D-N-10	
12	NSW-38-D-N-12	
13	NSW-41-D-N-13	
15	NSW-47-D-N-15	
17	NSW-35-D-N-17	
20	NSW-20-D-N	
25	NSW-25-D-N	
32	NSW-32-D-N	
36	NSW-36-D-N	

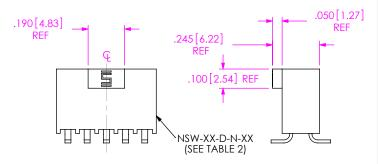


FIG 7 NOTCH OPTION DIFFERENT AS SHOWN, OTHERWISE SAME AS FIG 1

THIS DOCUMENT CONTAINS CONFIDENTIAL AND PROPRIETARY INFORMATION AND ALL DESIGN, MANUFACTURING, REPRODUCTION, USE, PATENT RIGHTS AND SALES RIGHTS ARE EXPRESSLY RESERVED BY SAMPEC, INC. THIS DOCUMENT SHALL NOT BE DISCLOSED, IN WHOLE OR PART, TO ARY UNAUTHORIZED PERSON OR ENTITY NOR REPRODUCED, TRANSFERRE DR INCOPPORATED IN ANY OTHER PROJECT IN ANY MANNER WITHOUT THE EXPRESS WRITTEN CORSENT OF SAMPEC.



520 PARK EAST BLVD, NEW ALBANY, IN 47150 PHONE: 812-944-6733 FAX: 812-948-5047 e-Mail info@SAMTEC.com code 55322

DO NOT SCALE DRAWING

SHEET SCALE: 2:1

DESCRIPTION:

.100 [2.54] SURFACE MOUNT ASSEMBLY

VG NO

SSW-1XX-22-XXX-X-VS-XX-X-XX

BY: PLUMMER 01/20/97 SHEET 4 OF 4