

Chipsmall Limited consists of a professional team with an average of over 10 year of expertise in the distribution of electronic components. Based in Hongkong, we have already established firm and mutual-benefit business relationships with customers from, Europe, America and south Asia, supplying obsolete and hard-to-find components to meet their specific needs.

With the principle of "Quality Parts, Customers Priority, Honest Operation, and Considerate Service", our business mainly focus on the distribution of electronic components. Line cards we deal with include Microchip, ALPS, ROHM, Xilinx, Pulse, ON, Everlight and Freescale. Main products comprise IC, Modules, Potentiometer, IC Socket, Relay, Connector. Our parts cover such applications as commercial, industrial, and automotives areas.

We are looking forward to setting up business relationship with you and hope to provide you with the best service and solution. Let us make a better world for our industry!



Contact us

Tel: +86-755-8981 8866 Fax: +86-755-8427 6832

Email & Skype: info@chipsmall.com Web: www.chipsmall.com

Address: A1208, Overseas Decoration Building, #122 Zhenhua RD., Futian, Shenzhen, China







STK404-000N Series Evaluation Board User's Manual



ON Semiconductor®

http://onsemi.com

EVAL BOARD USER'S MANUAL

Thick-Film Hybrid IC for use used in from 60 W to 180 W × 1ch class AB audio power amplifiers.

This Evaluation Board User's Manual describes the set-up and use of the STK404–000N Series Evaluation Board for SANYO Semiconductor (An ON Semiconductor Company).

Thick-Film Hybrid IC for use in from 60 W to 180 W × 1ch class AB audio power amplifiers devices STK404-070N-E, STK404-120N-E and STK404-140N-E.

For data sheets and additional on these devices, please visit the ON Semiconductor website at www.onsemi.com.



Figure 1. STK404-000N Series Evaluation Board

EVALUATION BOARD FOR STK404-070N, -120N, -140N



(100 mm × 70 mm × 1.6 mm, Phenol 1-layer Board) Figure 2. STK404-070NGEVB



(100 mm \times 70 mm \times 1.6 mm, Phenol 1-layer Board)



(100 mm \times 70 mm \times 1.6 mm, Phenol 1-layer Board)

Figure 3. STK404-120NGEVB

Figure 4. STK404-140NGEVB

Table 1. SELECTION GUIDE

	STK404-070N-E	STK404-120N-E	STK404-140N-E
Output1 (10%/1 kHz)	60 W x 1ch	120 W × 1ch	180 W × 1ch
Output2 (1%/20 Hz to 20 kHz)	40 W × 1ch	80 W × 1ch	120 W x 1ch
Maximum Rating V _{CC} max (no sig.)	±46 V	±65 V	±78 V
Maximum Rating V _{CC} (6 Ω)	±39 V	±59 V	±73 V
Recommended Operating V _{CC} (6 Ω)	±30 V	±41 V	±51 V
Package Size	44.0 × 25.6 × 8.5 (mm)	46.6 × 25.5 × 8.5 (mm)	59.2 × 25.5 × 8.5 (mm)

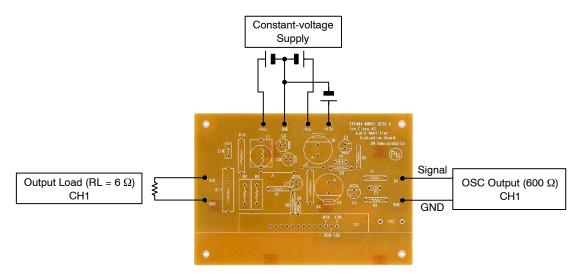


Figure 5. Characteristics Confirmation

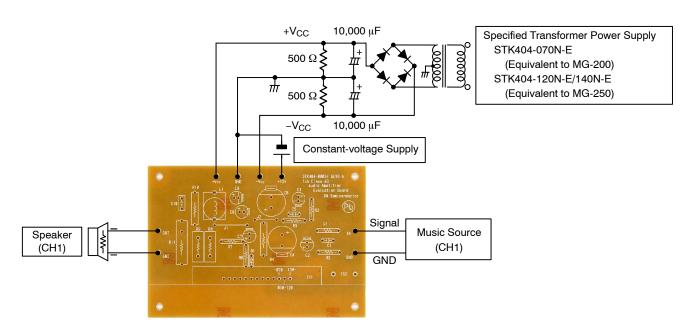


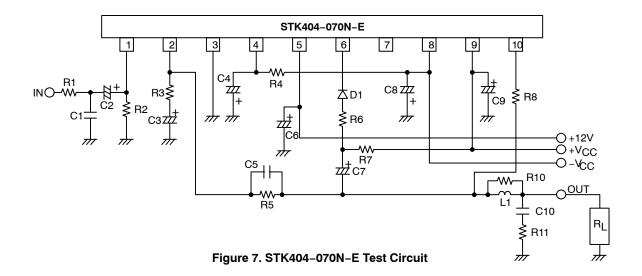
Figure 6. Sound Quality Configuration, Load Short-circuit Test, Noise Examination

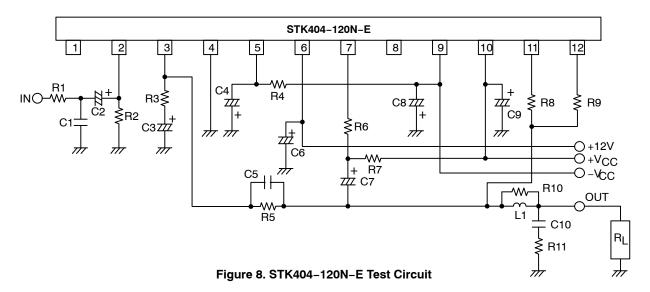
STK404-000NSR PCB PARTS LIST

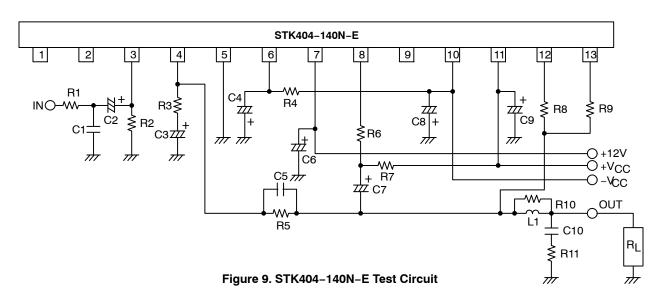
Table 2. PCB NAME: STK404-000SR GEVB - A

Type (IC1)	STK404-070N-E	STK404-120N-E	STK404-140N-E
Position of (1)pin	Third from the Right End	Second from the Right End	The Right End
Location			
R1	1 kΩ	←	←
R2	56 kΩ	←	←
R3	1.8 kΩ	←	←
R4	100 Ω/1 W	←	←
R5	56 kΩ	←	←
R6	10 kΩ/1 W	4.7 kΩ/1 W	5.1 kΩ/1 W
R7	10 kΩ/1 W	4.7 kΩ/1 W	5.1 kΩ/1 W
R8	0.22 Ω/5 W	←	←
R9	-	0.22 Ω/5 W	←
R10	4.7 Ω/1 W	←	←
R11	4.7 Ω/1 W	←	←
C1	470 pF	←	←
C2	2.2 μF/50 V	←	←
C3	10 μF/50 V	←	←
C4	100 μF/100 V	←	←
C5	5 pF	←	←
C6	100 μF/50 V	←	←
C7	47 μF/100 V	←	←
C8	10 μF/100 V	←	←
C9	10 μF/100 V	←	←
C10	0.1 μF	←	←
D1	200 V/0.5 A	Short	Short
L1	2.2 μΗ	←	←
J1	15 mm	←	←
J2	10 mm	←	←
	13 11111	, .	

TEST CIRCUITS







SUBSTRATE SPECIFICATIONS

(Substrate Recommended for Operation of STK404-070N/120N/140N)

Size: $100 \text{ mm} \times 70 \text{ mm} \times 1.6 \text{ mm}$, Phenol 1-layer Board

Material: Phenol

Copper Side (35 µ)

PCB LAYOUT EXAMPLE

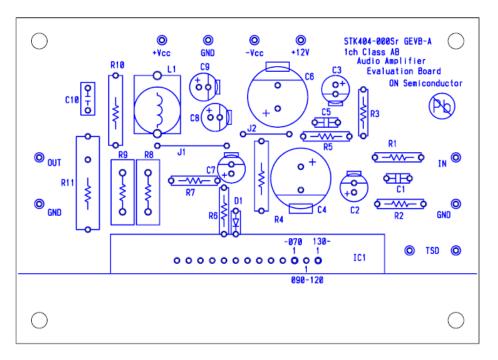


Figure 10. Top View

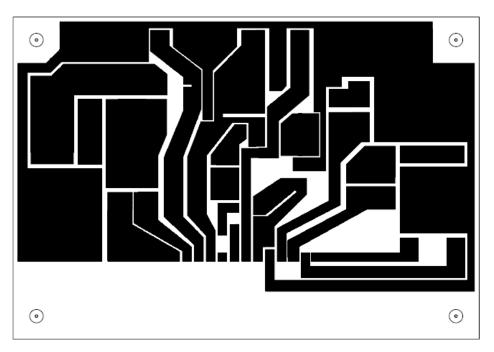


Figure 11. Top View

CHARACTERISTIC OF EVALUATION BOARD - STK404-070N-E

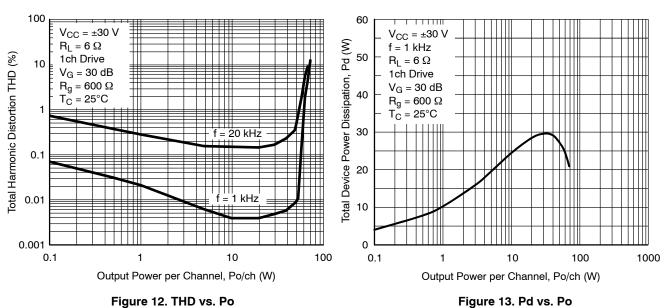
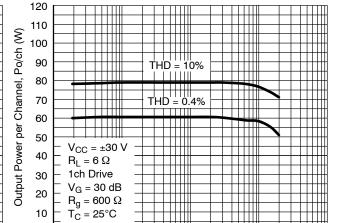
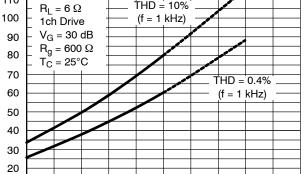


Figure 12. THD vs. Po

Output Power per Channel, Po/ch (W)

f = 1 kHz





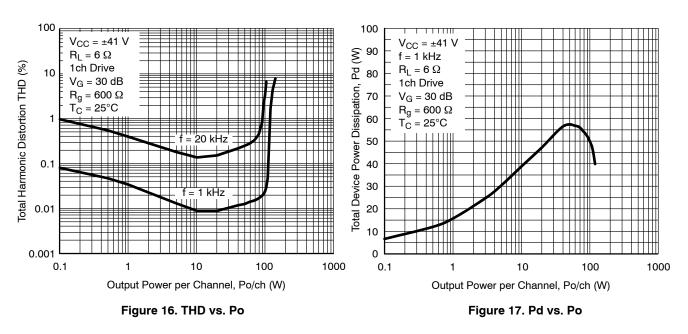
THD = 10%

Figure 14. Po vs. V_{CC}

Supply Voltage, V_{CC} (±V)

Frequency, f (Hz) Figure 15. Po vs. f

CHARACTERISTIC OF EVALUATION BOARD - STK404-120N-E



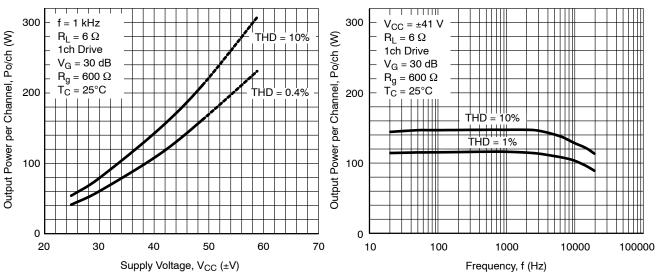


Figure 18. Po vs. V_{CC}

Figure 19. Po vs. f

CHARACTERISTIC OF EVALUATION BOARD - STK404-140N-E

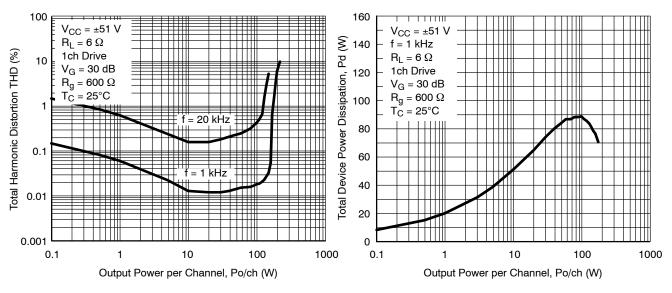


Figure 20. THD vs. Po

Figure 21. Pd vs. Po

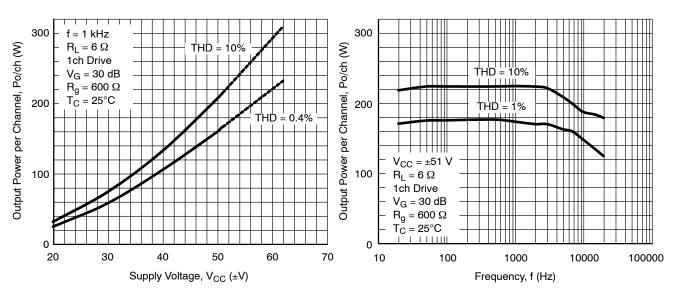


Figure 22. Po vs. V_{CC}

Figure 23. Po vs. f

STAND-BY CONTROL & MUTE CONTROL APPLICATION

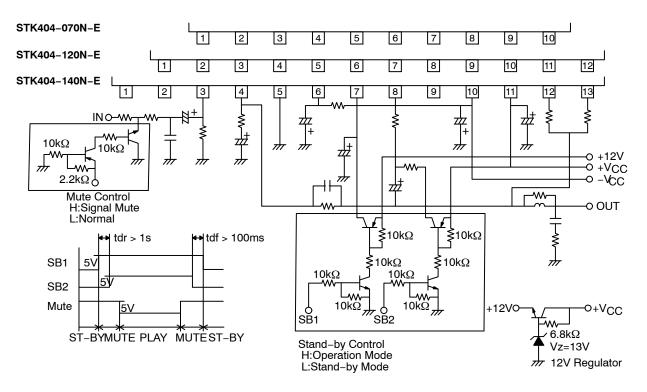
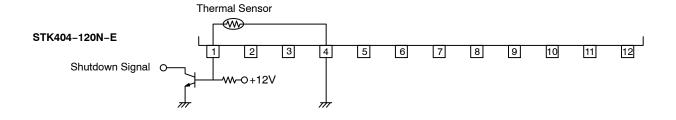


Figure 24. STK404-000-Ese Stand-by Control & Mute Control Application

THERMAL SHUT DOWN APPLICATION

STK404-070N-E No Thermal Sensor



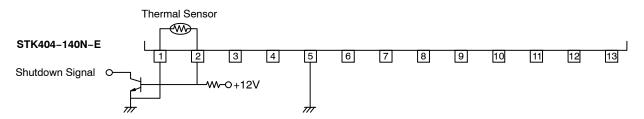
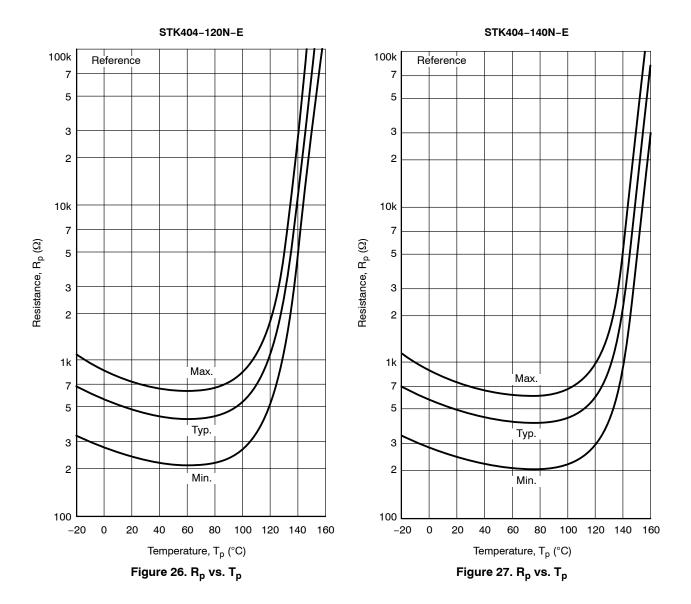


Figure 25. STK404-000-Esr Thermal Shut Down Application

THERMAL SENSOR CHARACTERISTIC



ROAD-SHORT & DC VOLTAGE PROTECTION APPLICATION

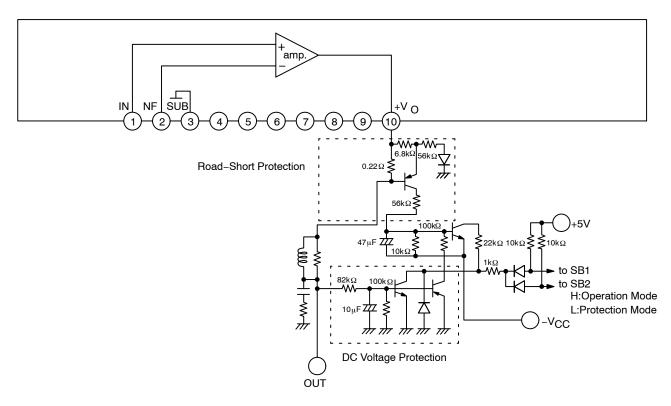


Figure 28. STK404-070N-E Road-short & DC Voltage Protection Application

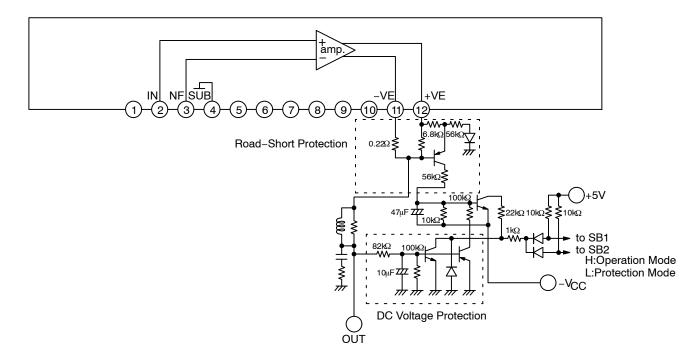


Figure 29. STK404-120N-E Road-short & DC Voltage Protection Application

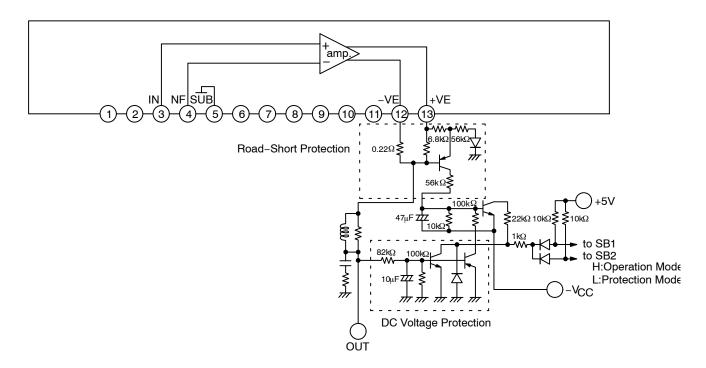


Figure 30. STK404-140N-E Road-short & DC Voltage Protection Application

PUBLICATION ORDERING INFORMATION

LITERATURE FULFILLMENT:

Literature Distribution Center for ON Semiconductor P.O. Box 5163, Denver, Colorado 80217 USA Phone: 303-675-2175 or 800-344-3860 Toll Free USA/Canada Fax: 303-675-2176 or 800-344-3867 Toll Free USA/Canada Email: orderlit@onsemi.com N. American Technical Support: 800–282–9855 Toll Free USA/Canada Europe, Middle East and Africa Technical Support:

Europe, Middle East and Africa Technical Support: Phone: 421 33 790 2910 Japan Customer Focus Center Phone: 81-3-5817-1050 ON Semiconductor Website: www.onsemi.com

Order Literature: http://www.onsemi.com/orderlit

For additional information, please contact your local Sales Representative