

Chipsmall Limited consists of a professional team with an average of over 10 year of expertise in the distribution of electronic components. Based in Hongkong, we have already established firm and mutual-benefit business relationships with customers from, Europe, America and south Asia, supplying obsolete and hard-to-find components to meet their specific needs.

With the principle of "Quality Parts, Customers Priority, Honest Operation, and Considerate Service", our business mainly focus on the distribution of electronic components. Line cards we deal with include Microchip, ALPS, ROHM, Xilinx, Pulse, ON, Everlight and Freescale. Main products comprise IC, Modules, Potentiometer, IC Socket, Relay, Connector. Our parts cover such applications as commercial, industrial, and automotives areas.

We are looking forward to setting up business relationship with you and hope to provide you with the best service and solution. Let us make a better world for our industry!



Contact us

Tel: +86-755-8981 8866 Fax: +86-755-8427 6832

Email & Skype: info@chipsmall.com Web: www.chipsmall.com

Address: A1208, Overseas Decoration Building, #122 Zhenhua RD., Futian, Shenzhen, China









3.3V/5V DUAL LVTTL/LVCMOS-to-DIFFERENTIAL LVPECL TRANSLATOR

ECL Pro™ SY100EPT22V

FEATURES

- 3.3V and 5V power supply option
- 300ps typical propagation delay
- **■** Differential LVPECL outputs
- I_{CC} Max 25mA
- PNP LVTTL inputs for minimal loading
- **■** Flow-through pinouts
- Q outputs will default HIGH with inputs open
- Max. frequency range 800MHz
- Available in 8-pin MSOP and SOIC package



ECL Pro™

DESCRIPTION

The SY100EPT22V is a dual TTL/CMOS to differential PECL translator. Capable of running from a 3.3 or 5V supply, the part can be used in either LVTTL/LVCMOS/LVPECL or TTL/CMOS/PECL systems.

The device only requires a single positive supply of 3.3V or 5V - no negative supply is required.

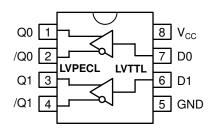
The tiny 8-pin MSOP package and the low skew, dual gate design of the EPT22V makes it ideal for those applications where space, performance, and low power are at a premium.

PIN NAMES

Pin	Function
Q ₀ , /Q ₀ , Q ₁ , /Q ₁	Differential LVPECL Outputs
D_0, D_1	LVTTL Inputs
V _{CC}	Positive Supply
GND	Ground

ECL Pro is a trademark of Micrel, Inc.

PACKAGE/ORDERING INFORMATION



Available in 8-pin SOIC and 8-pin MSOP

Ordering Information⁽¹⁾

Part Number	Package Type	Operating Range	Package Marking	Lead Finish
SY100EPT22VZC	Z8-1	Commercial	XEP22V	Sn-Pb
SY100EPT22VZCTR ⁽²⁾	Z8-1	Commercial	XEP22V	Sn-Pb
SY100EPT22VKC	K8-1	Commercial	XP22	Sn-Pb
SY100EPT22VKCTR ⁽²⁾	K8-1	Commercial	XP22	Sn-Pb
SY100EPT22VKI	K8-1	Industrial	XP22	Sn-Pb
SY100EPT22VKITR ⁽²⁾	K8-1	Industrial	XP22	Sn-Pb
SY100EPT22VZI	Z8-1	Industrial	XEP22V	Sn-Pb
SY100EPT22VZITR ⁽²⁾	Z8-1	Industrial	XEP22V	Sn-Pb
SY100EPT22VZG ⁽³⁾	Z8-1	Industrial	XEP22V with Pb-Free bar-line indicator	Pb-Free NiPdAu
SY100EPT22VZGTR ^(2, 3)	Z8-1	Industrial	XEP22V with Pb-Free bar-line indicator	Pb-Free NiPdAu
SY100EPT22VKG ⁽³⁾	K8-1	Industrial	XP22 with Pb-Free bar-line indicator	Pb-Free NiPdAu
SY100EPT22VKGTR ^(2, 3)	K8-1	Industrial	XP22 with Pb-Free bar-line indicator	Pb-Free NiPdAu

Notes:

- 1. Contact factory for die availability. Dice are guaranteed at T_A = 25°C, DC Electricals only.
- 2. Tape and Reel.
- 3. Pb-Free package is recommended for new designs.

ABSOLUTE MAXIMUM RATINGS(1)

Symbol	Paramter	Value	Unit
V _{CC}	Power Supply Voltage	-0.5 to +7.0	٧
V _I	TTL Input Voltage	–0.5 to $V_{\rm CC}$	V
I _I	TTL Input Current	-30 to +5.0	mA
Io	PECL Output Current		mA
	— Continuous	50	
	— Surge	100	
T _{LEAD}	Lead Temperature (Soldering, 20sec.)	+260	°C
T _{store}	Storage Temperature	-65 to +150	°C
T _A	Operating Temperature	-40 to +85	°C

TRUTH TABLE

D	Q	/Q
Н	Н	L
L	L	Н
Open	Н	L

Notes:

 Permanent device damage may occur if absolute maximum ratings are exceeded. This is a stress rating only and functional operation is not implied at conditions other than those detailed in the operational sections of this data sheet. Exposure to absolute maximum rating conditions for extended periods may affect device reliability.

DC ELECTRICAL CHARACTERISTICS(1)

 V_{CC} = +3.3V ±5% or +5.0V ±5%

		T _A = -40°C		T _A = 0°C		T _A = +25°C		T _A = +85°C			
Symbol	Parameter	Min.	Max.	Min.	Max.	Min.	Max.	Min.	Max.	Unit	Condition
I _{CC}	Power Supply Current	_	25	_	25	_	25	_	25	mA	_

Notes:

1. Parametric values specified at: 3 volt Power Supply Range 100EPT22V Series: +3.0V to +3.8V. 5 volt Power Supply Range 100EPT22V Series: +4.2V to +5.5V.

TTL DC ELECTRICAL CHARACTERISTICS(1)

 $V_{CC} = +3.3V \pm 5\% \text{ or } +5.0V \pm 5\%$

		T _A = -40°C		T _A = 0°C		T _A = +25°C		T _A = +85°C			
Symbol	Parameter	Min.	Max.	Min.	Max.	Min.	Max.	Min.	Max.	Unit	Condition
V _{IH}	Input HIGH Voltage	2.0	_	2.0	_	2.0	_	2.0	-	V	_
V _{IL}	Input LOW Voltage	_	0.8	_	0.8	_	0.8	_	0.8	V	
I _{IH}	Input HIGH Current	_	20 100		20 100	_	20 100		20 100	μΑ	$V_{IN} = 2.7V$ $V_{IN} = V_{CC}$
I _{IL}	Input LOW Current	_	-0.2		-0.2	_	-0.2		-0.2	mA	$V_{IN} = 0.5V$
V _{IK}	Input Clamp Voltage	_	-1.2	_	-1.2	_	-1.2	_	-1.2	٧	$I_{IN} = -18mA$

Notes:

Parametric values specified at: 3 volt Power Supply Range 100EPT22V Series: +3.0V to +3.8V.
 Volt Power Supply Range 100EPT22V Series: +4.2V to +5.5V.

PECL DC ELECTRICAL CHARACTERISTICS(1)

 V_{CC} = +3.3V ±5% or +5.0V ±5%

		T _A = -40°C			1	$\Gamma_{A} = 0^{\circ}C$;	T	= +25°	°C	T			
Symbol	Parameter	Min.	Тур.	Max.	Min.	Тур.	Max.	Min.	Тур.	Max.	Min.	Тур.	Max.	Unit
V _{OH}	Output HIGH Voltage ⁽²⁾ 100EPT	2220	_	2420	2275	_	2420	2275		2420	2275	_	2420	mV
V _{OL}	Output LOW Voltage ⁽²⁾ 100EPT	1470	_	1750	1490	1	1680	1490	1	1680	1490	1	1680	mV

Notes:

Parametric values specified at: 3 volt Power Supply Range 100EPT22V Series: +3.0V to +3.8V.
 volt Power Supply Range 100EPT22V Series: +4.2V to +5.5V.

2. These values are for V_{CC} = 3.3V. Level Specifications will vary 1:1 with V_{CC} .

AC ELECTRICAL CHARACTERISTICS(1, 2)

 V_{CC} = +3.3V ±5% or +5.0V ±5%

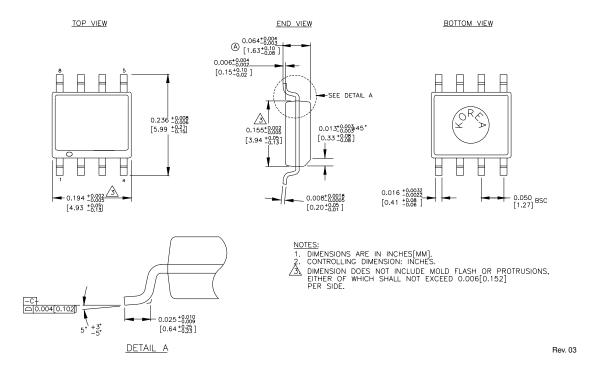
		T _A = -40°C		T _A = 0°C		T _A = +25°C		T _A = +85°C			
Symbol	Parameter	Min.	Max.	Min.	Max.	Min.	Max.	Min.	Max.	Unit	Condition
t _{PD}	Propagation Delay to Output D, ENECL/ENTTL	100	600	100	600	100	600	100	600	ps	50Ω to V_{CC} – 2.0V
t _{skpp}	Part-to-Part Skew ⁽²⁾	_	500	-	500		500	1	500	ps	50Ω to V _{CC} $-2.0V$
t _{skew}	Within-Device Skew ^(2, 3)	_	100	1	100		100	1	100	ps	50Ω to V_{CC} – $2.0V$
t _r	Output Rise/Fall Time 20% to 80%	200	500	200	500	200	500	200	500	ps	50Ω to V_{CC} – 2.0V
f _{MAX}	Maximum Toggle Frequency	_	800	_	800	_	800	_	800	MHz	50Ω to V _{CC} $-2.0V$

Notes:

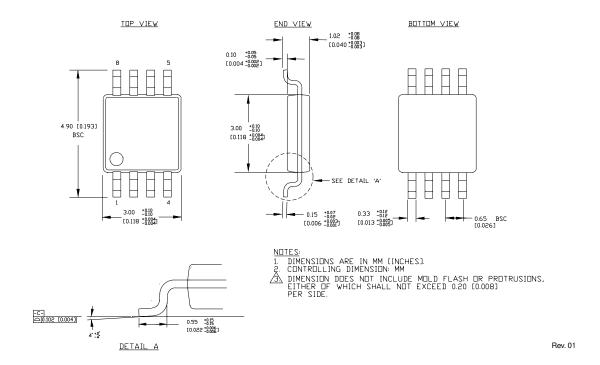
Parametric values specified at: 3 volt Power Supply Range 100EPT22V Series: +3.0V to +3.8V.
 volt Power Supply Range 100EPT22V Series: +4.2V to +5.5V.

- 2. Guaranteed, but not tested.
- 3. Same transition @common V_{CC} levels.

8-PIN PLASTIC SOIC (Z8-1)



8-PIN MSOP (K8-1)



MICREL, INC. 2180 FORTUNE DRIVE SAN JOSE, CA 95131 USA

TEL + 1 (408) 944-0800 FAX + 1 (408) 474-1000 WEB http://www.micrel.com

The information furnished by Micrel in this datasheet is believed to be accurate and reliable. However, no responsibility is assumed by Micrel for its use.

Micrel reserves the right to change circuitry and specifications at any time without notification to the customer.

Micrel Products are not designed or authorized for use as components in life support appliances, devices or systems where malfunction of a product can reasonably be expected to result in personal injury. Life support devices or systems are devices or systems that (a) are intended for surgical implant into the body or (b) support or sustain life, and whose failure to perform can be reasonably expected to result in a significant injury to the user. A Purchaser's use or sale of Micrel Products for use in life support appliances, devices or systems is at Purchaser's own risk and Purchaser agrees to fully indemnify Micrel for any damages resulting from such use or sale.

© 2005 Micrel, Incorporated.