

Chipsmall Limited consists of a professional team with an average of over 10 year of expertise in the distribution of electronic components. Based in Hongkong, we have already established firm and mutual-benefit business relationships with customers from, Europe, America and south Asia, supplying obsolete and hard-to-find components to meet their specific needs.

With the principle of "Quality Parts, Customers Priority, Honest Operation, and Considerate Service", our business mainly focus on the distribution of electronic components. Line cards we deal with include Microchip, ALPS, ROHM, Xilinx, Pulse, ON, Everlight and Freescale. Main products comprise IC, Modules, Potentiometer, IC Socket, Relay, Connector. Our parts cover such applications as commercial, industrial, and automotives areas.

We are looking forward to setting up business relationship with you and hope to provide you with the best service and solution. Let us make a better world for our industry!



Contact us

Tel: +86-755-8981 8866 Fax: +86-755-8427 6832

Email & Skype: info@chipsmall.com Web: www.chipsmall.com

Address: A1208, Overseas Decoration Building, #122 Zhenhua RD., Futian, Shenzhen, China









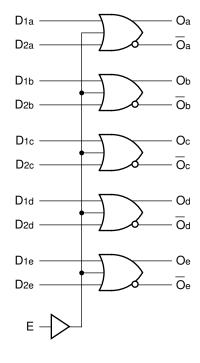
FEATURES

- Max. propagation delay of 700ps
- IEE min. of -45mA
- Industry standard 100K ECL levels
- Extended supply voltage option: VEE = -4.2V to -5.5V
- Voltage and temperature compensation for improved noise immunity
- Internal 75k Ω input pull-down resistors
- 50% faster than Fairchild 300K
- Function and pinout compatible with Fairchild F100K
- Available in 28-pin PLCC package

DESCRIPTION

The SY100S302 offers five 2-input OR/NOR gates designed for use in high-performance ECL systems. The five gates are controlled by a common Enable signal. All inputs have $75 k\Omega$ pull-down resistors and all outputs are buffered.

BLOCK DIAGRAM

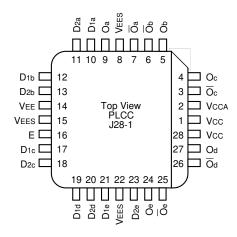


PIN NAMES

Pin	Function
Dna - Dne	Data Inputs (n-15)
E	Enable Input
Oa – Oe	Data Outputs
Oa – Oe	Complementary Data Outputs
VEES	VEE Substrate
VCCA	Vcco for ECL Outputs

Micrel, Inc. SY100S302

PACKAGE/ORDERING INFORMATION



28-Pin PLCC (J28-1)

Ordering Information

Part Number	Package Type	Operating Range	Package Marking	Lead Finish
SY100S302JC	J28-1	Commercial	SY100S302JC	Sn-Pb
SY100S302JCTR ⁽¹⁾	J28-1	Commercial	SY100S302JC	Sn-Pb
SY100S302JZ ⁽²⁾	J28-1	Commercial	SY100S302JZ with Pb-Free bar-line indicator	Matte-Sn
SY100S302JZTR ^(1, 2)	J28-1	Commercial	SY100S302JZ with Pb-Free bar-line indicator	Matte-Sn

Notes:

- 1. Tape and Reel.
- 2. Pb-Free package is recommended for new designs.

TRUTH TABLE(1)

D1X	D2X	E OX		ŌΧ
L	L	L	L	Н
L	L	Н	Н	L
L	Н	L	Н	L
L	Н	Н	Н	L
Н	L	L	Н	L
Н	L	Н	Н	L
Н	Н	L	Н	L
Н	Н	Н	Н	L

Note:

- 1. H = High Voltage Level
 - L = Low Voltage Level

DC ELECTRICAL CHARACTERISTICS

VEE = -4.2V to -5.5V unless otherwise specified, VCC = VCCA = GND

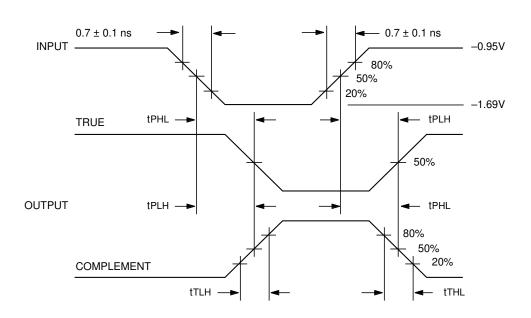
Symbol	Parameter	Min.	Тур.	Max.	Unit	Condition
IIН	Input HIGH Current, All Inputs	_	_	200	μΑ	VIN = VIH (Max.)
IEE	Power Supply Current	– 45	-28	-21	mA	Inputs Open

AC ELECTRICAL CHARACTERISTICS

VEE = -4.2V to -5.5V unless otherwise specified, VCC = VCCA = GND

		TA = 0°C		TA = +25°C		TA = +85°C			
Symbol	Parameter	Min.	Max.	Min.	Max.	Min.	Max.	Unit	Condition
tPLH tPHL	Propagation Delay Data to Output	250	700	250	700	250	700	ps	
tPLH tPHL	Propogation Delay Enable to Output	250	900	250	900	250	900	ps	
ttlh tthl	Transition Time 20% to 80%, 80% to 20%	300	900	300	900	300	900	ps	

TIMING DIAGRAM



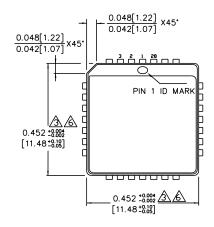
Propagation Delay and Transition Times

Note:

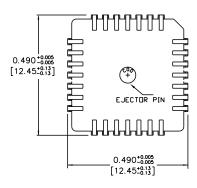
VEE = -4.2V to -5.5V unless otherwise specified, VCC = VCCA = GND

SY100S302 Micrel, Inc.

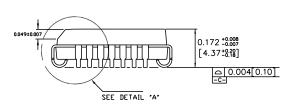
28-PIN PLCC (J28-1)



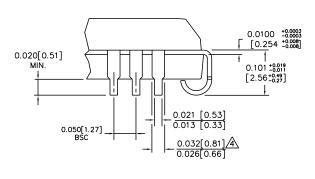
TOP_VIEW



BOTTOM VIEW



SIDE VIEW



DETAIL "A"

Rev. A

NOTES:

DIMENSIONS ARE IN INCHES [MM].

CONTROLLING DIMENSION: INCHES DIMENSION.

CEAD TRUSTONS, EITHER OF WHICH SHALL NOT EXCEED 0.008 [0.203].

LEAD DIMENSION DOES NOT INCLUDE DAMBAR PROTRUSION.

MAXIMUM AND MINIMUM SPECIFICATIONS ARE INDICATED AS FOLLOWS: MAX/MIN PACKAGE TOP DIMENSION MAY BE SLIGHTLY SMALLER THAN BOTTOM DIMENSION.

MICREL, INC. 2180 FORTUNE DRIVE SAN JOSE, CA 95131 USA

TEL + 1 (408) 944-0800 FAX + 1 (408) 474-1000 WEB http://www.micrel.com

The information furnished by Micrel in this data sheet is believed to be accurate and reliable. However, no responsibility is assumed by Micrel for its use. Micrel reserves the right to change circuitry and specifications at any time without notification to the customer.

Micrel Products are not designed or authorized for use as components in life support appliances, devices or systems where malfunction of a product can reasonably be expected to result in personal injury. Life support devices or systems are devices or systems that (a) are intended for surgical implant into the body or (b) support or sustain life, and whose failure to perform can be reasonably expected to result in a significant injury to the user. A Purchaser's use or sale of Micrel Products for use in life support appliances, devices or systems is at Purchaser's own risk and Purchaser agrees to fully indemnify Micrel for any damages resulting from such use or sale.

© 2006 Micrel, Incorporated.