

Chipsmall Limited consists of a professional team with an average of over 10 year of expertise in the distribution of electronic components. Based in Hongkong, we have already established firm and mutual-benefit business relationships with customers from, Europe, America and south Asia, supplying obsolete and hard-to-find components to meet their specific needs.

With the principle of "Quality Parts, Customers Priority, Honest Operation, and Considerate Service", our business mainly focus on the distribution of electronic components. Line cards we deal with include Microchip, ALPS, ROHM, Xilinx, Pulse, ON, Everlight and Freescale. Main products comprise IC, Modules, Potentiometer, IC Socket, Relay, Connector. Our parts cover such applications as commercial, industrial, and automotives areas.

We are looking forward to setting up business relationship with you and hope to provide you with the best service and solution. Let us make a better world for our industry!



# Contact us

Tel: +86-755-8981 8866 Fax: +86-755-8427 6832

Email & Skype: info@chipsmall.com Web: www.chipsmall.com

Address: A1208, Overseas Decoration Building, #122 Zhenhua RD., Futian, Shenzhen, China







# QUINT DIFFERENTIAL LINE RECEIVER

SY100S314

#### **FEATURES**

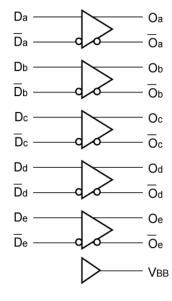
- Max. propagation delay of 900ps
- Differential outputs
- IEE min. of -60mA
- Extended supply voltage option: VEE = -4.2V to -5.5V
- Voltage and temperature compensation for improved noise immunity
- VBB output for single-ended use
- More than twice as fast as Fairchild
- Function and pinout compatible with Fairchild F100K
- Available in 28-pin PLCC package

#### **DESCRIPTION**

The SY100S314 offers five differential line receivers with emitter follower outputs, designed for use in high-performance ECL systems. For single-ended operation, the VBB reference voltage is available. In the single-ended mode, the apparent input threshold of the true inputs is 30mV higher than the threshold of the complementary inputs.

Common mode rejection of +1.0V is achieved through the use of active current sources. If both the true and complement inputs are at the same potential between VEE and VCC, then the complementary outputs will take on a logic HIGH state. Unlike the other members of the Micrel 300K family, the inputs on this device do not have pull-down resistors.

#### **BLOCK DIAGRAM**

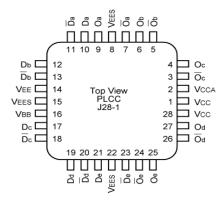


#### **PIN NAMES**

Pin	Function
Da – De	Data Inputs
Da – De	Inverting Data Inputs
Oa – Oe	Data Outputs
Oa – Oe	Complementary Data Outputs
VEES	VEE Substrate
VCCA	Vcco for ECL Outputs

Micrel, Inc. SY100S314

## PACKAGE/ORDERING INFORMATION



28-Pin PLCC (J28-1)

## **Ordering Information**

Part Number	Package Type	Operating Range	Package Marking	Lead Finish
SY100S314JC	J28-1	Commercial	SY100S314JC	Sn-Pb
SY100S314JCTR <sup>(1)</sup>	J28-1	Commercial	SY100S314JC	Sn-Pb
SY100S314JZ <sup>(2)</sup>	J28-1	Commercial	SY100S314JZ with Pb-Free bar-line indicator	Matte-Sn
SY100S314JZTR <sup>(1, 2)</sup>	J28-1	Commercial	SY100S314JZ with Pb-Free bar-line indicator	Matte-Sn
SY100S314JY <sup>(2)</sup>	J28-1	Industrial	SY100S314JY with Pb-Free bar-line indicator	Matte-Sn
SY100S314JYTR <sup>(1,2)</sup>	J28-1	Industrial	SY100S314JY with Pb-Free bar-line indicator	Matte-Sn

#### Notes:

- 1. Tape and Reel.
- 2. Pb-Free package is recommended for new designs.

Micrel, Inc. SY100S314

## LOGIC EQUATION

O = D

#### DC ELECTRICAL CHARACTERISTICS

VEE = -4.2V to -5.5V unless otherwise specified, VCC = VCCA = GND

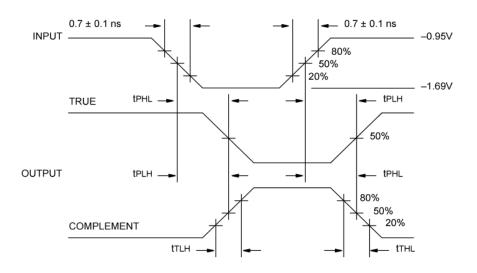
Symbol	Parameter	Min.	Тур.	Max.	Unit	Condition
VDIFF	Input Voltage Differential	150	_	_	mV	Required for Full Output Swing
Vсм	Common Mode Voltage	_	_	1.0	V	Permissible ±VcM with Respect to VBB
Іін	Input HIGH Current	_	_	50	μA	VIN = VIH (Max.), Da - De = VBB, $\overline{D}$ a - $\overline{D}$ e = VIL (Min.)
Ісво	Input Leakage Current	-10	_	_	μA	VIN = VEE, Da - De = VBB, $\overline{D}$ a - $\overline{D}$ e = VIL (Min.)
IEE	Power Supply Current	-60	<del>-4</del> 5	-30	mA	$D_a$ - $D_e$ = $V_{BB}$ , $\overline{D}_a$ - $\overline{D}_e$ = $V_{IL}$ (Min.)

## **AC ELECTRICAL CHARACTERISTICS**

VEE = -4.2V to -5.5V unless otherwise specified, VCC = VCCA = GND

		TA = -40°C		TA = 0°C		TA = +25°C		TA = +85°C			
Symbol	Parameter	Min.	Max.	Min.	Max.	Min.	Max.	Min.	Max.	Unit	Condition
tPLH tPHL	Propagation Delay Data to Output	300	900	300	900	300	900	300	900	ps	
tTLH tTHL	Transition Time 20% to 80%, 80% to 20%	300	900	300	900	300	900	300	900	ps	

## **TIMING DIAGRAM**



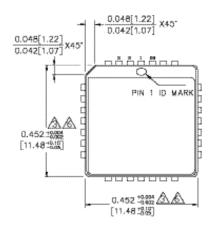
**Propagation Delay and Transition Times** 

Note:

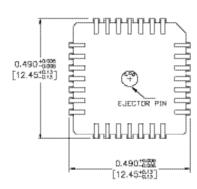
VEE = -4.2V to -5.5V unless otherwise specified, VCC = VCCA = GND

SY100S314 Micrel, Inc.

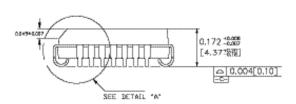
## 28-PIN PLCC (J28-1)



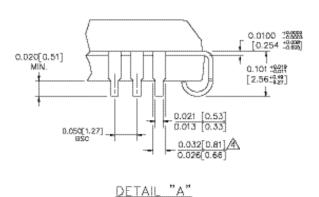
TOP VIEW



BOTTOM VIEW



SIDE VIEW



Rev. A

#### NOTES:

DIMENSIONS ARE IN INCHES [MM] CONTROLLING DIMENSION: INCHES.

CONTROLLING DIMENSION: INCHES.

DIMENSION DOES NOT INCLUDE MOLD FLASH
OR PROTRUSIONS, EITHER OF WHICH SHALL NOT
EXCEED 0.00B (0.203).

LEAD DIMENSION DOES NOT INCLUDE DAMBAR
PROTRUSION.

MAXIMUM AND MINIMUM SPECIFICATIONS ARE
INDICATED AS FOLLOWS: MAX/MIN

PACKAGE TOP DIMENSION MAY BE SLIGHTLY SMALLER THAN BOTTOM DIMENSION.

## MICREL, INC. 2180 FORTUNE DRIVE SAN JOSE, CA 95131 USA

TEL + 1 (408) 944-0800 FAX + 1 (408) 474-1000 WEB http://www.micrel.com

The information furnished by Micrel in this data sheet is believed to be accurate and reliable. However, no responsibility is assumed by Micrel for its use. Micrel reserves the right to change circuitry and specifications at any time without notification to the customer.

Micrel Products are not designed or authorized for use as components in life support appliances, devices or systems where malfunction of a product can reasonably be expected to result in personal injury. Life support devices or systems are devices or systems that (a) are intended for surgical implant into the body or (b) support or sustain life, and whose failure to perform can be reasonably expected to result in a significant injury to the user. A Purchaser's use or sale of Micrel Products for use in life support appliances, devices or systems is at Purchaser's own risk and Purchaser agrees to fully indemnify Micrel for any damages resulting from such use or sale.

© 2006 Micrel, Incorporated.