

Chipsmall Limited consists of a professional team with an average of over 10 year of expertise in the distribution of electronic components. Based in Hongkong, we have already established firm and mutual-benefit business relationships with customers from, Europe, America and south Asia, supplying obsolete and hard-to-find components to meet their specific needs.

With the principle of "Quality Parts, Customers Priority, Honest Operation, and Considerate Service", our business mainly focus on the distribution of electronic components. Line cards we deal with include Microchip, ALPS, ROHM, Xilinx, Pulse, ON, Everlight and Freescale. Main products comprise IC, Modules, Potentiometer, IC Socket, Relay, Connector. Our parts cover such applications as commercial, industrial, and automotives areas.

We are looking forward to setting up business relationship with you and hope to provide you with the best service and solution. Let us make a better world for our industry!



## Contact us

Tel: +86-755-8981 8866 Fax: +86-755-8427 6832

Email & Skype: info@chipsmall.com Web: www.chipsmall.com

Address: A1208, Overseas Decoration Building, #122 Zhenhua RD., Futian, Shenzhen, China








# TAH series(4-30A

-10





①Model Name ②Rated Current ③Line to ground capacitor code:See table 1.1.

table1.1 Line to ground capacitor code

Code	Leakage Current	Line to ground capacitor (nominal value)
103	0.5mA/1.0mA max	10000pF
223	1.0mA/2.0mA max	22000pF
683	2.5mA/5.0mA max	68000pF

(4)Options

D:DIN rail installation type

 $\*$  The dimensions change when the option is set. Refer to External view.

#### **Features of TAH series**

### Ultra high-attenuation type of common mode noise from 10kHz to 1MHz (1-stage filter)

- · Three phase rated voltage 500 VAC (voltage range:528V max)
- · Selectable leakage current value
- Push down type terminal block

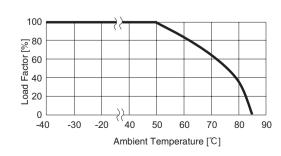
#### **Specifications**

No.	Items	TAH-04-683	TAH-06-683	TAH-10-683	TAH-20-683	TAH-30-683		
1	Rated Voltage[V]	AC Three Phase 500 (voltage range:528 max) 50/60Hz						
2	Rated Current[A]	4	6	10	20	30		
3	Test Voltage (Terminal-Mounting Plate)	2,000 VAC (Cutoff Current = 100mA), 1minute at room temperature and humidity						
4	Isolation Resistance (Terminal-Mounting Plate)	500 VDC 100M $\Omega$ min at room temperature and humidity						
5	eakage current 250/500V 60Hz 2.5mA/5.0mA max							
6	Voltage drop	1.5V max		1.0V max				
7	Safety agency approval temperatures	-25 to +85℃ (Refer to Derating Curve)						
8	Operating temperature	-40 to +85℃ (Refer to Derating Curve)						
9	Operating humidity	20 to 95%RH (Non condensing)						
10	Storage temperature/humidity	-40 to +85℃/20 to 95%RH (Non condensing)						
11	Vibration	10 to 55Hz, 19.6m/s²(2G), 3min. Period, 1hour each X, Y and Z axis						
12	Impact	196.1m/s²(20G), 11ms Once each X, Y and Z axis						
13	Safety agency approvals	UL1283, CSA C22.2 No.8 (C-UL) , DIN EN60939 VDE0565 Teil3-1, ENEC						
14	Case size (without projection) /Weight	63×64×128 mm [2.48×2.52×5.04 inches] (W×H×D) /620g max (Option : -D refer to external view)						

#### **Circuit Diagram**

### LINE LOAD **.**00 .00 2 5 .00 3 CY: Line to ground capacitor =: Mounting Plate

#### **Derating Curve**



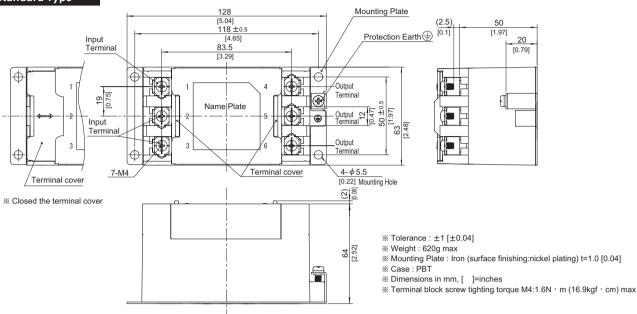
# TAC,TAH series(4-30A)

#### **External view**

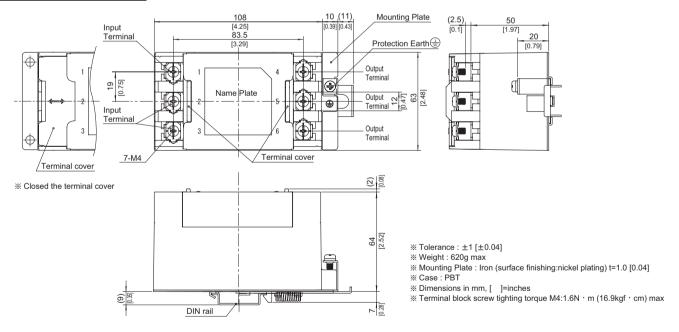
As this product is adopted push-down type terminal block, this appearance is as follows.

- (1)The terminal cover is retracted inside the unit.
- 2)The screws for connecting the terminals are held in the up right position.

#### Standard Type



#### DIN rail installation Type



#### ■Note when installing the EMI/EMC Filter on a DIN rail.

When the EMI/EMC Filter is grounded through the DIN rail, the proper noise attenuation may not be achieved.

Be sure to connect the protection earth (PE) of the EMI/EMC Filter body to the earth.

