mail

Chipsmall Limited consists of a professional team with an average of over 10 year of expertise in the distribution of electronic components. Based in Hongkong, we have already established firm and mutual-benefit business relationships with customers from, Europe, America and south Asia, supplying obsolete and hard-to-find components to meet their specific needs.

With the principle of "Quality Parts, Customers Priority, Honest Operation, and Considerate Service", our business mainly focus on the distribution of electronic components. Line cards we deal with include Microchip, ALPS, ROHM, Xilinx, Pulse, ON, Everlight and Freescale. Main products comprise IC, Modules, Potentiometer, IC Socket, Relay, Connector. Our parts cover such applications as commercial, industrial, and automotives areas.

We are looking forward to setting up business relationship with you and hope to provide you with the best service and solution. Let us make a better world for our industry!



Contact us

Tel: +86-755-8981 8866 Fax: +86-755-8427 6832 Email & Skype: info@chipsmall.com Web: www.chipsmall.com Address: A1208, Overseas Decoration Building, #122 Zhenhua RD., Futian, Shenzhen, China



PAN-WAY M SURFACE RACEWAY SYSTEM


data cables separated

PAN-WAY[™] Type T Surface Raceway

PAN-WAY Type T Surface Raceway is a large capacity, multi-channel system used to route, protect, and conceal data, voice, video and power cabling systems.

Type T System Benefits:

- Power rated to 600V(UL), 300V(CSA) meets new UL5A standard and CSA 22.2 No. 62-93 standards
- Superior tamper resistance for School & University applications




ORDERING INFORMATION:


Order number of feet required, in multiples of Standard Length Increment.

Type T Raceway Accessories

776







t				
	Mounting Bracket			
Brackets are attached to wall. Type T raceway is then snapped onto brackets. Can be used as required anywhere along the raceway.	T1 30	10 pcs.	100 pcs.	
	T1 70	10 pcs.	100 pcs.	
		•	•	
Holds wires in place. Will not interfere with cover installation. To add cables, simply remove cover and loosen one side of the retainer.	T1 30	10 pcs.	100 pcs.	
	T1 70	10 pcs.	100 pcs.	
	aceway is then snapped onto brackets. Can e used as required anywhere along the aceway. Iolds wires in place. Will not interfere with over installation. To add cables, simply emove cover and loosen one side of the	aceway is then snapped onto brackets. Can T170 aceway. T170 lolds wires in place. Will not interfere with over installation. To add cables, simply emove cover and loosen one side of the etainer. T170	aceway is then snapped onto brackets. Can e used as required anywhere along the aceway.T1 7010 pcs.lolds wires in place. Will not interfere with over installation. To add cables, simply emove cover and loosen one side of the etainer.T1 3010 pcs.	

ORDERING INFORMATION:

Order number of pieces required, in multiples of Standard Package.

• Modular divider wall keeps power and

