

Chipsmall Limited consists of a professional team with an average of over 10 year of expertise in the distribution of electronic components. Based in Hongkong, we have already established firm and mutual-benefit business relationships with customers from, Europe, America and south Asia, supplying obsolete and hard-to-find components to meet their specific needs.

With the principle of "Quality Parts, Customers Priority, Honest Operation, and Considerate Service", our business mainly focus on the distribution of electronic components. Line cards we deal with include Microchip, ALPS, ROHM, Xilinx, Pulse, ON, Everlight and Freescale. Main products comprise IC, Modules, Potentiometer, IC Socket, Relay, Connector. Our parts cover such applications as commercial, industrial, and automotives areas.

We are looking forward to setting up business relationship with you and hope to provide you with the best service and solution. Let us make a better world for our industry!



Contact us

Tel: +86-755-8981 8866 Fax: +86-755-8427 6832

Email & Skype: info@chipsmall.com Web: www.chipsmall.com

Address: A1208, Overseas Decoration Building, #122 Zhenhua RD., Futian, Shenzhen, China







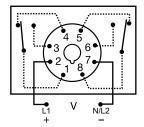
TDI / TDIH / TDIL SERIES







Wiring Diagram



Relay contacts are isolated.

Ordering Information

MODEL	INPUT VOLTAGE	TIME DELAY	LED
TDI120AL	120VAC	1 - 1023s in 1s increments	Yes
TDI12D	12VDC	1 - 1023s in 1s increments	No
TDIH24AL	24VAC	10 - 10,230s in 10s increments	Yes
TDIL120AL	120VAC	0.1 - 102.3s in 0.1s increments	Yes
TDIL24DL	24VDC	0.1 - 102.3s in 0.1s increments	Yes

If you don't find the part you need, call us for a custom product 800-843-8848

Description

The TDI Series is an interval timer that combines accurate digital circuitry with isolated, 10A rated, DPDT relay contacts in an 8-pin plug-in package. The TDI Series features DIP switch selectable time delays ranging from 0.1 to 10,230 seconds in three ranges. The TDI Series is the product of choice for custom control panel and OEM designers.

Operation (Interval)

Upon application of input voltage, the time delay begins. The output relay is energized during the time delay. At the end of the time delay, the output de-energizes and remains de-energized until input voltage is removed.

Reset: Removing input voltage resets the time delay and the output.

Features & Benefits

FEATURES	BENEFITS	
Digital circuitry	Repeat Accuracy + / - 0.1%, Setting accuracy + / - 2%	
Isolated, 10A, DPDT output contacts	Allows control of loads for AC or DC voltages	
DIP switch adjustment	Provides first time setting accuracy	
Industry standard octal plug connection	Eliminates need for special connectors	
LED indication	Provides visual indication of timing and output status	

Accessories



BZ1 Front Panel Mount Kit

Provides an easy method of through-the-panel mounting of 8- or 11-pin plug-in timers, flashers, and other controls.



NDS-8 Octal 8-pin Socket

8-pin 35mm DIN rail or surface mount. Surface mounted with two #6 (M 3.5 x 0.6) screws or snaps onto a 35 mm DIN rail. Uses PSC8 holddown clips.



PSC8 Hold-down Clips

Securely mounts plug-in controls in any position. Provides protection against vibration. Use with NDS-8 Octal Socket. Sold in pairs.



C103PM (AL) DIN Rail

35 mm aluminum DIN rail available in a 36 in. (91.4 cm) length.



TDI / TDIH / TDIL SERIES

Specifications

Time Delay

Digital integrated circuitry Type Range** 0.1 - 102.3s in 0.1s increments 1 - 1023s in 1s increments

10 - 10,230s in 10s increments Repeat Accuracy ±0.1% or 20ms, whichever is greater **Setting Accuracy** ±2% or 50ms, whichever is greater

Reset Time ≤ 50ms **Recycle Time** ≤ 150ms

Time Delay vs Temp.

& Voltage ±2%

Indicator LED glows during timing; relay is energized

Input

12, 24, or 110VDC; 24, 120, or 230VAC Voltage Tolerance

12VDC & 24VDC/AC -15% - +20% 110 to 230VAC/DC -20% - +10% **AC Line Frequency** 50/60 Hz **Power Consumption** ≤ 3.25W

Output

Electromechanical relay Type

DPDT Form

10A resistive @ 120/240VAC & 28VDC; Rating

1/3 hp @ 120/240VAC

Life Mechanical - 1 x107; Electrical - 1 x 106

Protection

Polarity DC units are reverse polarity protected

≥ 1500V RMS input to output **Isolation Voltage**

Mechanical

Mounting Plug-in socket

H 81.3 mm (3.2"); **W** 60.7 mm (2.4"); **Dimensions**

D 45.2 mm (1.8")

Termination Octal 8-pin plug-in

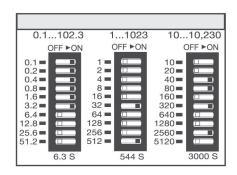
Environmental

Operating/Storage

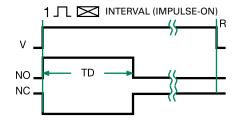
-20° to 65°C / -30° to 85°C Temperature

Weight \approx 6 oz (170 g)

Digi-Set Binary Switch Operation



Function Diagram



V = VoltageNO = Normally **Open Contact** NC = Normally Closed Contact TD = Time Delay R = Reset

المحال = Undefined Time

^{**} For CE approved applications, power must be removed from the unit when a switch position is changed.