

Chipsmall Limited consists of a professional team with an average of over 10 year of expertise in the distribution of electronic components. Based in Hongkong, we have already established firm and mutual-benefit business relationships with customers from, Europe, America and south Asia, supplying obsolete and hard-to-find components to meet their specific needs.

With the principle of "Quality Parts, Customers Priority, Honest Operation, and Considerate Service", our business mainly focus on the distribution of electronic components. Line cards we deal with include Microchip, ALPS, ROHM, Xilinx, Pulse, ON, Everlight and Freescale. Main products comprise IC, Modules, Potentiometer, IC Socket, Relay, Connector. Our parts cover such applications as commercial, industrial, and automotives areas.

We are looking forward to setting up business relationship with you and hope to provide you with the best service and solution. Let us make a better world for our industry!



# Contact us

Tel: +86-755-8981 8866 Fax: +86-755-8427 6832

Email & Skype: info@chipsmall.com Web: www.chipsmall.com

Address: A1208, Overseas Decoration Building, #122 Zhenhua RD., Futian, Shenzhen, China









## TDR SERIES

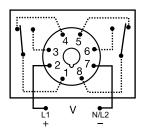
### Relay Output, Recycling Time Delay Relay







### **Wiring Diagram**



Relay contacts are isolated

### **Description**

The TDR Series of time-delay relays are comprised of digital circuitry and an isolated, 10A relay output. The ON and OFF delays are selected by means of two, ten position binary switches, which allow the setting of the desired delay to be precise every time.

#### Operation (Recycling - ON Time First)

Upon application of input voltage, the green LED glows, the output relay is energized, the red LED glows, and the T1 ON time begins. At the end of the ON time, the output de-energizes, the red LED turns OFF and the T2, OFF time begins. At the end of the OFF time, the output relay energizes and the cycle repeats as long as input voltage is applied.

Reset: Removing input voltage resets the output and time delays, and returns the sequence to the first delay.

### Operation (Recycling - OFF Time First)

Upon application of input voltage, the green LED glows, the T1 OFF time begins, the load is OFF. At the end of the OFF time, the T2 ON time begins, the load energizes, and the red LED glows. At the end of the ON time the load de-energizes and the red LED turns OFF. The cycle repeats until input voltage is removed.

**Reset:** Removing input voltage resets the output and the sequence to the OFF time.

#### **Features & Benefits**

FEATURES	BENEFITS	
ON & OFF time delay settings	Independent adjustment allows for greater flexibility	
3 Time Ranges Available (0.1s to 2.8h)	Makes it versatile for use in many applications	
Microcontroller based	Repeat Accuracy + / - 0.1% or 20 ms, whichever is greater; Setting Accuracy + / - 2% or 50 ms, whichever is greater	
DIP switch adjustment	Provides first time setting accuracy	
Isolated output contacts	Allows control of loads for AC or DC voltages	
LED indication (select models)	Provides visual indication of relay status	

### **Ordering Information**

MODEL	INPUT VOLTAGE	LED	SEQUENCE	ON TIME (SEC)	OFF TIME (SEC)
TDR1A22	12VDC		ON time first	1-1023 in 1s increments	1-1023 in 1s increments
TDR2A23	24VAC	X	ON time first	1-1023 in 1s increments	10-10230 in 10s increments
TDR4A11	120VAC	Х	ON time first	0.1-102.3 in 0.1s increments	0.1-102.3 in 0.1s increments
TDR4A12	120VAC	X	ON time first	0.1-102.3 in 0.1s increments	1-1023 in 1s increments
TDR4A13	120VAC	Х	ON time first	0.1-102.3 in 0.1s increments	10-10230 in 10s increments
TDR4A22	120VAC	Х	ON time first	1-1023 in 1s increments	1-1023 in 1s increments
TDR4A23	120VAC	Х	ON time first	1-1023 in 1s increments	10-10230 in 10s increments
TDR4A33	120VAC	Х	ON time first	10-10230 in 10s increments	10-10230 in 10s increments
TDR4B22	120VAC	Х	OFF time first	1-1023 in 1s increments	1-1023 in 1s increments
TDR4B23	120VAC	Х	OFF time first	1-1023 in 1s increments	10-10230 in 10s increments
TDR6A22	230VAC	Х	ON time first	1-1023 in 1s increments	1-1023 in 1s increments

If you don't find the part you need, call us for a custom product 800-843-8848

### TDR SERIES

#### **Accessories**



#### **BZ1 Front Panel Mount Kit**

Provides an easy method of through-the-panel mounting of 8- or 11-pin plug-in timers, flashers, and other controls.



#### NDS-8 Octal 8-pin Socket

8-pin 35mm DIN rail or surface mount. Rated at 10A @ 300VAC. Surface mounted with two #6 (M 3.5 x 0.6) screws or snaps onto a 35 mm DIN rail. Uses PSC8 hold-down clips.



#### **PSC8 Hold-down Clips**

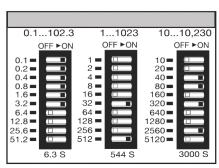
Securely mounts plug-in controls in any position. Provides protection against vibration. Use with NDS-8 Octal Socket. Sold in pairs.



#### C103PM (AL) DIN Rail

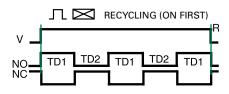
35 mm aluminum DIN rail available in a 36 in. (91.4 cm) length.

### **Binary Switch Operation**



<sup>\*\*</sup> For CE approved applications, power must be removed from the unit when a switch position is changed.

### **Function Diagram**



V = VoltageNO = Normally Open Contact NC = Normally **Closed Contact** TD1, TD2 = Time Delay R = Reset

### **Specifications**

**Time Delay** 

**Repeat Accuracy** 

**Setting Accuracy** 

Type Digital integrated circuitry 0.1 - 102.3s in 0.1s increments Range\*\* 1 - 1023s in 1s increments

> 10 - 10.230s in 10s increments ±0.1% or 20ms, whichever is greater ±2% or 50ms, whichever is greater

**Reset Time** ≤ 50ms **Recycle Time** ≤ 150ms Time Delay vs Temp.

& Voltage ±5%

Input

Voltage 12. 24/28. or 110VDC: 24. 120. or 230VAC

**Tolerance** 

**12VDC & 24VDC/AC** -15% - 20% 110 to 230VAC/DC -20% - 10% AC Line Frequency/DC Ripple 50/60 Hz/<=10% **Power Consumption** ≤ 3.25W

**Input LED Indicator** Green; on when input voltage is applied

Output

Type Electromechanical relay

Form DPDT

10A resistive @ 120/240VAC & 28VDC; Rating

1/3 hp @ 120/240VAC

Life Mechanical - 1 x 107; Electrical - 1 x 106

250VAC

Max. Switching Voltage **Relay LED Indicator** Red; ON when output relay energizes

**Protection** 

**Isolation Voltage** ≥ 1500V RMS input to output

**Insulation Resistance**  $\geq 100~M\Omega$ 

**Polarity** DC units reverse polarity protected

Mechanical

Mounting Plug-in socket **Dimensions H** 81.3 mm (3.2"); **W** 60.7 mm (2.39");

**D** 45.2 mm (1.78")

**Termination** Octal 8-pin plug-in **Environmental** 

Operating/Storage

-20° to 65°C/-30° to 85°C **Temperature** 

Weight  $\approx$  6 oz (170 g)