

Chipsmall Limited consists of a professional team with an average of over 10 year of expertise in the distribution of electronic components. Based in Hongkong, we have already established firm and mutual-benefit business relationships with customers from, Europe, America and south Asia, supplying obsolete and hard-to-find components to meet their specific needs.

With the principle of "Quality Parts, Customers Priority, Honest Operation, and Considerate Service", our business mainly focus on the distribution of electronic components. Line cards we deal with include Microchip, ALPS, ROHM, Xilinx, Pulse, ON, Everlight and Freescale. Main products comprise IC, Modules, Potentiometer, IC Socket, Relay, Connector. Our parts cover such applications as commercial, industrial, and automotives areas.

We are looking forward to setting up business relationship with you and hope to provide you with the best service and solution. Let us make a better world for our industry!



Contact us

Tel: +86-755-8981 8866 Fax: +86-755-8427 6832

Email & Skype: info@chipsmall.com Web: www.chipsmall.com

Address: A1208, Overseas Decoration Building, #122 Zhenhua RD., Futian, Shenzhen, China










Low Current 10 mm 7-Segment Display



DESCRIPTION

The TDSL31.0 series are 10 mm character seven segment low current LED displays in a very compact package.

The displays are designed for a viewing distance up to 6 m and available in high efficiency red. The grey package surface and the evenly lighted untinted segments provide an optimum on-off contrast.

All displays are categorized in luminous intensity groups. That allows users to assemble displays with uniform appearence.

Typical applications include instruments, panel meters, point-of-sale terminals and household equipment.

FEATURES

- Low power consumption
- Suitable for DC and multiplex operation
- · Evenly lighted segments
- · Grey package surface
- Untinted segments
- · Luminous intensity categorized
- · Wide viewing angle
- Material categorization: For definitions of compliance please see www.vishay.com/doc?99912



- Panel meters
- Test- and measure-equipment
- · Point-of-sale terminals

PRODUCT GROUP AND PACKAGE DATA

Product group: Display

• Package: 10 mm

Product series: Low current
Angle of half intensity: ± 50°

PARTS TABLE															
PART COLOR		LUMINOUS INTENSITY (µcd)		at I _F	(nm)		at I _F	FORWARD VOLTAGE (V)		at I _F	CIRCUITRY				
		MIN.	TYP.	MAX.	(mA)	MIN.	TYP.	MAX.	(mA)	MIN.	TYP.	MAX.	(mA)		
TDSL3150	Red	180	260	-	2	612	-	625	2	-	1.8	2.4	2	Common anode	
TDSL3150-G	Red	450	-	900	2	612	-	625	2	-	1.8	2.4	2	Common anode	
TDSL3160	Red	180	260	-	2	612	-	625	2	-	1.8	2.4	2	Common cathode	

ABSOLUTE MAXIMUM RATINGS ($T_{amb} = 25$ °C, unless otherwise specified) TDSL3150, TDSL3160						
PARAMETER	TEST CONDITION	SYMBOL	VALUE	UNIT		
Reverse voltage per segment		V _R	6	V		
DC forward current per segment		I _F	15	mA		
Peak forward current per segment		I _{FM}	45	mA		
Surge forward current per segment	$t_p \le 10 \ \mu s$ (non repetitive)	I _{FSM}	100	mA		
Power dissipation	T _{amb} ≤ 45 °C	P _V	320	mW		
Junction temperature		Tj	100	°C		
Operating temperature range		T _{amb}	- 40 to + 85	°C		
Storage temperature range		T _{stg}	- 40 to + 85	°C		
Soldering temperature	$t \le 3$ s, 2 mm below seating plane	T _{sd}	260	°C		
Thermal resistance LED junction/ambient		R _{thJA}	180	K/W		



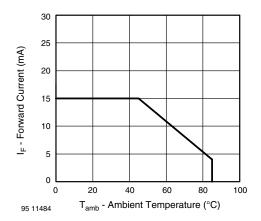
OPTICAL AND ELECTRICAL CHARACTERISTICS (T _{amb} = 25 °C, unless otherwise specified) TDSL3150, TDSL3160, RED							
PARAMETER	TEST CONDITION	PART	SYMBOL	MIN.	TYP.	MAX.	UNIT
		TDSL3150	I _V	180	260	-	μcd
Luminous intensity per segment (1) (digit average)	I _F = 2 mA	TDSL3150-G		450	-	900	
(digit average)		TDSL3160		180	260	-	
Dominant wavelength	I _F = 2 mA		λ_{d}	612	-	625	nm
Peak wavelength	$I_F = 2 \text{ mA}$		λ_{p}	-	635	-	nm
Angle of half intensity	I _F = 2 mA	TDSL3150,	φ	-	± 50	-	deg
	I _F = 2 mA	TDSL3150-G,	V _F	-	1.8	2.4	V
Forward voltage per segment	I _F = 20 mA	TDSL3160	V_{F}	-	2.7	3	V
Reverse voltage per segment	I _F = 10 μA		V _R	6	20	-	V
Junction capacitance	V _R = 0 V, f = 1 MHz		Cj	-	30	-	pF

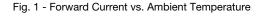
Note

⁽¹⁾ I_{Vmin.} and I_V groups are mean values of all segments (a to g, D1 to D4), matching factor within segments is ≥ 0.5, excluding decimal points and colon.

LUMINOUS INTENSITY CLASSIFICATION						
GROUP	LIGHT INTENSITY (µcd)					
STANDARD	MIN.	MAX.				
E	180	360				
F	280	560				
G	450	900				
Н	700	1400				
I	1100	2200				
K	1800	3600				

TYPICAL CHARACTERISTICS (T_{amb} = 25 °C, unless otherwise specified)





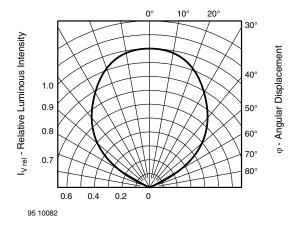


Fig. 2 - Relative Luminous Intensity vs. Angular Displacement

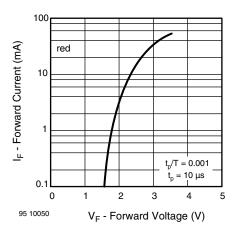


Fig. 3 - Forward Current vs. Forward Voltage

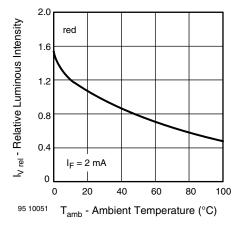


Fig. 4 - Relative Luminous Intensity vs. Ambient Temperature

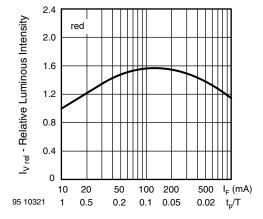


Fig. 5 - Relative Luminous Intensity vs. Forward Current/Duty Cycle

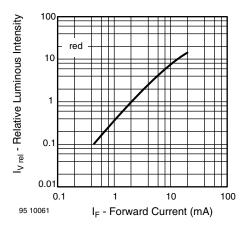


Fig. 6 - Relative Luminous Intensity vs. Forward Current

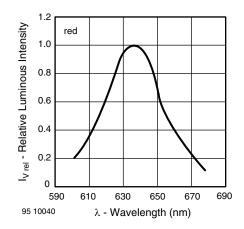


Fig. 7 - Relative Intensity vs. Wavelength

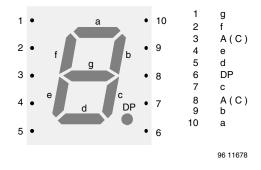
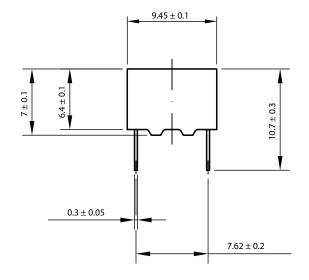
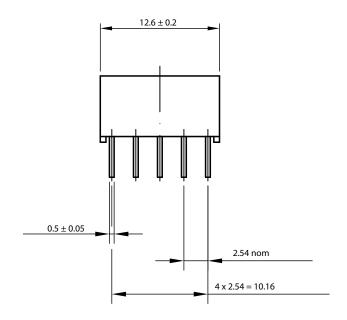


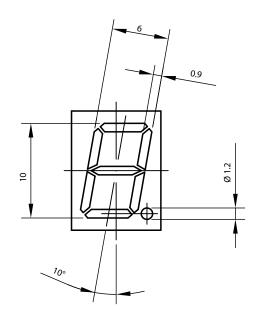
Fig. 8 - TDSL31..

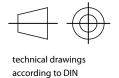


PACKAGE DIMENSIONS in millimeters









specifications

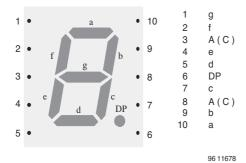
Drawing-No.: 6.544-5093.01-4 Issue: 2; 23.03.2012



Rev. 1.1, 07-Jul-04

Vishay Semiconductors

Pin Connections 10 mm



Document Number 83993 www.vishay.com

Pin Connections 10 mm

Vishay Semiconductors



Ozone Depleting Substances Policy Statement

It is the policy of Vishay Semiconductor GmbH to

- 1. Meet all present and future national and international statutory requirements.
- 2. Regularly and continuously improve the performance of our products, processes, distribution and operatingsystems with respect to their impact on the health and safety of our employees and the public, as well as their impact on the environment.

It is particular concern to control or eliminate releases of those substances into the atmosphere which are known as ozone depleting substances (ODSs).

The Montreal Protocol (1987) and its London Amendments (1990) intend to severely restrict the use of ODSs and forbid their use within the next ten years. Various national and international initiatives are pressing for an earlier ban on these substances.

Vishay Semiconductor GmbH has been able to use its policy of continuous improvements to eliminate the use of ODSs listed in the following documents.

- 1. Annex A, B and list of transitional substances of the Montreal Protocol and the London Amendments respectively
- 2. Class I and II ozone depleting substances in the Clean Air Act Amendments of 1990 by the Environmental Protection Agency (EPA) in the USA
- 3. Council Decision 88/540/EEC and 91/690/EEC Annex A, B and C (transitional substances) respectively.

Vishay Semiconductor GmbH can certify that our semiconductors are not manufactured with ozone depleting substances and do not contain such substances.

We reserve the right to make changes to improve technical design and may do so without further notice.

Parameters can vary in different applications. All operating parameters must be validated for each customer application by the customer. Should the buyer use Vishay Semiconductors products for any unintended or unauthorized application, the buyer shall indemnify Vishay Semiconductors against all claims, costs, damages, and expenses, arising out of, directly or indirectly, any claim of personal damage, injury or death associated with such unintended or unauthorized use.

> Vishay Semiconductor GmbH, P.O.B. 3535, D-74025 Heilbronn, Germany Telephone: 49 (0)7131 67 2831, Fax number: 49 (0)7131 67 2423

www.vishay.com Document Number 83993 Rev. 1.1, 07-Jul-04



Legal Disclaimer Notice

Vishay

Disclaimer

ALL PRODUCT, PRODUCT SPECIFICATIONS AND DATA ARE SUBJECT TO CHANGE WITHOUT NOTICE TO IMPROVE RELIABILITY, FUNCTION OR DESIGN OR OTHERWISE.

Vishay Intertechnology, Inc., its affiliates, agents, and employees, and all persons acting on its or their behalf (collectively, "Vishay"), disclaim any and all liability for any errors, inaccuracies or incompleteness contained in any datasheet or in any other disclosure relating to any product.

Vishay makes no warranty, representation or guarantee regarding the suitability of the products for any particular purpose or the continuing production of any product. To the maximum extent permitted by applicable law, Vishay disclaims (i) any and all liability arising out of the application or use of any product, (ii) any and all liability, including without limitation special, consequential or incidental damages, and (iii) any and all implied warranties, including warranties of fitness for particular purpose, non-infringement and merchantability.

Statements regarding the suitability of products for certain types of applications are based on Vishay's knowledge of typical requirements that are often placed on Vishay products in generic applications. Such statements are not binding statements about the suitability of products for a particular application. It is the customer's responsibility to validate that a particular product with the properties described in the product specification is suitable for use in a particular application. Parameters provided in datasheets and / or specifications may vary in different applications and performance may vary over time. All operating parameters, including typical parameters, must be validated for each customer application by the customer's technical experts. Product specifications do not expand or otherwise modify Vishay's terms and conditions of purchase, including but not limited to the warranty expressed therein.

Except as expressly indicated in writing, Vishay products are not designed for use in medical, life-saving, or life-sustaining applications or for any other application in which the failure of the Vishay product could result in personal injury or death. Customers using or selling Vishay products not expressly indicated for use in such applications do so at their own risk. Please contact authorized Vishay personnel to obtain written terms and conditions regarding products designed for such applications.

No license, express or implied, by estoppel or otherwise, to any intellectual property rights is granted by this document or by any conduct of Vishay. Product names and markings noted herein may be trademarks of their respective owners.