imall

Chipsmall Limited consists of a professional team with an average of over 10 year of expertise in the distribution of electronic components. Based in Hongkong, we have already established firm and mutual-benefit business relationships with customers from, Europe, America and south Asia, supplying obsolete and hard-to-find components to meet their specific needs.

With the principle of "Quality Parts, Customers Priority, Honest Operation, and Considerate Service", our business mainly focus on the distribution of electronic components. Line cards we deal with include Microchip, ALPS, ROHM, Xilinx, Pulse, ON, Everlight and Freescale. Main products comprise IC, Modules, Potentiometer, IC Socket, Relay, Connector. Our parts cover such applications as commercial, industrial, and automotives areas.

We are looking forward to setting up business relationship with you and hope to provide you with the best service and solution. Let us make a better world for our industry!




Contact us

Tel: +86-755-8981 8866 Fax: +86-755-8427 6832 Email & Skype: info@chipsmall.com Web: www.chipsmall.com Address: A1208, Overseas Decoration Building, #122 Zhenhua RD., Futian, Shenzhen, China



Vishay Semiconductors

High Intensity Red Low Current 7-Segment Display



www.vishay.com

DESCRIPTION

This series defines a new standard for low current displays. It is a single digit 7-segment LED display utilizing AllnGaP technology in color red.

The supreme light intensity allows applications under direct sunlight or "black front" designs by using tinted filter glass in front of the display.

Typical 1500 μ cd at 1 mA is best in class performance for applications with very limited power supply. The maximum forward current of 10 mA is allowed for an ambient temperature range of - 40 °C to + 85 °C without current derating.

Crosstalk between segments is possible at drive currents above 5 mA per segment. Therefore it is recommend to apply more than 5 mA only under direct sunlight or with tinted filter glass.

FEATURES

- 1500 µcd typical at 1 mA
- Very low power consumption
- Wide viewing angle
- Grey package surface
- Light intensity categorized at I_F = 1 mA
- Material categorization: For definitions of compliance please see <u>www.vishay.com/doc?99912</u>

APPLICATIONS

- Battery driven instruments
- Telecom devices
- Home appliances
- Instrumentation
- POS terminals

PRODUCT GROUP AND PACKAGE DATA

- Product group: Display
- Package: 7 mm
- Product series: Low current
- Angle of half intensity: ± 50°

PARTS TABLE															
PART COLOR		LUMINOUS INTENSITY (µcd)		at WAVELENGTH I _F (nm)		at I _F	FORWARD VOLTAGE (V)		at I _F	CIRCUITRY					
		MIN.	TYP.	MAX.	(mA)	MIN.	TYP.	MAX.	(mA)	MIN.	TYP.	MAX.	(mA)		
TDSR0750	Red	180	-	2200	1	-	640	-	1	-	1.8	2.4	1	Common anode	
TDSR0750-HI	Red	700	-	2200	1	-	640	-	1	-	1.8	2.4	1	Common anode	
TDSR0760	Red	180	-	2200	1	-	640	-	1	-	1.8	2.4	1	Common cathode	

ABSOLUTE MAXIMUM RATINGS (T $_{amb}$ = 25 °C, unless otherwise specified) TDSR0750, TDSR0750-HI, TDSR0760

103R0730, 103R0730-RI, 103R0760							
PARAMETER	TEST CONDITION	SYMBOL	VALUE	UNIT			
Reverse voltage per segment		V _R	5	V			
DC forward current per segment		١ _F	10	mA			
Peak forward current per segment	$t_p \le 10 \ \mu s$, duty cycle 1/10	I _{FM}	50	mA			
Power dissipation	T _{amb} ≤ 85 °C	Pv	185	mW			
Junction temperature		Tj	105	°C			
Operating temperature range		T _{amb}	- 40 to + 85	°C			
Storage temperature range		T _{stg}	- 40 to + 85	°C			
Soldering temperature	$t \leq 3 \; \text{s}, 2 \; \text{mm}$ below seating plane	T _{sd}	260	°C			
Thermal resistance LED junction/ambient		R _{thJA}	100	K/W			

RoHS

COMPLIAN



www.vishay.com

Vishay Semiconductors

OPTICAL AND ELECTRICAL CHARACTERISTICS ($T_{amb} = 25$ °C, unless otherwise specified) TDSR0750, TDSR0750-HI, TDSR0760, RED							
PARAMETER	TEST CONDITION	PART	SYMBOL	MIN.	TYP.	MAX.	UNIT
	I _F = 1 mA	TDSR0750	Ι _V	180	-	2200	μcd
Luminous intensity per segment (digit average)		TDSR0750-HI		700	-	2200	
(digit avoidgo)		TDSR0760		180	-	2200	
Dominant wavelength	I _F = 1 mA		λ _d	-	640	-	nm
Peak wavelength	I _F = 1 mA	TDSR0750,	λρ	-	650	-	nm
Forward voltage per segment or DP	I _F = 1 mA	TDSR0750-HI, TDSR0760	V _F	-	1.8	2.4	V
Reverse voltage per segment or DP	V _R = 6 V		I _R	-	10	-	μA

LUMINOUS INTENSITY CLASSIFICATION						
GROUP	LIGHT INTENSITY (µcd)					
STANDARD	MIN.	MAX.				
E	180	360				
F	280	560				
G	450	900				
н	700	1400				
I	1100	2200				

Note

• The above type numbers represent the order groups which include only a few brightness groups. Only one group will be shipped in one tube (there will be no mixing of two groups in one tube).

In order to ensure availability, single brightness groups will not be orderable.

TYPICAL CHARACTERISTICS (T_{amb} = 25 °C, unless otherwise specified)

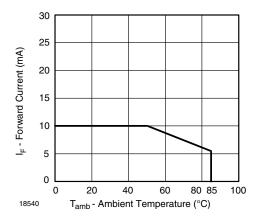


Fig. 1 - Forward Current vs. Ambient Temperature

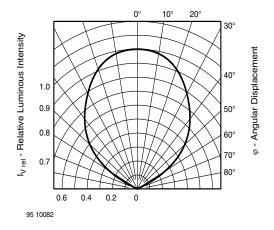


Fig. 2 - Relative Luminous Intensity vs. Angular Displacement



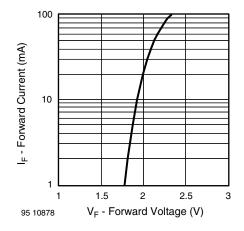


Fig. 3 - Forward Current vs. Forward Voltage

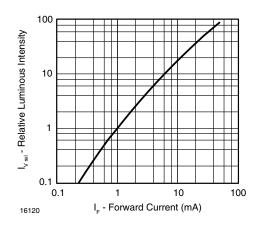


Fig. 4 - Relative Luminous Intensity vs. Forward Current

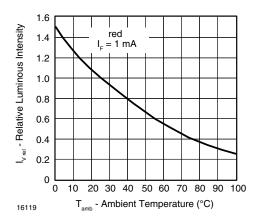


Fig. 5 - Relative Luminous Intensity vs. Ambient Temperature

Vishay Semiconductors

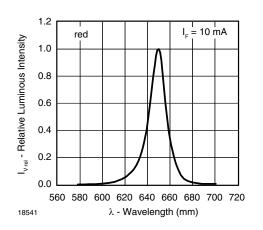


Fig. 6 - Relative Luminous Intensity vs. Ambient Temperature

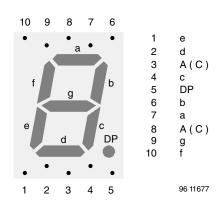


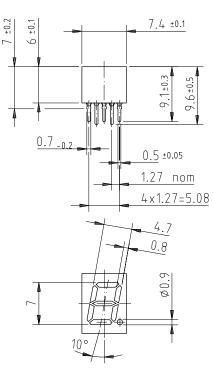
Fig. 7 - TDSR07..

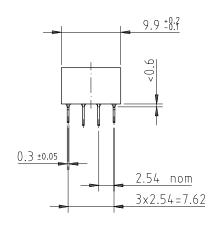
3

For technical questions, contact: <u>LED@Vishay.com</u> THIS DOCUMENT IS SUBJECT TO CHANGE WITHOUT NOTICE. THE PRODUCTS DESCRIBED HEREIN AND THIS DOCUMENT ARE SUBJECT TO SPECIFIC DISCLAIMERS, SET FORTH AT <u>www.vishay.com/doc?91000</u>



PACKAGE DIMENSIONS FOR TDSR07.. in millimeters







Drawing-No.: 6.544-5083.01-4 Issue: 1; 21.11.95 95 11342

TDSR0750, TDSR0760

Vishay Semiconductors

THIS DOCUMENT IS SUBJECT TO CHANGE WITHOUT NOTICE. THE PRODUCTS DESCRIBED HEREIN AND THIS DOCUMENT ARE SUBJECT TO SPECIFIC DISCLAIMERS, SET FORTH AT www.vishay.com/doc?91000



Vishay

Disclaimer

ALL PRODUCT, PRODUCT SPECIFICATIONS AND DATA ARE SUBJECT TO CHANGE WITHOUT NOTICE TO IMPROVE RELIABILITY, FUNCTION OR DESIGN OR OTHERWISE.

Vishay Intertechnology, Inc., its affiliates, agents, and employees, and all persons acting on its or their behalf (collectively, "Vishay"), disclaim any and all liability for any errors, inaccuracies or incompleteness contained in any datasheet or in any other disclosure relating to any product.

Vishay makes no warranty, representation or guarantee regarding the suitability of the products for any particular purpose or the continuing production of any product. To the maximum extent permitted by applicable law, Vishay disclaims (i) any and all liability arising out of the application or use of any product, (ii) any and all liability, including without limitation special, consequential or incidental damages, and (iii) any and all implied warranties, including warranties of fitness for particular purpose, non-infringement and merchantability.

Statements regarding the suitability of products for certain types of applications are based on Vishay's knowledge of typical requirements that are often placed on Vishay products in generic applications. Such statements are not binding statements about the suitability of products for a particular application. It is the customer's responsibility to validate that a particular product with the properties described in the product specification is suitable for use in a particular application. Parameters provided in datasheets and / or specifications may vary in different applications and performance may vary over time. All operating parameters, including typical parameters, must be validated for each customer application by the customer's technical experts. Product specifications do not expand or otherwise modify Vishay's terms and conditions of purchase, including but not limited to the warranty expressed therein.

Except as expressly indicated in writing, Vishay products are not designed for use in medical, life-saving, or life-sustaining applications or for any other application in which the failure of the Vishay product could result in personal injury or death. Customers using or selling Vishay products not expressly indicated for use in such applications do so at their own risk. Please contact authorized Vishay personnel to obtain written terms and conditions regarding products designed for such applications.

No license, express or implied, by estoppel or otherwise, to any intellectual property rights is granted by this document or by any conduct of Vishay. Product names and markings noted herein may be trademarks of their respective owners.