

Chipsmall Limited consists of a professional team with an average of over 10 year of expertise in the distribution of electronic components. Based in Hongkong, we have already established firm and mutual-benefit business relationships with customers from, Europe, America and south Asia, supplying obsolete and hard-to-find components to meet their specific needs.

With the principle of "Quality Parts, Customers Priority, Honest Operation, and Considerate Service", our business mainly focus on the distribution of electronic components. Line cards we deal with include Microchip, ALPS, ROHM, Xilinx, Pulse, ON, Everlight and Freescale. Main products comprise IC, Modules, Potentiometer, IC Socket, Relay, Connector. Our parts cover such applications as commercial, industrial, and automotives areas.

We are looking forward to setting up business relationship with you and hope to provide you with the best service and solution. Let us make a better world for our industry!



Contact us

Tel: +86-755-8981 8866 Fax: +86-755-8427 6832

Email & Skype: info@chipsmall.com Web: www.chipsmall.com

Address: A1208, Overseas Decoration Building, #122 Zhenhua RD., Futian, Shenzhen, China








TEMD1000, TEMD1020, TEMD1030, TEMD1040

www.vishay.com

Vishay Semiconductors

Silicon PIN Photodiode, RoHS Compliant



DESCRIPTION

TEMD1000 series are PIN photodiodes with high speed and high radiant sensitivity in black, surface mount plastic packages with lens and daylight blocking filter. Filter bandwidth is matched with 870 nm to 950 nm IR emitters.

FEATURES

- · Package type: surface mount
- Package form: GW, RGW, yoke, axial
- Dimensions (L x W x H in mm): 2.5 x 2 x 2.7
- Radiant sensitive area (in mm²): 0.23
- High radiant sensitivity
- Daylight blocking filter matched with 870 nm to 950 nm emitters
- Fast response times
- Angle of half sensitivity: $\varphi = \pm 15^{\circ}$
- Package matches with IR emitter series TSMF1000
- Floor life: 168 h, MSL 3, acc. J-STD-020
- Compliant to RoHS Directive 2002/95/EC and in accordance with WEEE 2002/96/EC

APPLICATIONS

- · High speed detector for infrared radiation
- Infrared remote control and free air data transmissionsystems, e.g. in combination with TSFFxxxx series IR emitters

PRODUCT SUMMARY				
COMPONENT	I _{ra} (μA)	φ (deg)	λ _{0.5} (nm)	
TEMD1000	6.0 to 13.0	± 15	790 to 1050	
TEMD1020	6.0 to 13.0	± 15	790 to 1050	
TEMD1030	6.0 to 13.0	± 15	790 to 1050	
TEMD1040	6.0 to 13.0	± 15	790 to 1050	

Note

Test conditions see table "Basic Characteristics"

ORDERING INFORMATION					
ORDERING CODE	DE PACKAGING REMARKS		PACKAGE FORM		
TEMD1000	Tape and reel	MOQ: 1000 pcs, 1000 pcs/reel	Reverse gullwing		
TEMD1020	Tape and reel	MOQ: 1000 pcs, 1000 pcs/reel	Gullwing		
TEMD1030	Tape and reel	MOQ: 1000 pcs, 1000 pcs/reel	Yoke		
TEMD1040	Bulk	MOQ: 1000 pcs, 1000 pcs/bulk	Axial leads		

Note

MOQ: minimum order quantity

ABSOLUTE MAXIMUM RATINGS (T _{amb} = 25 °C, unless otherwise specified)					
PARAMETER	TEST CONDITION	SYMBOL	VALUE	UNIT	
Reverse voltage		V_{R}	60	V	
Power dissipation	T _{amb} ≤ 25 °C	P _V	75	mW	
Junction temperature		T _j	100	°C	
Operating temperature range		T _{amb}	- 40 to + 85	°C	
Storage temperature range		T _{stg}	- 40 to + 100	°C	
Soldering temperature	t ≤ 5 s	T _{sd}	< 260	°C	

Rev. 2.4, 09-Aug-11 Document Number: 81564

www.vishay.com

Vishay Semiconductors

BASIC CHARACTERISTICS (T _{amb} = 25 °C, unless otherwise specified)						
PARAMETER	TEST CONDITION	SYMBOL	MIN.	TYP.	MAX.	UNIT
Forward voltage	I _F = 50 mA	V _F		1	1.3	V
Breakdown voltage	$I_R = 100 \ \mu A, E = 0$	V _(BR)	60			V
Reverse dark current	V _R = 10 V, E = 0	I _{ro}		1	10	nA
Diode capacitance	V _R = 5 V, f = 1 MHz, E = 0	C _D		1.8		pF
Reverse light current	$E_e = 1 \text{ mW/cm}^2, \lambda = 870 \text{ nm}, V_R = 5 \text{ V}$	I _{ra}	6.0	10	13.0	μΑ
	$E_e = 1 \text{ mW/cm}^2, \lambda = 950 \text{ nm}, \ V_R = 5 \text{ V}$	I _{ra}		12		μΑ
Temperature coefficient of Ira	$V_R = 5 \text{ V}, \ \lambda = 870 \text{ nm},$	TK _{lra}		0.2		%/K
Absolute spectral sensitivity	$V_R = 5 \text{ V}, \ \lambda = 870 \text{ nm}$	s(λ)		0.60		A/W
	$V_R = 5 \text{ V}, \ \lambda = 950 \text{ nm}$	s(λ)		0.55		A/W
Angle of half sensitivity		φ		± 15		deg
Wavelength of peak sensitivity		λ_{p}		940		nm
Range of spectral bandwidth		λ _{0.5}		790 to 1050		nm
Rise time	$V_R = 10 \text{ V}, R_L = 50 \Omega, \lambda = 820 \text{ nm}$	t _r		4		ns
Fall time	$V_R = 10 \text{ V}, R_L = 50 \Omega, \lambda = 820 \text{ nm}$	t _f		4		ns

BASIC CHARACTERISTICS (T_{amb} = 25 °C, unless otherwise specified)

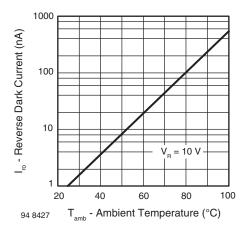


Fig. 1 - Reverse Dark Current vs. Ambient Temperature

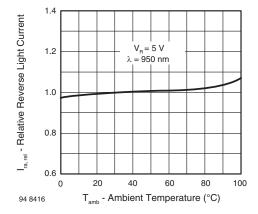


Fig. 2 - Relative Reverse Light Current vs. Ambient Temperature

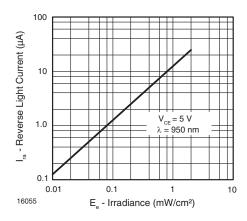


Fig. 3 - Reverse Light Current vs. Irradiance

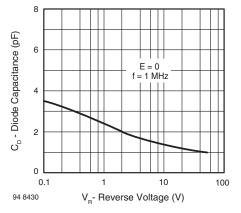


Fig. 4 - Diode Capacitance vs. Reverse Voltage

www.vishay.com

Vishay Semiconductors

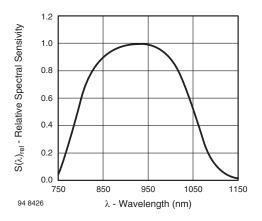


Fig. 5 - Relative Spectral Sensitivity vs. Wavelength

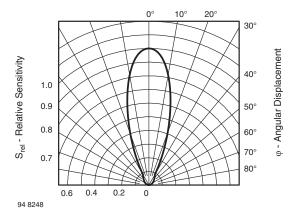


Fig. 6 - Relative Radiant Sensitivity vs. Angular Displacement

PRECAUTIONS FOR USE

1. Over-current-proof

Customer must apply resistors for protection, otherwise slight voltage shift will cause big current change (burn out will happen).

2. Storage

- Storage temperature and rel. humidity conditions are:
 C to 35 °C, R.H. 60 %.
- Floor life must not exceed 168 h, acc. to JEDEC level 3, J-STD-020.
 - Once the package is opened, the products should be used within a week. Otherwise, they should be kept in a damp proof box with desiccant.
 - Considering tape life, we suggest to use products within one year from production date.
- If opened more than one week in an atmosphere 5 °C to 35 °C, R.H. 60 %, devices should be treated at 60 °C \pm 5 °C for 15 h.
- If humidity indicator in the package shows pink color (normal blue), then devices should be treated with the same conditions as 2.3.

REFLOW SOLDER PROFILE

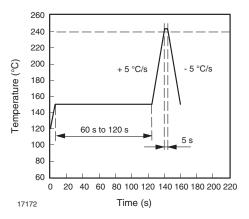
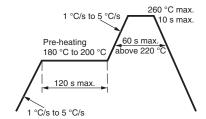


Fig. 7 - Lead Tin (SnPb) Reflow Solder Profile



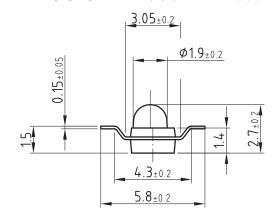
22566

Fig. 8 - Lead (Pb)-Free Reflow Solder Profile acc. J-STD-020

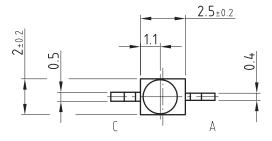
TEMD1000, TEMD1020, TEMD1030, TEMD1040

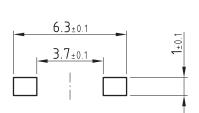
Vishay Semiconductors

PACKAGE DIMENSIONS in millimeters: **TEMD1000**









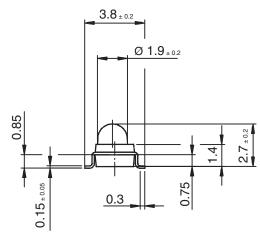
Solder pad proposal

Drawing-No.: 6.544-5326.02-4

Issue: 3; 02.04.03

16159

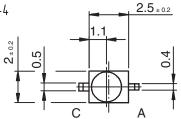
PACKAGE DIMENSIONS in millimeters: **TEMD1020**



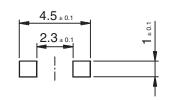


Drawing-No.: 6.544-5325.02-4

Issue: 3; 02.04.03



Solder pad proposal



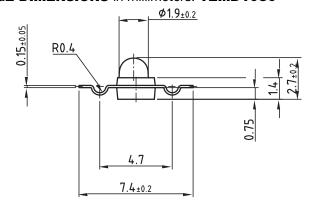
16160



TEMD1000, TEMD1020, TEMD1030, TEMD1040

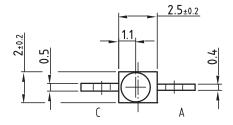
Vishay Semiconductors

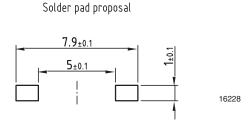
PACKAGE DIMENSIONS in millimeters: TEMD1030



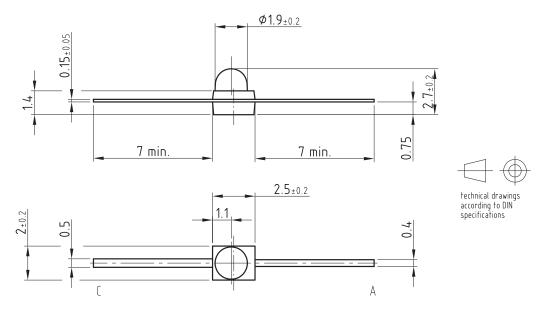
Drawing-No.: 6.544-5329.01-4 Issue: 4; 08.05.03







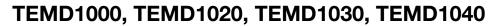
PACKAGE DIMENSIONS in millimeters: **TEMD1040**



Drawing-No.: 6.544-5339.02-4

Issue: 3; 02.04.03

16760

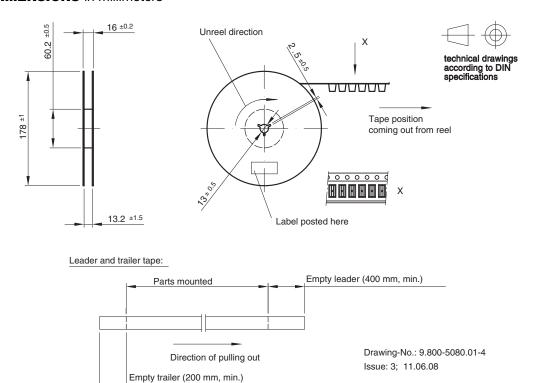


18033

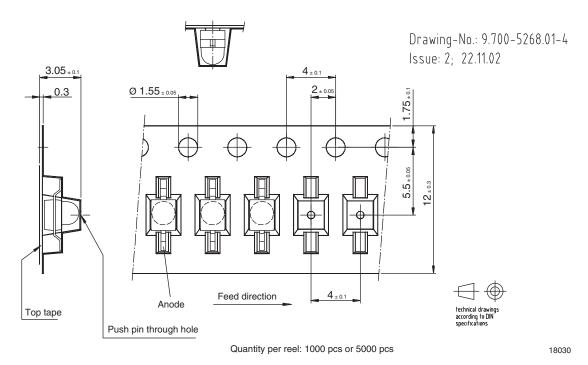


Vishay Semiconductors

REEL DIMENSIONS in millimeters



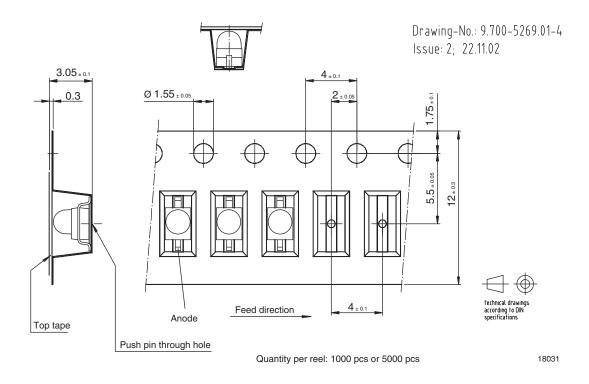
TAPING DIMENSIONS in millimeters: **TEMD1000**



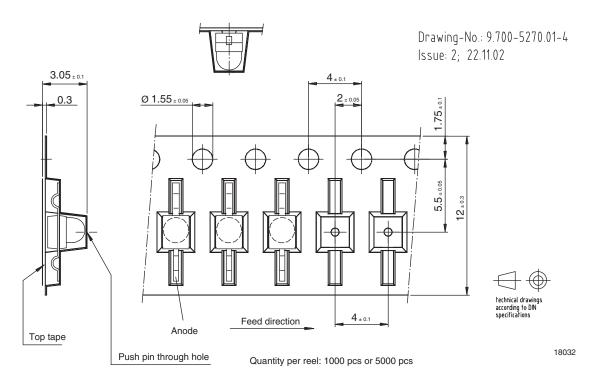
www.vishay.com

Vishay Semiconductors

TAPING DIMENSIONS in millimeters: **TEMD1020**



TAPING DIMENSIONS in millimeters: TEMD1030





Legal Disclaimer Notice

Vishay

Disclaimer

ALL PRODUCT, PRODUCT SPECIFICATIONS AND DATA ARE SUBJECT TO CHANGE WITHOUT NOTICE TO IMPROVE RELIABILITY, FUNCTION OR DESIGN OR OTHERWISE.

Vishay Intertechnology, Inc., its affiliates, agents, and employees, and all persons acting on its or their behalf (collectively, "Vishay"), disclaim any and all liability for any errors, inaccuracies or incompleteness contained in any datasheet or in any other disclosure relating to any product.

Vishay makes no warranty, representation or guarantee regarding the suitability of the products for any particular purpose or the continuing production of any product. To the maximum extent permitted by applicable law, Vishay disclaims (i) any and all liability arising out of the application or use of any product, (ii) any and all liability, including without limitation special, consequential or incidental damages, and (iii) any and all implied warranties, including warranties of fitness for particular purpose, non-infringement and merchantability.

Statements regarding the suitability of products for certain types of applications are based on Vishay's knowledge of typical requirements that are often placed on Vishay products in generic applications. Such statements are not binding statements about the suitability of products for a particular application. It is the customer's responsibility to validate that a particular product with the properties described in the product specification is suitable for use in a particular application. Parameters provided in datasheets and / or specifications may vary in different applications and performance may vary over time. All operating parameters, including typical parameters, must be validated for each customer application by the customer's technical experts. Product specifications do not expand or otherwise modify Vishay's terms and conditions of purchase, including but not limited to the warranty expressed therein.

Except as expressly indicated in writing, Vishay products are not designed for use in medical, life-saving, or life-sustaining applications or for any other application in which the failure of the Vishay product could result in personal injury or death. Customers using or selling Vishay products not expressly indicated for use in such applications do so at their own risk. Please contact authorized Vishay personnel to obtain written terms and conditions regarding products designed for such applications.

No license, express or implied, by estoppel or otherwise, to any intellectual property rights is granted by this document or by any conduct of Vishay. Product names and markings noted herein may be trademarks of their respective owners.