imall

Chipsmall Limited consists of a professional team with an average of over 10 year of expertise in the distribution of electronic components. Based in Hongkong, we have already established firm and mutual-benefit business relationships with customers from, Europe, America and south Asia, supplying obsolete and hard-to-find components to meet their specific needs.

With the principle of "Quality Parts, Customers Priority, Honest Operation, and Considerate Service", our business mainly focus on the distribution of electronic components. Line cards we deal with include Microchip, ALPS, ROHM, Xilinx, Pulse, ON, Everlight and Freescale. Main products comprise IC, Modules, Potentiometer, IC Socket, Relay, Connector. Our parts cover such applications as commercial, industrial, and automotives areas.

We are looking forward to setting up business relationship with you and hope to provide you with the best service and solution. Let us make a better world for our industry!



Contact us

Tel: +86-755-8981 8866 Fax: +86-755-8427 6832 Email & Skype: info@chipsmall.com Web: www.chipsmall.com Address: A1208, Overseas Decoration Building, #122 Zhenhua RD., Futian, Shenzhen, China



TIG056BF

N-Channel IGBT 430V, 240A, VCE(sat); 3.6V TO-220F-3FS



Features

- Low-saturation voltage
- Ultrahigh speed switching
- Enhansment type

Specifications

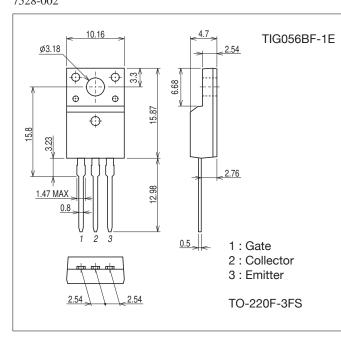
Absolute Maximum Ratings at Ta=25°C

Parameter	Symbol	Conditions	Ratings	Unit
Collector to Emitter Voltage	VCES		430	V
Gate to Emitter Voltage	VGES		±33	V
Collector Current (Pulse)	ICP	V _{GE} =15V, C _M =2000µF	240	А
Allowable Power Dissipation	PD	Tc=25°C	30	W
Channel Temperature	Tch		150	°C
Storage Temperature	Tstg		-55 to +150	°C

Stresses exceeding Maximum Ratings may damage the device. Maximum Ratings are stress ratings only. Functional operation above the Recommended Operating Conditions is not implied. Extended exposure to stresses above the Recommended Operating Conditions may affect device reliability.

Package Dimensions

unit : mm (typ) 7528-002




Ordering & Package Information

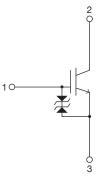
Device	Package	Shipping	memo	
TIG056BF-1E	TO-220F-3FS SC-67	50 pcs./magazine	Pb-Free	

Marking

· Protection diode in

Electrical Connection

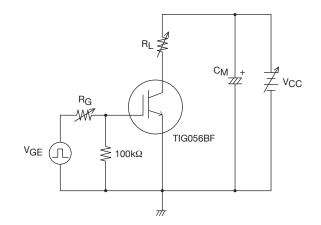


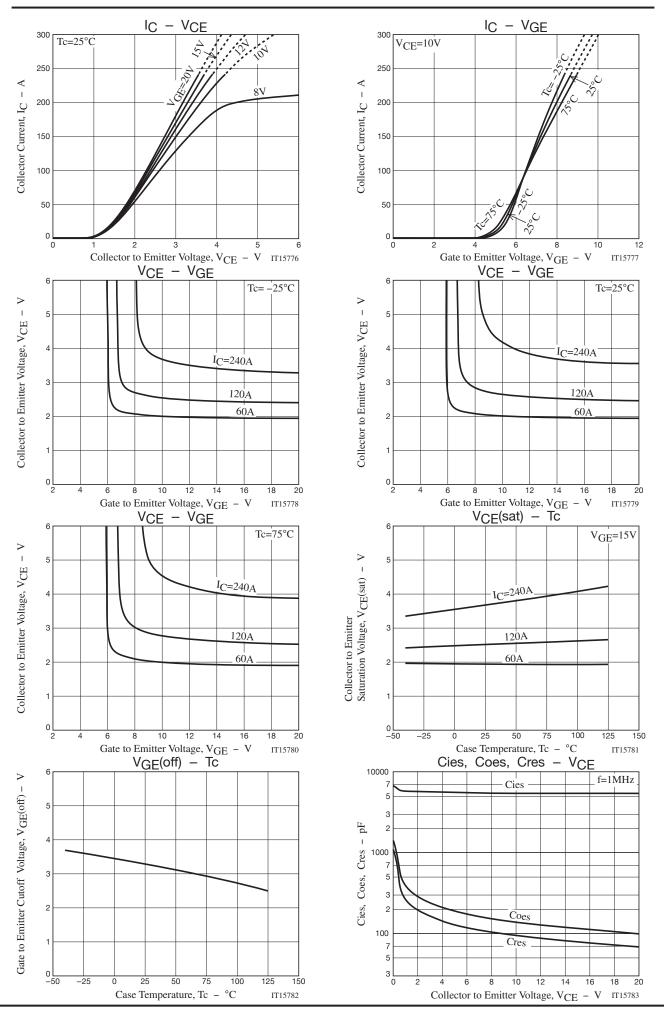


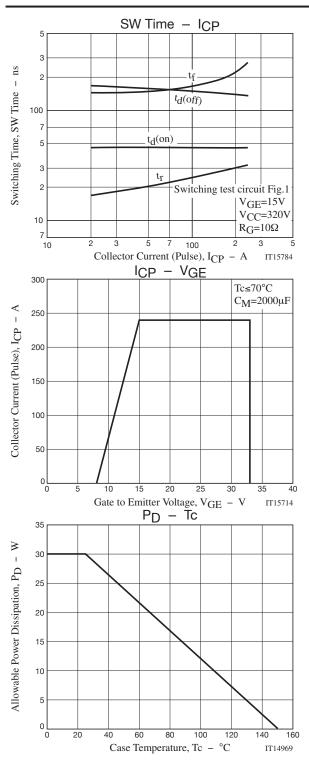
Electrical Characteristics at Ta=25°C

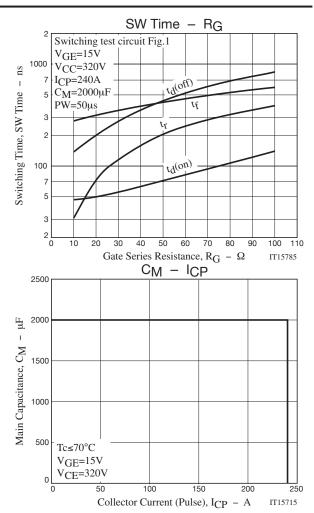
Parameter	Symbol	Conditions	Ratings			Unit
			min	typ	max	Unit
Collector to Emitter Breakdown Voltage	V(BR)CES	IC=2mA, VGE=0V	430			V
Collector to Emitter Cutoff Current	ICES	V _{CE} =320V, V _{GE} =0V			100	μA
Gate to Emitter Leakage Current	IGES	$V_{GE}=\pm 30V$, $V_{CE}=0V$			±10	μA
Gate to Emitter Threshold Voltage	V _{GE} (off)	V _{CE} =10V, I _C =1mA	2.5		5.0	V
Collector to Emitter Saturation Voltage	VCE(sat)	IC=240A, VGE=15V		3.6	5.0	V
Input Capacitance	Cies	V _{CE} =20V, f=1MHz		5500		pF
Output Capacitance	Coes			100		pF
Reverse Transfer Capacitance	Cres			70		pF
Turn-ON Delay Time	t _d (on)	- V _{CE} =320V, I _C =240A, V _{GE} =15V, R _G =10Ω		46		ns
Rise Time	tr			32		ns
Turn-OFF Delay Time	t _d (off)			140		ns
Fall Time	t _f			270		ns

Fig1 Large Current R Load Switching Circuit

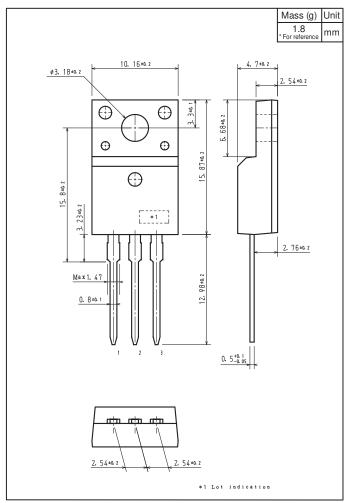








Outline Drawing TIG056BF-1E



Note on usage : TIG056BF has protection diode between gate and emitter but handling it requires sufficient care to be taken.

ON Semiconductor and the ON logo are registered trademarks of Semiconductor Components Industries, LLC (SCILLC). SCILLC owns the rights to a number of patents, trademarks, copyrights, trade secrets, and other intellectual property. A listing of SCILLC's product/patent coverage may be accessed at www.onsemi.com/site/pdf/Patent-Marking.pdf. SCILLC reserves the right to make changes without further notice to any products herein. SCILLC makes no warranty, representation or guarantee regarding the suitability of its products for any particular purpose, nor does SCILLC assume any liability arising out of the application or use of any product or circuit, and specifically disclaims any and all liability, including without limitation special, consequential or incidental damages. "Typical" parameters which may be provided in SCILLC data sheets and/or specifications can and do vary in different applications and actual performance may vary over time. All operating parameters, including "Typicals" must be validated for each customer application by customer's technical experts. SCILLC does not convey any license under its patent rights nor the rights of others. SCILLC products are not designed, intended, or authorized for use as components in systems intended for surgical implant into the body, or other applications intended to support or sustain life, or for any other application in which the failure of the SCILLC product could create a situation where personal injury or death may occur. Should Buyer purchase or use SCILLC products for any such unintended or unauthorized application, Buyer shall indemnify and hold SCILLC and its officers, employees, subsidiaries, affiliates, and distributors harmless against all claims, costs, damages, and expenses, and reasonable attorney fees arising out of, directly or indirectly, any claim of personal injury or death associated with such unintended or unauthorized use, even if such claim alleges that SCILLC was negligent regarding the design or manufacture of the part. SCILLC is an Equa