imall

Chipsmall Limited consists of a professional team with an average of over 10 year of expertise in the distribution of electronic components. Based in Hongkong, we have already established firm and mutual-benefit business relationships with customers from, Europe, America and south Asia, supplying obsolete and hard-to-find components to meet their specific needs.

With the principle of "Quality Parts, Customers Priority, Honest Operation, and Considerate Service", our business mainly focus on the distribution of electronic components. Line cards we deal with include Microchip, ALPS, ROHM, Xilinx, Pulse, ON, Everlight and Freescale. Main products comprise IC, Modules, Potentiometer, IC Socket, Relay, Connector. Our parts cover such applications as commercial, industrial, and automotives areas.

We are looking forward to setting up business relationship with you and hope to provide you with the best service and solution. Let us make a better world for our industry!



Contact us

Tel: +86-755-8981 8866 Fax: +86-755-8427 6832 Email & Skype: info@chipsmall.com Web: www.chipsmall.com Address: A1208, Overseas Decoration Building, #122 Zhenhua RD., Futian, Shenzhen, China



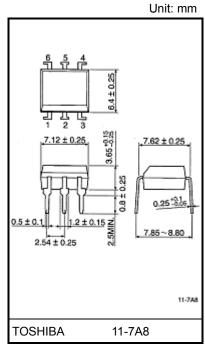
TOSHIBA Photocoupler GaAs Ired & Photo-Thyristor

TLP548J

Office Machine Household Use Equipment Solid State Relay Switching Power Supply

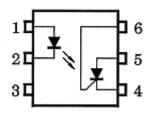
The TOSHIBA TLP548J consists of a photo-thyristor optically coupled to a gallium arsenide infrared emitting diode in a six lead plastic DIP package.

- Peak off-state voltage: 600 V (min)
- Trigger LED current: 7 mA (max)
- On-state current: 150 mA (max)
- Isolation voltage: 2500 Vrms (min)
- UL approved: UL1577, File No.E67349



Weight: 0.4 g (typ.)

Pin Configuration (top view)



1: ANODE (LED) 2: CATHODE (LED) 3: N.C. 4: CATHODE (SCR) 5: ANODE (SCR) 6: GATE

Absolute Maximum Ratings (Ta = 25°C)

	Characteristic	Symbol	Rating	Unit
LED	Forward current	lF	50	mA
	Forward current derating (Ta ≥ 53°C)	ΔI _F / °C	-0.7	mA / °C
	Peak forward current (100 µs pulse, 100 pps)	IFP	1	А
	Reverse voltage	VR	5	V
	Diode power dissipation	PD	100	mW
	Diode power dissipation derating (Ta ≥ 53°C)	ΔP _D /°C	-1.4	mW/°C
	Peak forward voltage (R_{GK} = 27k Ω)	Vdrm	600	V
	Peak reverse voltage (R_{GK} = 27k Ω)	Vrrm	600	V
	On-state current	I _{T (RMS)}	150	mA
or	On-state current derating (Ta ≥ 25°C)	ΔI _T / °C	-2.0	mA / °C
Detector	Peak on-state current (100 µs pulse, 120 pps)	ITP	3	А
	Peak one cycle surge current	ITSM	2	А
	Peak reverse gate voltage	V _{GM}	5	V
	Output power dissipation	Po	150	mW
	Output power dissipation derating (Ta \ge 25°C)	ΔP _o /°C	-1.5	mW / °C
Operat	ing temperature range	T _{opr}	-40 to 100	°C
Storag	e temperature range	T _{stg}	-55 to 125	°C
Lead s	oldering temperature (10 s)	T _{sol}	260	°C
Isolatio	on voltage (AC, 60 s, R.H. ≤ 60%) (Note 1)	BVS	2500	V _{rms}

Note: Using continuously under heavy loads (e.g. the application of high temperature/current/voltage and the significant change in temperature, etc.) may cause this product to decrease in the reliability significantly even if the operating conditions (i.e. operating temperature/current/voltage, etc.) are within the absolute maximum ratings. Please design the appropriate reliability upon reviewing the Toshiba Semiconductor Reliability Handbook ("Handling Precautions"/"Derating Concept and Methods") and individual reliability data (i.e. reliability test report and estimated failure rate, etc).

Note 1: Device Considered a two terminal device: pins 1, 2 and 3 shorted together and pins 4, 5 and 6 shorted together.

Recommended Operating Conditions

Characteristic	Symbol	Min	Тур.	Max	Unit
Supply voltage	VAC	_	_	240	Vac
Forward current	lF	10		25	mA
Operating temperature	Topr	-25		85	°C
Gate to cathode resistance	Rgk	_	27	33	kΩ
Gate to cathode capacity	Сдк	_	0.01	0.1	μF

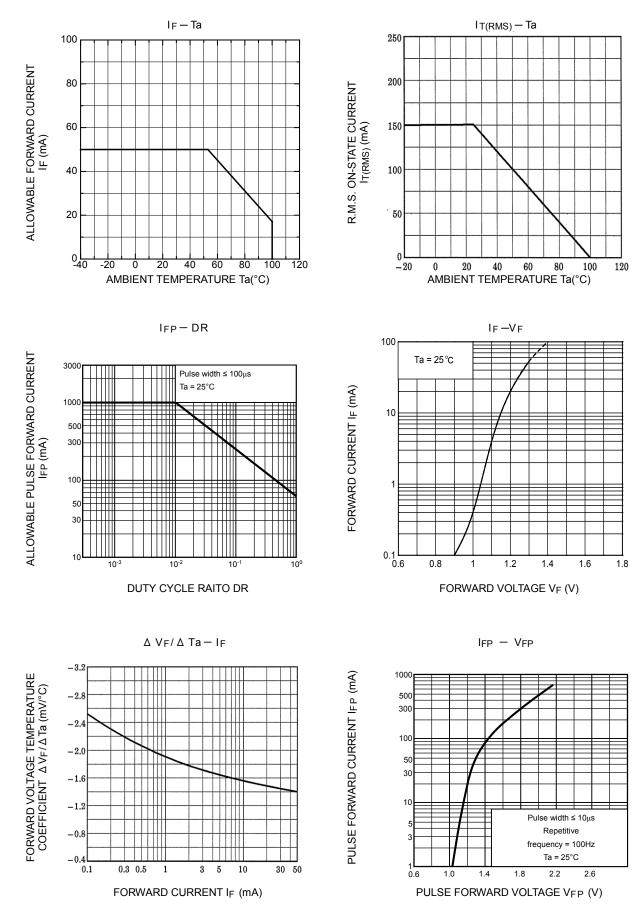
Note: Recommended operating conditions are given as a design guideline to obtain expected performance of the device. Additionally, each item is an independent guideline respectively. In developing designs using this product, please confirm specified characteristics shown in this document.

Electrical Characteristics (Ta = 25°C)

Characteristic		Symbol	Test Condition		Min	Тур.	Max	Unit
LED	Forward voltage	VF	IF = 10 mA		1.0	1.15	1.3	V
	Reverse current	IR	V _R = 5 V		-	_	10	μA
	Capacitance	CT	VF = 0 V, f = 1 MHz		-	30	_	pF
Detector	Off-state current	IDRM	VAK = 600 V, R _{GK} = 27 kΩ		_	—	5	μA
	Reverse current	IRRM	VκA = 600 V, R _{GK} = 27 kΩ		_	—	5	μA
	On-state voltage	Vтм	I _{TM} = 100 mA, I _F = 7 mA		_	1.25	1.45	V
	Holding current	Ін	R _{GK} = 27 kΩ		_	0.5	1	mA
	Off-state dv/dt	dv/dt	V _{AK} = 420 V, R _{GK} = 27 kΩ		5	—	_	V/µs
		V = 0 V,	Anode to gate	_	5	_	-F	
	Capacitance	Cj	f = 1 MHz	f = 1 MHz	Gate to cathode	_	500	-

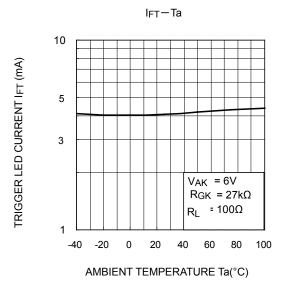
Coupled Characteristics (Ta = 25°C)

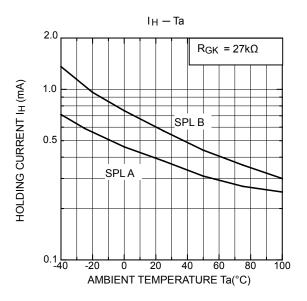
Characteristic	Symbol	Test Condition	Min	Тур.	Max	Unit
Trigger LED current	I _{FT}	V _{AK} = 6 V, R _{GK} = 27 kΩ	_	3	7	mA
Turn-on time	ton	I _F = 30 mA, V _{AA} = 50 V, R _{GK} = 27 kΩ	_	10	_	μs
Capacitance (input to output)	CS	V _S = 0 V, f = 1 MHz	—	0.8	—	pF
Isolation resistance	Rs	V _S = 500 V, R.H. ≤ 60%	5×10 ¹⁰	10 ¹⁴	_	Ω
	BVS	AC, 60 s	2500	_	_	V _{rms}
Isolation voltage		AC, 1 s, in oil	_	5000	_	
		DC, 60 s, in oil	—	5000	—	V _{dc}

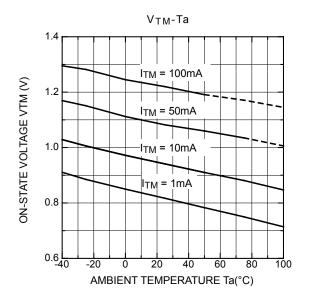


*: The above graphs show typical characteristics.

TOSHIBA







*: The above graphs show typical characteristics.

RESTRICTIONS ON PRODUCT USE

Toshiba Corporation and its subsidiaries and affiliates are collectively referred to as "TOSHIBA". Hardware, software and systems described in this document are collectively referred to as "Product".

- TOSHIBA reserves the right to make changes to the information in this document and related Product without notice.
- This document and any information herein may not be reproduced without prior written permission from TOSHIBA. Even with TOSHIBA's written permission, reproduction is permissible only if reproduction is without alteration/omission.
- Though TOSHIBA works continually to improve Product's quality and reliability, Product can malfunction or fail. Customers are responsible for complying with safety standards and for providing adequate designs and safeguards for their hardware, software and systems which minimize risk and avoid situations in which a malfunction or failure of Product could cause loss of human life, bodily injury or damage to property, including data loss or corruption. Before customers use the Product, create designs including the Product, or incorporate the Product into their own applications, customers must also refer to and comply with (a) the latest versions of all relevant TOSHIBA information, including without limitation, this document, the specifications, the data sheets and application notes for Product and the precautions and conditions set forth in the "TOSHIBA Semiconductor Reliability Handbook" and (b) the instructions for the application with which the Product will be used with or for. Customers are solely responsible for all aspects of their own product design or applications, including but not limited to (a) determining the appropriateness of the use of this Product in such design or applications; (b) evaluating and determining the applicability of any information contained in this document, or in charts, diagrams, programs, algorithms, sample application circuits, or any other referenced documents; and (c) validating all operating parameters for such designs and applications. TOSHIBA ASSUMES NO LIABILITY FOR CUSTOMERS' PRODUCT DESIGN OR APPLICATIONS.
- PRODUCT IS NEITHER INTENDED NOR WARRANTED FOR USE IN EQUIPMENTS OR SYSTEMS THAT REQUIRE EXTRAORDINARILY HIGH LEVELS OF QUALITY AND/OR RELIABILITY, AND/OR A MALFUNCTION OR FAILURE OF WHICH MAY CAUSE LOSS OF HUMAN LIFE, BODILY INJURY, SERIOUS PROPERTY DAMAGE AND/OR SERIOUS PUBLIC IMPACT ("UNINTENDED USE"). Except for specific applications as expressly stated in this document, Unintended Use includes, without limitation, equipment used in nuclear facilities, equipment used in the aerospace industry, medical equipment, equipment used for automobiles, trains, ships and other transportation, traffic signaling equipment, equipment used to control combustions or explosions, safety devices, elevators and escalators, devices related to electric power, and equipment used in finance-related fields. IF YOU USE PRODUCT FOR UNINTENDED USE, TOSHIBA ASSUMES NO LIABILITY FOR PRODUCT. For details, please contact your TOSHIBA sales representative.
- Do not disassemble, analyze, reverse-engineer, alter, modify, translate or copy Product, whether in whole or in part.
- Product shall not be used for or incorporated into any products or systems whose manufacture, use, or sale is prohibited under any
 applicable laws or regulations.
- The information contained herein is presented only as guidance for Product use. No responsibility is assumed by TOSHIBA for any infringement of patents or any other intellectual property rights of third parties that may result from the use of Product. No license to any intellectual property right is granted by this document, whether express or implied, by estoppel or otherwise.
- ABSENT A WRITTEN SIGNED AGREEMENT, EXCEPT AS PROVIDED IN THE RELEVANT TERMS AND CONDITIONS OF SALE FOR PRODUCT, AND TO THE MAXIMUM EXTENT ALLOWABLE BY LAW, TOSHIBA (1) ASSUMES NO LIABILITY WHATSOEVER, INCLUDING WITHOUT LIMITATION, INDIRECT, CONSEQUENTIAL, SPECIAL, OR INCIDENTAL DAMAGES OR LOSS, INCLUDING WITHOUT LIMITATION, LOSS OF PROFITS, LOSS OF OPPORTUNITIES, BUSINESS INTERRUPTION AND LOSS OF DATA, AND (2) DISCLAIMS ANY AND ALL EXPRESS OR IMPLIED WARRANTIES AND CONDITIONS RELATED TO SALE, USE OF PRODUCT, OR INFORMATION, INCLUDING WARRANTIES OR CONDITIONS OF MERCHANTABILITY, FITNESS FOR A PARTICULAR PURPOSE, ACCURACY OF INFORMATION, OR NONINFRINGEMENT.
- GaAs (Gallium Arsenide) is used in Product. GaAs is harmful to humans if consumed or absorbed, whether in the form of dust or vapor. Handle with care and do not break, cut, crush, grind, dissolve chemically or otherwise expose GaAs in Product.
- Do not use or otherwise make available Product or related software or technology for any military purposes, including without limitation, for the design, development, use, stockpiling or manufacturing of nuclear, chemical, or biological weapons or missile technology products (mass destruction weapons). Product and related software and technology may be controlled under the applicable export laws and regulations including, without limitation, the Japanese Foreign Exchange and Foreign Trade Law and the U.S. Export Administration Regulations. Export and re-export of Product or related software or technology are strictly prohibited except in compliance with all applicable export laws and regulations.
- Please contact your TOSHIBA sales representative for details as to environmental matters such as the RoHS compatibility of Product. Please use Product in compliance with all applicable laws and regulations that regulate the inclusion or use of controlled substances, including without limitation, the EU RoHS Directive. TOSHIBA ASSUMES NO LIABILITY FOR DAMAGES OR LOSSES OCCURRING AS A RESULT OF NONCOMPLIANCE WITH APPLICABLE LAWS AND REGULATIONS.

TOSHIBA ELECTRONIC DEVICES & STORAGE CORPORATION