

Chipsmall Limited consists of a professional team with an average of over 10 year of expertise in the distribution of electronic components. Based in Hongkong, we have already established firm and mutual-benefit business relationships with customers from, Europe, America and south Asia, supplying obsolete and hard-to-find components to meet their specific needs.

With the principle of "Quality Parts, Customers Priority, Honest Operation, and Considerate Service", our business mainly focus on the distribution of electronic components. Line cards we deal with include Microchip, ALPS, ROHM, Xilinx, Pulse, ON, Everlight and Freescale. Main products comprise IC, Modules, Potentiometer, IC Socket, Relay, Connector. Our parts cover such applications as commercial, industrial, and automotives areas.

We are looking forward to setting up business relationship with you and hope to provide you with the best service and solution. Let us make a better world for our industry!



Contact us

Tel: +86-755-8981 8866 Fax: +86-755-8427 6832

Email & Skype: info@chipsmall.com Web: www.chipsmall.com

Address: A1208, Overseas Decoration Building, #122 Zhenhua RD., Futian, Shenzhen, China







CAT 6 Data Wiring System Connectors

TM23 Series



■Features

1. High-Speed Data Transfer

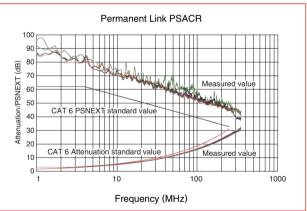
Conforms to the TIA/EIA-568B.2-1 data Wiring standard. thereby clears CAT 6 transfer performance requirements. As such, these products easily support Gigabit Ethernet (1000BASE-T/1000BASE-TX), which is the next generation of high-speed applications.

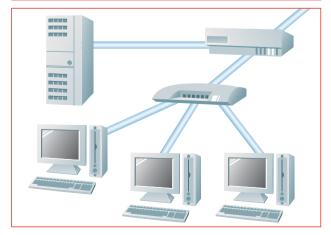
2. A Product Lineup Focused on Building of a **Complete System**

In addition to modular plugs, Hirose Electric offers box type outlets, patch panels, and wall outlets. Systems built using all components from the same manufacturer will assure stable data transfer.

3. Support of a Wide Variety of Manufacturers' CAT 6 Cable

To assure high performance of the system we test and monitor data transfer using CAT 6 cables manufactured by different suppliers.





■Plugs, Boots

■Specifications

Poting	Current rating	1A	Operating temperature range -25°C to +60°C (Note)
Rating	Voltage rating	125V AC	Operating temperature range 250 to ±000 (Note)

Item	Specification	Conditions
1. Insulation resistance	100 M ohms min.	100 V DC
2. Withstanding voltage (between adjacent contacts)	No flashover or insulation breakdown.	500 V AC / one minute
3. Contact resistance	230 m ohms max.	100mA
4. Vibration	No electrical discontinuity of 5 μ s min. Contact resistance : 250m ohms max.	Frequency: 10 to 55 Hz, single amplitude of 0.75 mm, 1 octave/min. conduct, 10 cycles to each 3 directions.
5. Shock	No electrical discontinuity of 5 μ s. min. Contact resistance : 250m ohms max.	Acceleration of 490 m/s², 11 ms duration, sine half-wave waveform, 3 cycles in each of the 6 axes.
6. Durability (mating/un-mating)	Contact resistance : 250m ohms max.	200 cycles
7. Temperature cycle	Contact resistance : 250 m ohms max. Insulation resistance : 100 M ohms min.	Temperature : -55±3°C \rightarrow +15°C to +35°C \rightarrow +85±2°C \rightarrow +15°C to +35°C Duration (Minutes): $30^{+5}_{0} \rightarrow$ 2 to 3 \rightarrow 30 ⁺⁵ ₀ \rightarrow 2 to 3 5 cycles
8. Humidity	Contact resistance: 250 m ohms max. Insulation resistance: 1 M ohms min. (High humidity) Insulation resistance: 100 M ohms min. (Dry state)	500 hours at temperature of 40°C and humidity of 90% to 95%.
9. Salt Spray	Contact resistance: 250 m ohms max.	5% salt water/48 hours.

Note: Includes temperature rise caused by current flow.

■Materials and Finishes

Plugs

Component	Material	Finish	Remarks
Insulator	Polycarbonate	Color: Clear	UL94V-0
Contacts	Phosphor bronze	Contact area: Gold plated	
Strain relief clamp	Brass	Nickel plated	

Boots

Component	Material	Finish	Remarks
Inquilator	EPTR	White (Standard color)	UL94V-0
Insulator		Black, red, blue, yellow, green, orange, gray, light blue	

■Ordering Information

• Plugs
$$\frac{TM23}{1} - \frac{P}{2} - \frac{8}{6} \frac{8P}{4}$$

1 Series name	: TM23
2 Connector type	P : Plug
❸ Size	8 : 8 contacts
4 Inserted contacts	8P : 8 contacts

1 Series name		: TM23
2 Connector type	Р	: Plug
Size	8	: 8 contacts
₫ BT		: Boot

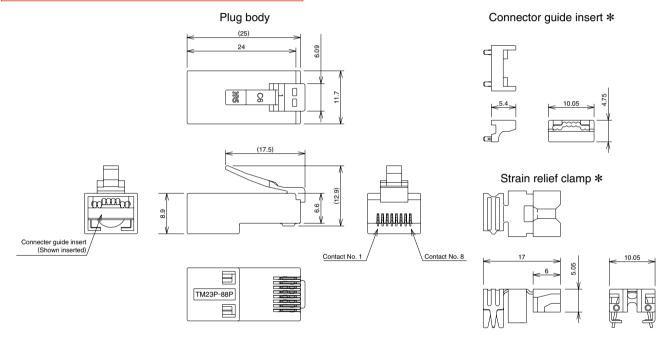
1 Series name		: TM23
Connector type	R	: Jack
Mounting style/termination type	5A	: Right-angle/through hole
4 Jack opening code	8	: For 8 contacts
6 Number of inserted contacts	8	: 8 contacts

■Plugs



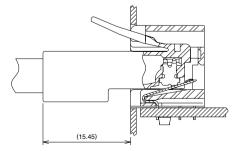
Overview

- · Contact configured for CAT 6 performance.
- · 0.5 mm dia. solid wire or AWG #24 stranded wire.
- · Use with cables having external diameters of 5.4 mm to 6.8mm.
- · Strain relief clamp protects the contact/conductor termination areas.



Part No.	CL No.	RoHS
TM23P-88P	222-2916-6	YES

● Mated with corresponding receptacle (Shown for reference only)

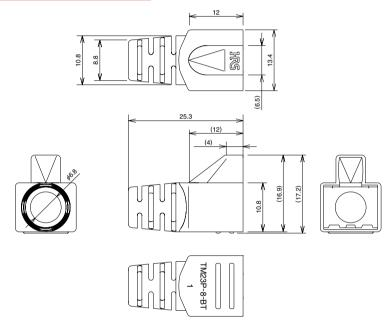


■Boots



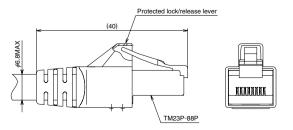
Overview

- · Dedicated boots for the TM23P-88P.
- · 9 color variations.
- · Halogen-free.
- · Protects the plug's lock/release lever.



Part Number	CL No.	Color	RoHS
TM23P-8-BT	222-2917-9	White	
TM23P-8-BT(01)	222-2917-9-01	Black	
TM23P-8-BT(02)	222-2917-9-02	Red	
TM23P-8-BT(03)	222-2917-9-03	Blue	
TM23P-8-BT(04)	222-2917-9-04	Yellow	YES
TM23P-8-BT(05)	222-2917-9-05	Green	
TM23P-8-BT(06)	222-2917-9-06	Orange	
TM23P-8-BT(07)	222-2917-9-07	Gray	
TM23P-8-BT(08)	222-2917-9-08	Light Blue	

●Boot installed



■Manual Termination Tool



Part No.	CL No.
HT601-TM23/22P-88P	902-2128-1

^{*} Changing the "A" Assembly parts to TM22 dedicated clamp parts will allow wiring of Hirose's TM22P-88P plugs supporting CAT 5e.





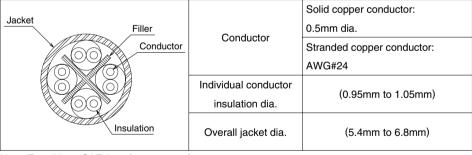
Automatic Contact Termination Machine

Item	Part Number	CL No.
Body	CM-105	CL901-0005-4
Applicator	AP105-TM23P-88P	CL901-2588-5

Cable Strain Relief Clamp Crimping Jig (Manual operated)

Part Number	CL No.
TM23P-88P/CK-MP(01)	CL902-2130-3(01)

■Recommended Cable Specification



Note: To achieve CAT 6 performance, refer to

TM23P-88P Cable Termination Procedure Manual(ETAD-E2415).

■Jacks

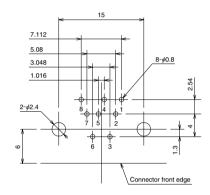


Overview

- · Unique contact structure designed for crosstalk reduction. (Through hole: 3 rows)
- · Temporary retention to board with integral flexible posts.

14.5 Contact No. 1

● PCB mounting pattern



Recommended board thickness: 1.6mm

Part Number	CL No.	Color	RoHS
TM23R-5A-88(50)	222-2918-1-50	Black	YES

Note: The jack by itself does not clear CAT 6 performance requirements. Compensation on the board is required to secure CAT 6 performance.

■ Precautions in System Construction

The TM23 Series connector and components were designed for CAT 6 data transfer. However, it is highly recommended that the entire connected system be checked for this performance level.

Cable termination procedures

Cable termination procedure manual No.	Part Number
ETAD-E2415	TM23P-88P

Recommended Cable Manufacturers

Hirose Electric closely examines the transfer performance of these connectors with the CAT 6 cable that is manufactured and sold by the various cable manufacturers. Please use the cable from among those indicated in Table 1 for system construction with the TM23 Series.

Table1 Recommended Cable Manufacturers

Manufacturer's Name	Web Site	
Hitachi Cable, Ltd.	http://www.hitachi-cable.co.jp/index-e.html	
Tonichi Kyosan Cable, Ltd.	http://www.tonichi-kyosan.co.jp/	
NipponSeisen Co. Ltd.	http://www.nscable.co.jp/	
Okano Electric Wire Co., Ltd.	http://www.okano-cable.co.jp/english/index.html	
Tsushin Kogyo K.K.	http://www.tsuko.co.jp/	
Showa Electric Wire & Cable Co., Ltd.	http://www.swcc.co.jp/eng/index.html	
Fuji Electric Cable Co, Ltd.	http://www.tokyo-fuji.co.jp/index-f.htm	

Note: Please see the web sites of the various manufacturers for cable specifications. Contact HRS for recommendations when using cables from other suppliers.

Use of Different Manufacturers' Components

Use of different manufacturers' components in one system could cause the deterioration of transfer performance.

Check of the System Performance Verification

All measures have been taken to assure the transfer performance of the TM23 series. However, it is highly recommended to verify transfer performance of complete system using commercially available measuring instruments.

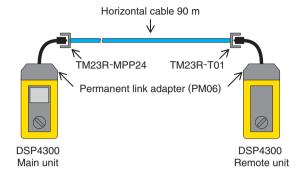
Hirose Electric does not build wiring systems. Please contact Hirose Electric sales representative for system construction contractor information.

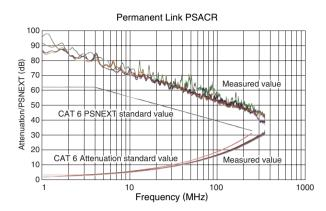
Technical Documentation

CAT 6 Transmission Characteristics Data

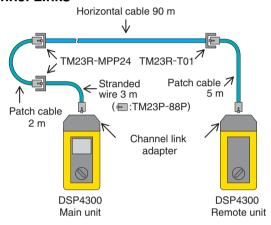
This is representative transfer performance for the TM23 Series. A high margin is used for CAT 6 standard values.

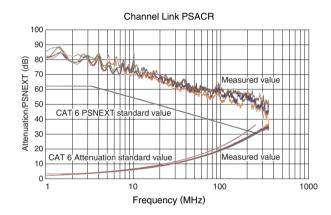
· Permanent Links



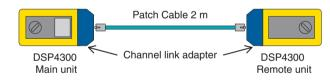


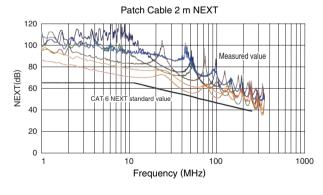
· Channel Links

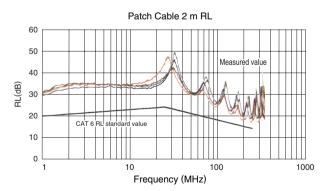




· Patch Cable









HIROSE ELECTRIC CO.,LTD.

5-23,OSAKI 5-CHOME,SHINAGAWA-KU,TOKYO 141-8587,JAPAN PHONE: 81-3-3491-9741, FAX: 81-3-3493-2933

http://www.hirose.com

http://www.hirose-connectors.com