

Chipsmall Limited consists of a professional team with an average of over 10 year of expertise in the distribution of electronic components. Based in Hongkong, we have already established firm and mutual-benefit business relationships with customers from, Europe, America and south Asia, supplying obsolete and hard-to-find components to meet their specific needs.

With the principle of "Quality Parts, Customers Priority, Honest Operation, and Considerate Service", our business mainly focus on the distribution of electronic components. Line cards we deal with include Microchip, ALPS, ROHM, Xilinx, Pulse, ON, Everlight and Freescale. Main products comprise IC, Modules, Potentiometer, IC Socket, Relay, Connector. Our parts cover such applications as commercial, industrial, and automotives areas.

We are looking forward to setting up business relationship with you and hope to provide you with the best service and solution. Let us make a better world for our industry!



Contact us

Tel: +86-755-8981 8866 Fax: +86-755-8427 6832

Email & Skype: info@chipsmall.com Web: www.chipsmall.com

Address: A1208, Overseas Decoration Building, #122 Zhenhua RD., Futian, Shenzhen, China











Features and Benefits

- Exceptional reliability
- Small fully-molded SIP package with heatsink mounting for high thermal dissipation and long life
- ${ullet}$ V_{DRM} of 400 or 600 V
- 12 A_{RMS} on-state current
- Uniform switching
- UL Recognized Component (File No.: E118037) (suffix I)



Package: 3-pin SIP (TO-220F)



Description

This Sanken triac (bidirectional triode thyristor) is designed for AC power control, providing reliable, uniform switching for full-cycle AC applications.

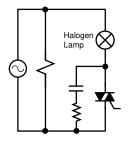
In comparison with other products on the market, the TMA12x series provides increased isolation voltage (1800 VAC_{RMS}), guaranteed for up to 1 minute, and greater peak nonrepetitive off-state voltage, V_{DSM} (700 V). In addition, commutation dv/dt and (dv/dt)c are improved.

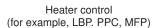
Applications

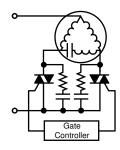
- Residential and commercial appliances: vacuum cleaners, rice cookers, TVs, home entertainment
- White goods: washing machines
- Office automation power control, photocopiers
- Motor control for small tools
- Temperature control, light dimmers, electric blankets
- General use switching mode power supplies (SMPS)

Not to scale

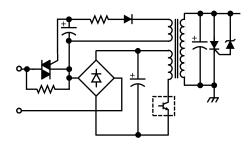
Typical Applications







Two-phase motor control (for example, washing machine)



In-rush current control (for example, SMPS)

Triac (Bidirectional Triode Thyristor)

Selection Guide

Part Number	V _{DRM} (V)	UL-Recognized Component	Package	Packing
TMA124(I)	400	Yes		
TMA124S-L	400	-	3-pin fully molded SIP with	E0 pieces per tube
TMA126(I)	600	Yes heatsink mount		50 pieces per tube
TMA126S-L	600	_		

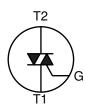
Absolute Maximum Ratings

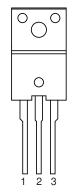
Characteristic	Symbol	Notes		Rating	Units
Dool Donothing Off Chata Vallage	V _{DRM}	TMA124x	B	400	V
Peak Repetitive Off-State Voltage		TMA126x	R _{GREF} = ∞	600	V
Peak Non-Repetitive Off-State Voltage	V _{DSM}	TMA124x	B	500	V
		TMA126x	R _{GREF} = ∞	700	V
Isolation Voltage	V _{ISO}	AC RMS ap	AC RMS applied for 1 minute between lead and case		V
RMS On-State Current	I _{T(RMS)}		50/60 Hz full cycle sine wave, total Conduction angle $(\alpha+)+(\alpha-)=360^\circ$, $T_C=77^\circ C$		А
Surge On-State Current	I _{TSM}	f = 60 Hz	Full cycle sine wave, peak value, non-repetitive,	126	А
		f = 50 Hz	initial T _J = 125°C	120	А
I2t Value for Fusing	I²t	Value for 50 Hz half cycle sine wave, 1 cycle, I _{TSM} = 120 A		72	A ² •s
Peak Gate Current	I _{GM}	f ≥ 50 Hz, duty cycle ≤ 10%		2	Α
Peak Gate Power Dissipation	P _{GM}	f ≥ 50 Hz, duty cycle ≤ 10%		5	W
Average Gate Power Dissipation	P _{GM(AV)}	$T_J < T_J(max)$		0.5	W
Junction Temperature	TJ			-40 to 125	ōС
Storage Temperature	T _{stg}			-40 to 125	∘C

Thermal Characteristics May require derating at maximum conditions

Characteristic	Symbol	Test Conditions	Value	Units
Package Thermal Resistance (Junction to Case)	$R_{ heta JC}$	For AC	3.5	ºC/W

Pin-out Diagram





Terminal List Table

Number	Name	Function	
1	T1	Main terminal, gate referenced	
2	T2	Main terminal connect to signal side	
3	G	Gate control	

All performance characteristics given are typical values for circuit or system baseline design only and are at the nominal operating voltage and an ambient temperature, T_A , of 25°C, unless otherwise stated.





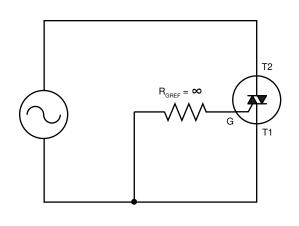
Triac (Bidirectional Triode Thyristor)

ELECTRICAL CHARACTERISTICS

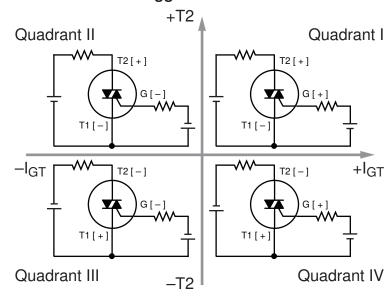
Characteristics	Symbol	Test Conditions		Min.	Тур.	Max.	Unit
Off-State Leakage Current	I _{DRM}	$V_D = V_{DRM}$, $T_J = 125$ °C, $R_{GREF} = \infty$ using test circuit 1		_	_	2.0	mA
		V _D = V _{DRM} , T _J = 25°C, R _{GREF} = ∞ using test circuit 1		_	_	100	μA
On-State Voltage	V _{TM}	I _T = 17 A, T _J = 25°C		-	-	1.5	V
Gate Trigger Voltage	V _{GT}	Quadrant I: T2+, G+	$V_D = 12 \text{ V}, \text{ R}_L = 20 \Omega, \text{ T}_J = 25 ^{\circ}\text{C}$	-	_	1.5	V
		Quadrant II: T2+, G-		-	_	1.5	V
		Quadrant III: T2-, G-		_	_	1.5	V
Gate Trigger Current	I _{GT}	Quadrant I: T2+, G+	$V_D = 12 \text{ V}, \text{ R}_L = 20 \Omega, \text{ T}_J = 25 ^{\circ}\text{C}$	_	_	30	mA
		Quadrant II: T2+, G-		_	_	30	mA
		Quadrant III: T2-, G-		_	_	30	mA
Gate Non-trigger Voltage	V_{GD}	$V_D = V_{DRM} \times 0.5, R_L = 4 \text{ k}\Omega, T_J = 125^{\circ}\text{C}$		0.2	_	_	V
Critical Rising Rate of Off-State Voltage during Commutation*	(dv/dt)c	$T_J = 125$ °C, $V_D = 400$ V, $(di/dt)c = -6$ A/ms, $I_{TP} = 2$ A		10	_	_	V/µs

^{*}Where I_{TP} is the peak current through T2 to T1.

Test Circuit 1



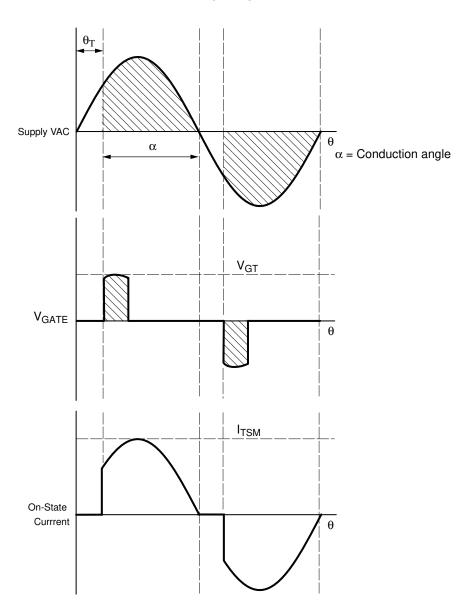
Gate Trigger Characteristics



Polarities referenced to T1



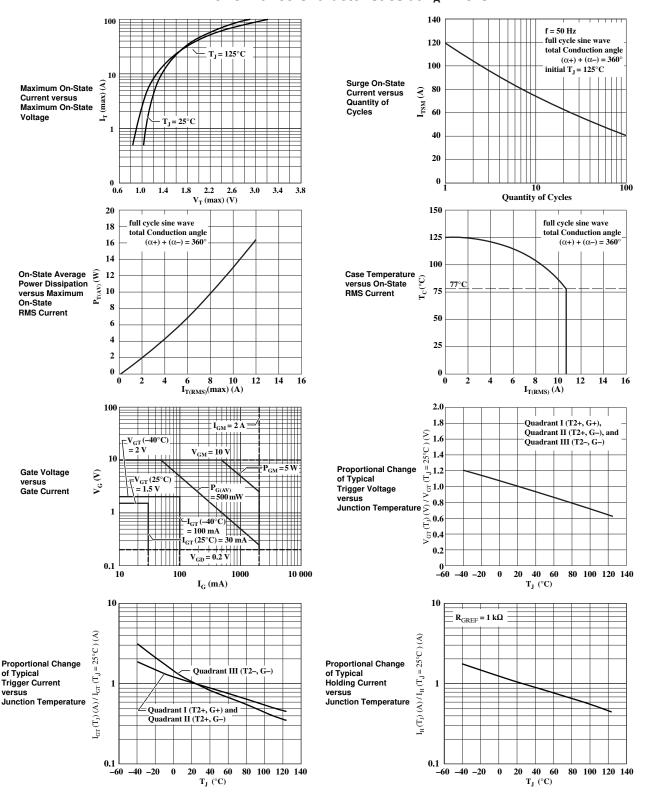
Commutation Timing Diagrams







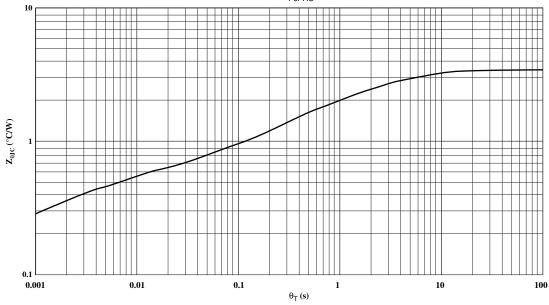
Performance Characteristics at T_A = 25°C







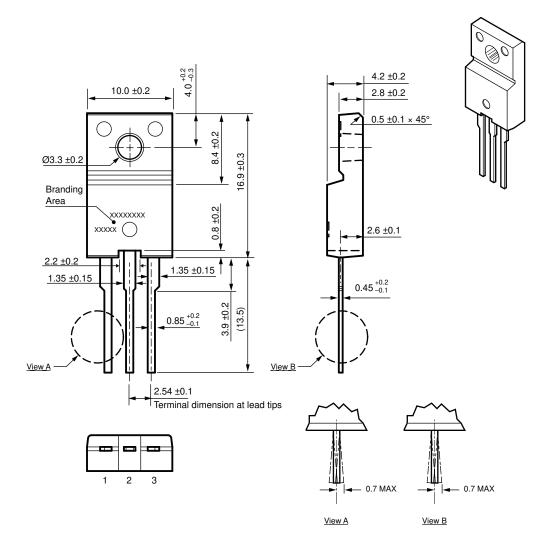
Transient Thermal Impedence versus Triac Voltage Pulse Duration $_{\mbox{\scriptsize For AC}}$







TO-220F Package Outline Drawing



Gate burr: 0.3 mm (max.), mold flash may appear at opposite side

Terminal core material: Cu

Terminal treatment: Ni plating and Pb-free solder dip

Leadform: 600

Package: TO-220F (FM20)

Branding codes (exact appearance at manufacturer discretion):

1st line, type: MA12x

2nd line, lot: YM

Where: Y is the last digit of the year of manufacture

M is the month (1 to 9, O, N, D)

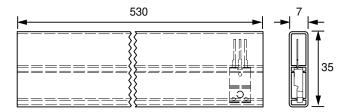


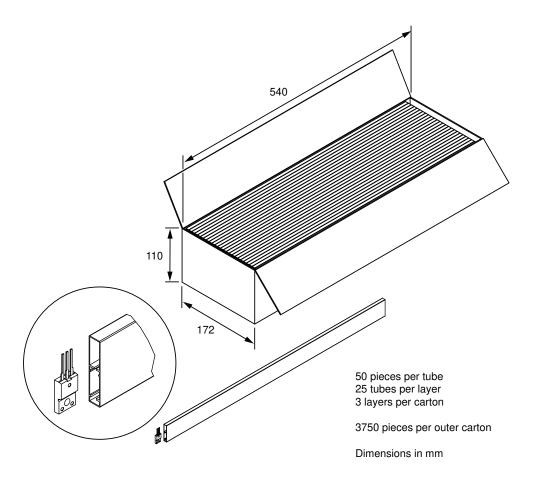




Packing Specification

Tube Packing

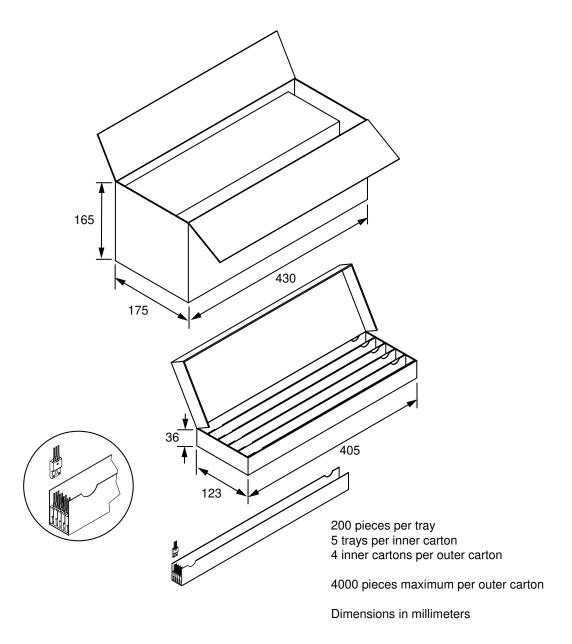








Bulk Packing







Triac (Bidirectional Triode Thyristor)



WARNING — These devices are designed to be operated at lethal voltages and energy levels. Circuit designs that embody these components must conform with applicable safety requirements. Precautions must be taken to prevent accidental contact with power-line potentials. Do not connect grounded test equipment.

The use of an isolation transformer is recommended during circuit development and breadboarding.

Because reliability can be affected adversely by improper storage environments and handling methods, please observe the following cautions.

Cautions for Storage

- Ensure that storage conditions comply with the standard temperature (5°C to 35°C) and the standard relative humidity (around 40 to 75%); avoid storage locations that experience extreme changes in temperature or humidity.
- Avoid locations where dust or harmful gases are present and avoid direct sunlight.
- Reinspect for rust on leads and solderability of products that have been stored for a long time.

Cautions for Testing and Handling

When tests are carried out during inspection testing and other standard test periods, protect the products from power surges from the testing device, shorts between adjacent products, and shorts to the heatsink.

Remarks About Using Silicone Grease with a Heatsink

- When silicone grease is used in mounting this product on a heatsink, it shall be applied evenly and thinly. If more silicone grease than required is applied, it may produce stress.
- Coat the back surface of the product and both surfaces of the insulating plate to improve heat transfer between the product and the heatsink.
- Volatile-type silicone greases may permeate the product and produce cracks after long periods of time, resulting in reduced heat radiation effect, and possibly shortening the lifetime of the product.
- Our recommended silicone greases for heat radiation purposes, which will not cause any adverse effect on the product life, are indicated below:

Type		Suppliers
	G746	Shin-Etsu Chemical Co., Ltd.
	YG6260	Momentive Performance Materials
	SC102	Dow Corning Toray Silicone Co., Ltd.

Heatsink Mounting Method

- Torque When Tightening Mounting Screws. Thermal resistance increases when tightening torque is low, and radiation effects are decreased. When the torque is too high, the screw can strip, the heatsink can be deformed, and distortion can arise in the product frame. To avoid these problems, observe the recommended tightening torques for this product package type 0.490 to 0.686 N•m (5 to 7 kgf•cm).
- Diameter of Heatsink Hole: < 4 mm. The deflection of the press mold when making the hole may cause the case material to crack at the joint with the heatsink. Please pay special attention for this effect.

Soldering

 When soldering the products, please be sure to minimize the working time, within the following limits:

260±5°C 10 s 350±5°C 3 s

 Soldering iron should be at a distance of at least 1.5 mm from the body of the products

Electrostatic Discharge

- When handling the products, operator must be grounded.
 Grounded wrist straps worn should have at least 1 MΩ of resistance to ground to prevent shock hazard.
- Workbenches where the products are handled should be grounded and be provided with conductive table and floor mats.
- When using measuring equipment such as a curve tracer, the equipment should be grounded.
- When soldering the products, the head of soldering irons or the solder bath must be grounded in other to prevent leak voltages generated by them from being applied to the products.
- The products should always be stored and transported in our shipping containers or conductive containers, or be wrapped in aluminum foil.





Triac (Bidirectional Triode Thyristor)

The products described herein are manufactured in Japan by Sanken Electric Co., Ltd. for sale by Allegro MicroSystems, Inc.

The products described herein are manufactured in Japan by Sanken Electric Co., Ed. for safe by Affegro Microsystems, inc.

Sanken and Allegro reserve the right to make, from time to time, such departures from the detail specifications as may be required to permit improvements in the performance, reliability, or manufacturability of its products. Therefore, the user is cautioned to verify that the information in this publication is current before placing any order.

When using the products described herein, the applicability and suitability of such products for the intended purpose shall be reviewed at the users responsibility.

Although Sanken undertakes to enhance the quality and reliability of its products, the occurrence of failure and defect of semiconductor products at a certain rate is inevitable.

Users of Sanken products are requested to take, at their own risk, preventative measures including safety design of the equipment or systems against any possible injury, death, fires or damages to society due to device failure or malfunction.

Sanken products listed in this publication are designed and intended for use as components in general-purpose electronic equipment or apparatus (home appliances, office equipment, telecommunication equipment, measuring equipment, etc.). Their use in any application requiring radiation hardness assurance (e.g., aerospace equipment) is not supported.

When considering the use of Sanken products in applications where higher reliability is required (transportation equipment and its control systems or equipment, fire- or burglar-alarm systems, various safety devices, etc.), contact a company sales representative to discuss and obtain written confirmation of your specifications.

The use of Sanken products without the written consent of Sanken in applications where extremely high reliability is required (aerospace equipment, nuclear power-control stations, life-support systems, etc.) is strictly prohibited.

The information included herein is believed to be accurate and reliable. Application and operation examples described in this publication are given for reference only and Sanken and Allegro assume no responsibility for any infringement of industrial property rights, intellectual property rights, or any other rights of Sanken or Allegro or any third party that may result from its use.

Anti radioactive ray design is not considered for the products listed herein.

Copyright © 2008-2009 Allegro MicroSystems, Inc. This datasheet is based on Sanken datasheet SSE-22885





Triac (Bidirectional Triode Thyristor)

Worldwide Contacts

Asia-Pacific

China

Sanken Electric Hong Kong Co., Ltd.

Suite 1026, Ocean Centre Canton Road, Tsimshatsui Kowloon, Hong Kong

Tel: 852-2735-5262, Fax: 852-2735-5494

Sanken Electric (Shanghai) Co., Ltd.

Room 3202, Maxdo Centre Xingyi Road 8, Changning District Shanghai, China

Tel: 86-21-5208-1177, Fax: 86-21-5208-1757

Taiwan Sanken Electric Co., Ltd.

Room 1801, 18th Floor 88 Jung Shiau East Road, Sec. 2 Taipei 100, Taiwan R.O.C.

Tel: 886-2-2356-8161, Fax: 886-2-2356-8261

Japan

Sanken Electric Co., Ltd. Overseas Sales Headquarters

Metropolitan Plaza Building 1-11-1 Nishi-Ikebukuro, Toshima-ku Tokyo 171-0021, Japan

Tel: 81-3-3986-6164, Fax: 81-3-3986-8637

Korea

Sanken Electric Korea Co., Ltd.

Samsung Life Yeouido Building 16F 23-10, Yeouido-Dong, Yeongdeungpo-gu Seoul 150-734, Korea

Tel: 82-2-714-3700, Fax: 82-2-3272-2145

Singapore

Sanken Electric Singapore Pte. Ltd.

150 Beach Road, #14-03 The Gateway West Singapore 189720

Tel: 65-6291-4755, Fax: 65-6297-1744

<u>Europe</u>

Sanken Power Systems (UK) Limited

Pencoed Technology Park Pencoed, Bridgend CF35 5HY, United Kingdom Tel: 44-1656-869-100, Fax: 44-1656-869-162

North America

United States

Allegro MicroSystems, Inc.

115 Northeast Cutoff Worcester, Massachusetts 01606, U.S.A. Tel: 1-508-853-5000, Fax: 1-508-853-7895

Allegro MicroSystems, Inc.

14 Hughes Street, Suite B105 Irvine, California 92618, U.S.A.

Tel: 1-949-460-2003, Fax: 1-949-460-7837



