

Chipsmall Limited consists of a professional team with an average of over 10 year of expertise in the distribution of electronic components. Based in Hongkong, we have already established firm and mutual-benefit business relationships with customers from, Europe, America and south Asia, supplying obsolete and hard-to-find components to meet their specific needs.

With the principle of "Quality Parts, Customers Priority, Honest Operation, and Considerate Service", our business mainly focus on the distribution of electronic components. Line cards we deal with include Microchip, ALPS, ROHM, Xilinx, Pulse, ON, Everlight and Freescale. Main products comprise IC, Modules, Potentiometer, IC Socket, Relay, Connector. Our parts cover such applications as commercial, industrial, and automotives areas.

We are looking forward to setting up business relationship with you and hope to provide you with the best service and solution. Let us make a better world for our industry!



Contact us

Tel: +86-755-8981 8866 Fax: +86-755-8427 6832

Email & Skype: info@chipsmall.com Web: www.chipsmall.com

Address: A1208, Overseas Decoration Building, #122 Zhenhua RD., Futian, Shenzhen, China









AC/DC Power Modules

TMM 24 Series, 24 Watt







UL 60601-1



ES 60601-1

UL 60950-1

Features

- ◆ Fully encapsulated low profile plastic casing in PCB- or chassis mount version
- 2 x MOPP Medical safety according to AAMI/ANSI ES 60601-1:2005(R) and IEC/EN 60601-1 3rd edition
- IT and industrial safety according to IEC/EN/UL 60950-1 and UL 508
- Ready to meet ErP directive <0.3W no load power consumption
- -40°C start-up temperature
- Safety class II prepared
- Protection against over-temperature overload and short circuit
- 3-year product warranty

Also see:

TMM 40 Series, 40 Watt www.tracopower.com/products/tmm40.pdf

TMM 60 Series, 60 Watt www.tracopower.com/products/tmm60.pdf



The TMM 24 Series of fully encapsulated 24 Watt AC/DC power supply modules feature a reinforced/double I/O isolation system according to latest medical safety standards 60601-3 3rd edition for 2 x MOPP (Means Of Patient Protection). The high efficiency and the use of highest grade components make the units suitable for an operating temperature range of -40°C to +65°C while it goes up to 75°C with 50% load derating. EMI/EMC characteristics and the safety approval package qualify these modules not only for medical devices but also for demanding applications in transportation systems and for equipment in industrial an commercial environment.

24 Watt Models						
Order code		Output power	Output 1	Output 2	Efficiency	
PCB mount	Chassis mount	max.				
TMM 24105	TMM 24105C	15 W	5.0 VDC / 3000 mA		77 %	
TMM 24112	TMM 24112C		12 VDC / 2000 mA		83 %	
TMM 24115	TMM 24115C		15 VDC / 1600 mA		82 %	
TMM 24124	TMM 24124C	24 W	24 VDC / 1000 mA		85 %	
TMM 24212	TMM 24212C		+12 VDC / 1000 mA	-12 VDC / 1000 mA	84 %	
TMM 24215	TMM 24215C		+15 VDC / 800 mA	-15 VDC / 800 mA	84 %	

Page 1 of 5 www.tracopower.com



AC/DC Power Modules TMM 24 Series 24 Watt

Input Specificat	rions		
Input voltage	- nominal	- nominal	
	AC range (universal input)		85 – 264 VAC
	– DC range		120 – 370 VDC
Input frequency			47 – 440 Hz
Input current at full le	oad (115 VAC / 230 VAC nominal input)	5.0 VDC model:	285 mA / 170 mA typ.
•		other models:	425 mA / 255 mA typ
Leakage current			80 μA typ.
No-load power cons	sumption		<0.3 W
Internal fuse			T2A 250VAC (both life and neutral)
Output Specific	ations		
Voltage set accuracy	/		±2% typ.
Minimum load			no minimum load required
Regulation	- Input variation		0.5% typ.
	– Load variation (0-100%)	single output models:	0.5% typ.
		dual output models:	2.5% typ.
Temperature coeffici	ent		0.02 %/K
Ripple and noise (20) MHz bandwidth)	5.0 VDC model:	1.8% of Vout [Vp-p] max.
		other models:	1.3% of Vout [Vp-p] max.
Current limitation			above 105 % of rated output current.
			hiccup, auto recovery
Overvoltage protect	ion by Zener diode (main output only)		120 % of Vout typ.
Short circuit protection	on		continuous, automatic recovery
Max. capacitive load		5.0 VDC model:	
		12 VDC model:	1000 pF
		15 VDC model:	
		24 VDC model:	
		±12 VDC model:	
		±15 VDC model:	330 µF (each output)

All specifications valid at nominal input voltage, full load and $+25^{\circ}\text{C}$ after warm-up time unless otherwise stated.

www.tracopower.com Page 2 of 5



AC/DC Power Modules TMM 24 Series 24 Watt

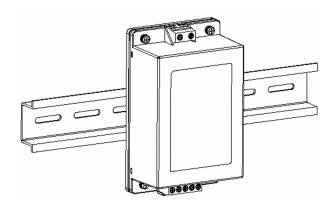
General Specification	s	
Temperature ranges	Operating (natural convection cooling 20 LFM)Power derating above +65°CStorage (non operating)	-40°C to +80°C 5.0 %/K -40°C to +95°C
Over temperature protection	shutdown: automatic recovery:	above 90°C (142°C internal IC temperature) at approx 67°C
Humidity (non condensing)		95 % rel max.
Altitude during operation		5000 m
Switching frequency (pulse w	idth modulation PWM)	132 kHz typ.
Hold-up time	115 VAC: 230 VAC:	20 ms typ. 80 ms typ.
Isolation voltage	- Input/Output	4'000 VAC
Isolation resistance	- at 500 VDC	1'000 MOhm
Reliability /calculated MTBF (MIL-HDBK-217F, at +25°C, ground benign)	>400′000 h
EMI / RFI conducted and rac	liated	EN 55022, class B, FCC part 15, level B EN 55011 class B
Electromagnets compatibility (EMC), immunity	 Electrostatic discharge ESD RF field immunity Electrical fast transients Surge Conducted RF Magnetic field immunity Voltage dip and interruptions (115 VAC / 60 Hz) 	IEC / EN 61000-4-2, 8kV/4kV perf. criteria A IEC / EN 61000-4-3, 10V/m perf. criteria A IEC / EN 61000-4-4, ±2kV perf. criteria A IEC / EN 61000-4-5, ±1kV perf. criteria A IEC / EN 61000-4-6, 10 Vr.m.s perf. criteria A IEC / EN 61000-4-8, 30 A/m perf. criteria A IEC / EN 61000-4-11 30%,10ms perf. criteria A IEC / EN 61000-4-11 >95%, 5s perf. criteria B
Protection class II		acording IEC/EN 60536
Safety standards	– Certification documents	UL 60950-1, IEC/EN 60950-1, IEC 60601-1 3rd edition, 2 x MOPP ANSI/AAMI ES 60601-1:2005(R)2012 UL 508 for chassis mount version www.tracopower.com/overview/tmm24
Casing material		plastic resin (UL 94V-0 rated)
Environmental compliance	- Reach - RoHS	www.tracopower.com/products/reach-declaration.pdf RoHS directive 2011/65/EU

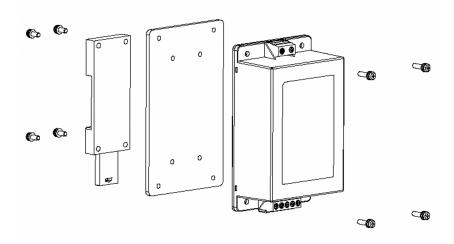
All specifications valid at nominal input voltage, full load and +25°C after warm-up time unless otherwise stated.

www.tracopower.com Page 3 of 5

DIN-Rail Mounting Kit

Adapter for mounting on DIN-rails as per EN 50022-35 (snap-on mounting)





DIN-Rail Mounting Kit		
Order code	For models	
TMP-MK1	TMM 24xxxC	

Kit contains interface plate, DIN-rail clip and necessary screws.

All specifications valid at nominal input voltage, full load and +25°C after warm-up time unless otherwise stated.

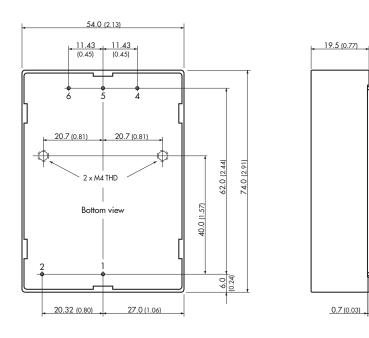
www.tracopower.com Page 4 of 5



Outline Dimensions

TMM 24:

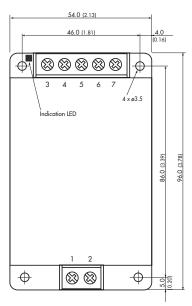
for PCB mount:



Weight: 137 g (4.83oz) Pin diameter ø 1.0 mm (0.039)

TMM 24C:

for chassis mount:







Pinout / Connection				
Pin/con.	Single	Dual		
1	AC (N)	AC (N)		
2	AC (L)	AC(L)		
3	No Pin / NC	No Pin / NC		
4	-Vout	-Vout		
5	No Pin / NC	Common		
6	+Vout	+Vout		
7	No Pin / NC	No Pin / NC		

NC = not to connect

Dimensions in[mm], () = Inches Tolerances = 0.5mm (0.02) Pin diameter Ø ±0.1 mm (0.004)

Specifications can be changed without notice! Make sure you are using the latest documentation, downloadable at www.tracopower.com

