mail

Chipsmall Limited consists of a professional team with an average of over 10 year of expertise in the distribution of electronic components. Based in Hongkong, we have already established firm and mutual-benefit business relationships with customers from, Europe, America and south Asia, supplying obsolete and hard-to-find components to meet their specific needs.

With the principle of "Quality Parts, Customers Priority, Honest Operation, and Considerate Service", our business mainly focus on the distribution of electronic components. Line cards we deal with include Microchip, ALPS, ROHM, Xilinx, Pulse, ON, Everlight and Freescale. Main products comprise IC, Modules, Potentiometer, IC Socket, Relay, Connector. Our parts cover such applications as commercial, industrial, and automotives areas.

We are looking forward to setting up business relationship with you and hope to provide you with the best service and solution. Let us make a better world for our industry!



Contact us

Tel: +86-755-8981 8866 Fax: +86-755-8427 6832 Email & Skype: info@chipsmall.com Web: www.chipsmall.com Address: A1208, Overseas Decoration Building, #122 Zhenhua RD., Futian, Shenzhen, China



TS-709

Circuit Breaker for Equipment, thermal, Threaded-neck type, 1?pole





Weblinks

pdf datasheet, html-datasheet, General Product Information, Approvals, CE declaration of conformity, RoHS, CHINA-RoHS, REACH, Distributor-Stock-Check, Detailed request for product, Product News

Product description

The TS-line consists of a series of low cost thermally operated CBEs available in three frame sizes for rated currents up to 40 A.

They are intended to provide protection against sustained overloads. All CBEs of the TS-line use a thermo-bimetal to simulate the thermal behavior of the protected components, which could be conductors in wiring, motors, transformers etc.

The snap-action type of bimetal opens the contact when the temperature of the bimetal has reached a certain threshold level. The circuit will then remain open unless the reset (or ON-) button is permanently depressed. In this case the snap-action contact will momentarily reclose until the bimetal has reached its trip-temperature again and effects the automatic opening operation. This behavior is termed «cycling trip-free». The «cycling» indicates the momentary re-closings which do occur, the «trip-free» indicates that the opening operation of the contacts can not be prevented by pressing the ON or the RESET button.

Every CBE of the TS-line can well cope with overload currents up to 6 times the rated currents without any back-up assistance. If the fault current could be higher, CBEs require back-up protection. In many instances, this back-up protection is provided by the protective devices of the building installation.

The TS-Line is designed for automatic interruption and non-automatic (manual) resetting only (R-type CBEs). They utilize a reliable snapaction bimetal to achieve the automatic opening operation and quick connect terminals for easy connection.

Common features are:

- · Attractive prices
- Wide range of ratings
- · Reliable design
- Approvals

The TS-701 line has a threaded neck for panel mounting. The overall dimensions are slightly bigger, but the available ratings are considerably higher (up to 40 A).

The TS-709 line is a push to reset type CBE for panel mounting (threaded neck). Its strong points are the small size and the attractive price. Rated current are from 3A to 16A

The TS-710 line fits into the mounting cut-off of miniature fuseholders. Where the advantage of having a reusable protective device counts, this CBE has its application.





47C www.schurterinc.com

Effect of ambient temperature

The unit is calibrated for an ambient temperature of +25°C. To determine the rated current for a lower or higher ambient temperature, use a correction factor from the table below:

Ambient temperature [°C]	Correction factor Rated current	
temperature [0]	3-4 A	
+10	0,74	0,83
+15	0,83	0,92
+20	0,91	0,94
+25	1,00	1,00
+30	1,25	1,09
+35	1,43	1,16
+40	1,82	1,25
+45		1,33
+50		1,43
+55		1,67
+60		2,00

Example

Rated current at +25°C	4,0 A
Ambient temperature	+30°C
Correction factor	1,25
Chosen rated current at	
+30°C ambient temperature	
4 A x 1,25 = 5 A	

[min] [sec] 10'000 -Rated current 3-16 A 60-Ambient temp. +25 °C 30 - 2'000 20 1'00 10 500 200 100 1-50 10 2 4 0,5 0,3 Tripping time 0,2 0.1 1,05 1,35 8 2 ŝ 10 Multiple of rated current [×In -

Tripping characteristic

Technical data		
Rated voltage Ue	See approvals, page 47H	AC 125; 250 V* DC 32 V
Rated current In	See approvals, page 47H	3 – 16 A
Conditional short circuit current Inc	PC1, AC 125 V	1000 A
*Short circuit capacity Icn	AC 250 V	200 A
Dielectric strength		AC 1500 V
Endurance	Number of cycles at 1,5 x I $_{\rm II}$ (AC 125 V)	500
Type of actuation	Reset type	R
Type of tripping	• Thermal • Cycling trip-free	то
Weight		approx. 15 g

47G www.schurterinc.com

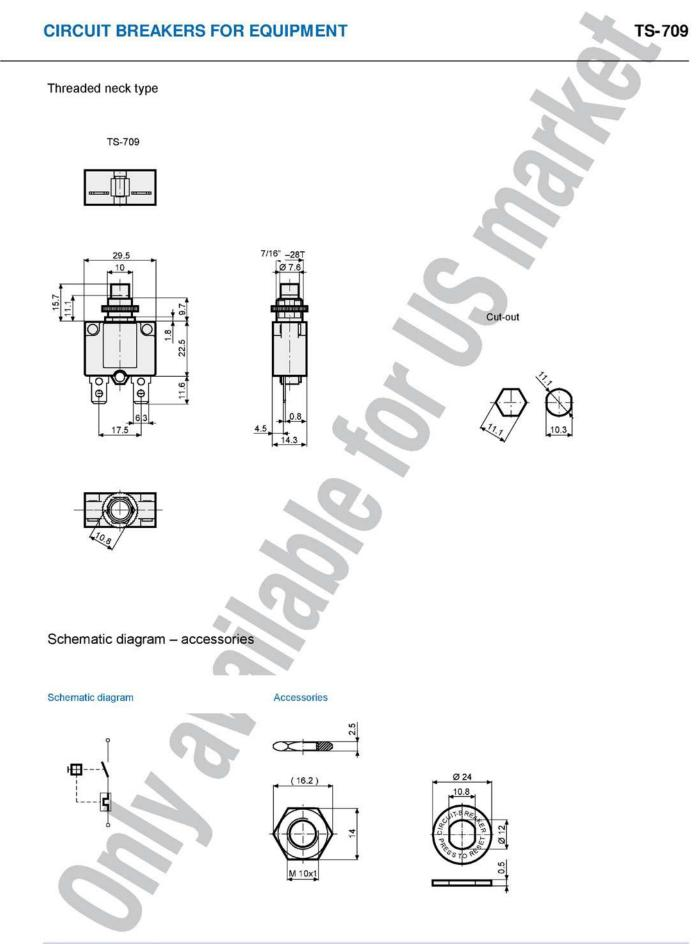


TS-709



TS-709 CIRCUIT BREAKERS FOR EQUIPMENT Approvals Rated voltage AC Rated current range UL 1077 4 – 15 A 125 V 97 CSA C 22,2 3 – 15 A 120 V (SP) Order code **Basic type** TS-709 Single pole thermal overload protection switch, cycling trip-free Standard configuration Mounting style Threaded neck type 7/16" x 28T (Plastic) Actuation type Reset type Terminal type 6,3 x 0,8 mm quick connect terminals Rated current 4 5 7,5 3 10 12,5 15 16 See approvals above Other rated currents by request Accessories Choose K or H if metal nut is preferred Leave blank for standard Plastic Knurled Nut K H Metal knurled nut Metal hexagonal nut 09 12,5 Т S 7 K Order example

TS-709



Product description

The TS-line consists of a series of low cost thermally operated CBEs available in three frame sizes for rated currents up to 40 A.

They are intended to provide protection against sustained overloads. All CBEs of the TS-line use a thermo-bimetal to simulate the thermal behavior of the protected components, which could be conductors in wiring, motors, transformers etc.

The snap-action type of bimetal opens the contact when the temperature of the bimetal has reached a certain threshold level. The circuit will then remain open unless the reset (or ON-) button is permanently depressed. In this case the snap-action contact will momentarily reclose until the bimetal has reached its trip-temperature again and effects the automatic opening operation. This behavior is termed "cycling trip-free». The "cycling" indicates the momentary re-closings which do occur, the "trip-free" indicates that the opening operation of the contacts can not be prevented by pressing the ON or the RESET button.

Every CBE of the TS-line can well cope with overload currents up to 6 times the rated currents without any back-up assistance. If the fault current could be higher, CBEs require back-up protection. In many instances, this back-up protection is provided by the protective devices of the building installation.

The TS-Line is designed for automatic interruption and non-automatic (manual) resetting only (R-type CBEs). They utilize a reliable snapaction bimetal to achieve the automatic opening operation and quick connect terminals for easy connection.

Common features are:

- Attractive prices
- Wide range of ratings
- Reliable design
- Approvals

The TS-701 line has a threaded neck for panel mounting. The overall dimensions are slightly bigger, but the available ratings are considerably higher (up to 40 A).

The TS-709 line is a push to reset type CBE for panel mounting (threaded neck). Its strong points are the small size and the attractive price. Rated current are from 3A to 16A.

The TS-710 line fits into the mounting cut-off of miniature fuseholders. Where the advantage of having a reusable protective device counts, this CBE has its application.






Effect of ambient temperature

The unit is calibrated for an ambient temperature of +25°C. To determine the rated current for a lower or higher ambient temperature, use a correction factor from the table below:

Ambient temperature [°C]	Correction factor Rated current	
temperature [0]	3-4 A	
+10	0,74	0,83
+15	0,83	0,92
+20	0,91	0,94
+25	1,00	1,00
+30	1,25	1,09
+35	1,43	1,16
+40	1,82	1,25
+45		1,33
+50		1,43
+55		1,67
+60		2,00

Example

Rated current at +25°C	4,0 A
Ambient temperature	+30°C
Correction factor	1,25
Chosen rated current at	
+30°C ambient temperature	
4 A x 1,25 = 5 A	



Thermal

Cycling trip-free

Technical data

Rated current In

Conditional short circuit current Inc

*Short circuit capacity I_{cn}

Dielectric strength

Endurance

Type of actuation

Type of tripping

Weight

47G www.schurterinc.com

TS-709

3-16 A

+25 °C

Rated current

Ambient temp.

Tripping characteristic

[min] [sec] 10'000 -

50

10

60-

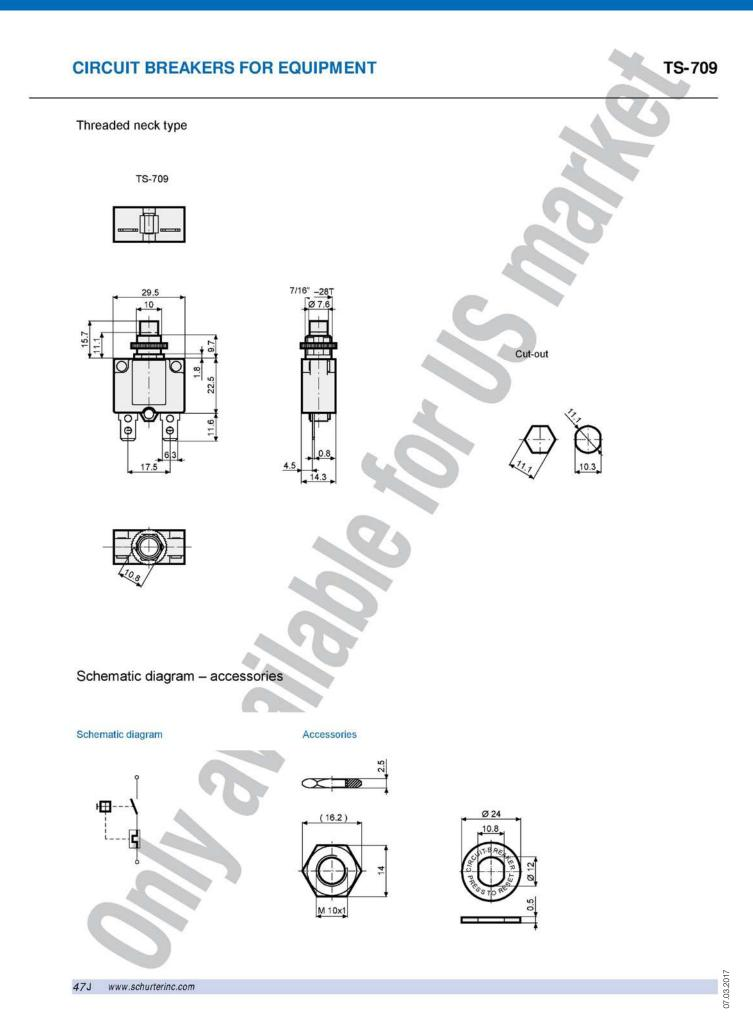
TO

approx. 15 g



TS-709 CIRCUIT BREAKERS FOR EQUIPMENT Approvals Rated voltage AC Rated current range UL 1077 4 – 15 A 125 V 97 CSA C 22,2 120 V (SP) 3 – 15 A Order code **Basic type** TS-709 Single pole thermal overload protection switch, cycling trip-free Standard configuration Mounting style Threaded neck type 7/16" x 28T (Plastic) Actuation type Reset type Terminal type 6,3 x 0,8 mm quick connect terminals Rated current 4 5 7,5 3 10 12,5 15 16 See approvals above Other rated currents by request Accessories Choose K or H if metal nut is preferred Leave blank for standard Plastic Knurled Nut K H Metal knurled nut Metal hexagonal nut 09 12,5 Т S 7 K Order example

TS-709



The specifications, descriptions and illustrations indicated in this document are based on current information. All content is subject to modifications and amendments. Information furnished is believed to be accurate and reliable. However, users should independently evaluate the suitability and test each product selected for their own applications.