imall

Chipsmall Limited consists of a professional team with an average of over 10 year of expertise in the distribution of electronic components. Based in Hongkong, we have already established firm and mutual-benefit business relationships with customers from, Europe, America and south Asia, supplying obsolete and hard-to-find components to meet their specific needs.

With the principle of "Quality Parts, Customers Priority, Honest Operation, and Considerate Service", our business mainly focus on the distribution of electronic components. Line cards we deal with include Microchip, ALPS, ROHM, Xilinx, Pulse, ON, Everlight and Freescale. Main products comprise IC, Modules, Potentiometer, IC Socket, Relay, Connector. Our parts cover such applications as commercial, industrial, and automotives areas.

We are looking forward to setting up business relationship with you and hope to provide you with the best service and solution. Let us make a better world for our industry!



Contact us

Tel: +86-755-8981 8866 Fax: +86-755-8427 6832 Email & Skype: info@chipsmall.com Web: www.chipsmall.com Address: A1208, Overseas Decoration Building, #122 Zhenhua RD., Futian, Shenzhen, China





15A, 50V - 1000V Glass Passivated Bridge Rectifiers

FEATURES

- Glass passivated junction
- Ideal for printed circuit board
- Typical I_{R} less than $0.1 \mu A$
- High surge current capability
- UL Recognized File # E-326243
- Compliant to RoHS Directive 2011/65/EU and in accordance to WEEE 2002/96/EC
- Halogen-free according to IEC 61249-2-21

MECHANICAL DATA

Case: TS-6P

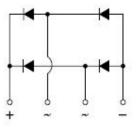
Molding compound, UL flammability classification rating 94V-0 Part no. with suffix "H" means AEC-Q101 qualified Packing code with suffix "G" means green compound (halogen-free) Terminal: Matte tin plated leads, solderable per JESD22-B102 Meet JESD 201 class 2 whisker test Polarity: Polarity as marked on the body Mounting torque: 8.17 in-lbs maximum Weight: 7.15 g (approximately)











		TS15P	TS15P TS15P TS15P TS15P TS15P TS15P TS1			TS15P	P		
PARAMETER	SYMBOL	01G	02G	03G	04G	05G	06G	07G	UNIT
Maximum repetitive peak reverse voltage	V _{RRM}	50	100	200	400	600	800	1000	V
Maximum RMS voltage	V _{RMS}	35	70	140	280	420	560	700	V
Maximum DC blocking voltage	V _{DC}	50	100	200	400	600	800	1000	V
Maximum average forward rectified current	I _{F(AV)}			-	15				А
Peak forward surge current, 8.3 ms single half sine-wave superimposed on rated load	I _{FSM}				240				А
Rating for fusing (t<8.3ms)	l ² t				239				A ² s
Maximum instantaneous forward voltage (Note 1) @ 7.5 A @ 15 A	V _F				1.0 1.1				V
Maximum reverse current @ rated V_R T _J =25°C T _J =125°C	I _R	10 500			μA				
Typical thermal resistance	R _{θJC}				0.8				°C/W
Operating junction temperature range	TJ			-	55 to +15	50			°C
Storage temperature range	T _{STG}			-	55 to +15	50			°C

Note 1: Pulse test with PW=300µs, 1% duty cycle



Taiwan Semiconductor

ORDERING INFORMATION PACKING CODE PART NO. PACKING PART NO. PACKAGE PACKING SUFFIX CODE SUFFIX (*) C2 TS-6P 15 / TUBE TS15P0xG TS-6P X0 Forming Н G (Note 1) D2 TS-6P 15 / TUBE (Auto)

Note 1: "x" defines voltage from 50V (TS15P01G) to 1000V (TS15P07G)

*: Optional available

EXAMPLE					
PREFERRED PART NO.	PART NO. SUFFIX PACKING CODE		PACKING CODE SUFFIX	DESCRIPTION	
TS15P07GHC2G	TS15P07G	Н	C2	G	AEC-Q101 qualified Green compound

1000

100

10

1

0.1

0.4

0.6

0.8

1.0

INSTANTANEOUS FORWARD CURRENT (A)

RATINGS AND CHARACTERISTICS CURVES

(T_A=25°C unless otherwise noted)

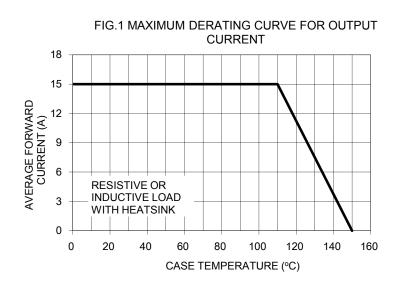
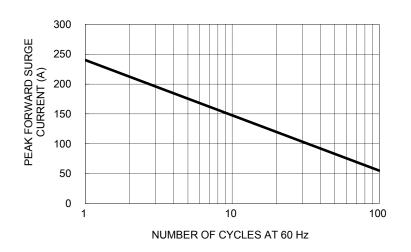


FIG. 3 MAXIMUM SURGE CURRENT



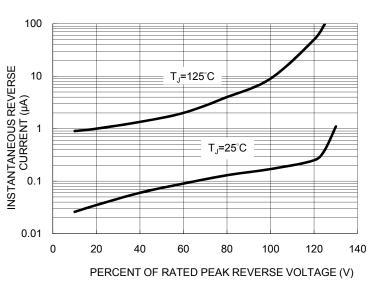


1.4

1.6

1.2

INSTANTANEOUS FORWARD VOLTAGE (A)



2.0

1.8

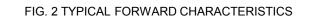
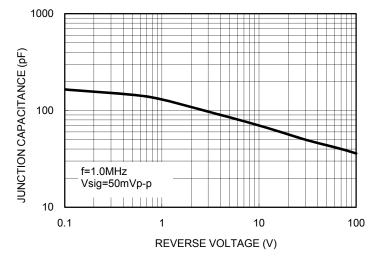


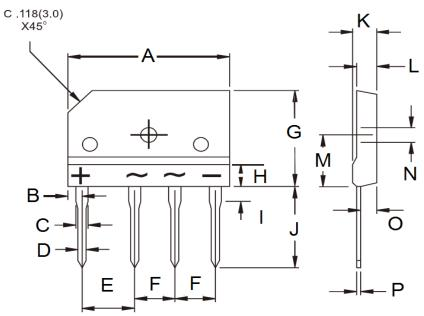


FIG. 5 TYPICAL JUNCTION CAPACITANCE



PACKAGE OUTLINE DIMENSIONS





DIM.	Unit	(mm)	Unit (inch)		
DIM.	Min Max		Min	Max	
А	29.70	30.30	1.169	1.193	
В	2.30	2.70	0.091	0.106	
С	2.00	2.40	0.079	0.094	
D	0.90	1.10	0.035	0.043	
Е	9.80	10.20	0.386	0.402	
F	7.30	7.70	0.287	0.303	
G	19.70	20.30	0.776	0.799	
Н	-	4.80	-	0.189	
I	3.80	4.20	0.150	0.165	
J	17.00	18.00	0.669	0.709	
К	4.40	4.80	0.173	0.189	
L	3.40	3.80	0.134	0.150	
М	10.80	11.20	0.425	0.441	
Ν	3.10	3.40	0.122	0.134	
0	2.50	2.90	0.098	0.114	
Р	0.65	0.75	0.026	0.030	

MARKING DIAGRAM



- = Specific Device Code
 - = Green Compound
- = Date Code

P/N

YWW

G

F

= Factory Code



Taiwan Semiconductor

Notice

Specifications of the products displayed herein are subject to change without notice. TSC or anyone on its behalf, assumes no responsibility or liability for any errors or inaccuracies.

Information contained herein is intended to provide a product description only. No license, express or implied, to any intellectual property rights is granted by this document. Except as provided in TSC's terms and conditions of sale for such products, TSC assumes no liability whatsoever, and disclaims any express or implied warranty, relating to sale and/or use of TSC products including liability or warranties relating to fitness for a particular purpose, merchantability, or infringement of any patent, copyright, or other intellectual property right.

The products shown herein are not designed for use in medical, life-saving, or life-sustaining applications. Customers using or selling these products for use in such applications do so at their own risk and agree to fully indemnify TSC for any damages resulting from such improper use or sale.