

Chipsmall Limited consists of a professional team with an average of over 10 year of expertise in the distribution of electronic components. Based in Hongkong, we have already established firm and mutual-benefit business relationships with customers from, Europe, America and south Asia, supplying obsolete and hard-to-find components to meet their specific needs.

With the principle of "Quality Parts, Customers Priority, Honest Operation, and Considerate Service", our business mainly focus on the distribution of electronic components. Line cards we deal with include Microchip, ALPS, ROHM, Xilinx, Pulse, ON, Everlight and Freescale. Main products comprise IC, Modules, Potentiometer, IC Socket, Relay, Connector. Our parts cover such applications as commercial, industrial, and automotives areas.

We are looking forward to setting up business relationship with you and hope to provide you with the best service and solution. Let us make a better world for our industry!



# Contact us

Tel: +86-755-8981 8866 Fax: +86-755-8427 6832

Email & Skype: info@chipsmall.com Web: www.chipsmall.com

Address: A1208, Overseas Decoration Building, #122 Zhenhua RD., Futian, Shenzhen, China







# **TRACO POWER**

#### **DC/DC Step-Down Converter**

TSR 1 Series, 1 Amp

- Up to 96 % efficiency
  - No heat-sink required
- Pin compatible with LMxx linear regulators
- SIP-package fits existing TO-220 footprint
- Built in filter capacitors
- Operation temp. range -40°C to +85°C
- Short circuit protection
- Wide input operating range
- Excellent line / load regulation
- Low standby current
- 3-year product warranty



The TSR-1 series step-down switching regulators are drop-in replacement for inefficient  $78\times x$  linear regulators. A high efficiency up to 96 % allows full load operation up to +60 °C ambient temperature without the need of any heat-sink or forced cooling. The TSR-1 switching regulators provide other significant features over linear regulators, i.e. better output accuracy ( $\pm 2$  %), lower standby current of 2 mA and no requirement of external capacitors. The high efficiency and low standby power consumption makes these regulators an ideal solution for many battery powered applications.

Models							
Order code	Input voltage	Output voltage	Output current max.	Efficiency typ.			
	range			@ Vin min.	@ Vin max.		
TSR 1-2412	4.6 - 36 VDC*	1.2 VDC		74 %	62 %		
TSR 1-2415	4.6 - 36 VDC*	1.5 VDC		78 %	65 %		
TSR 1-2418	4.6 - 36 VDC*	1.8 VDC		82 %	69 %		
TSR 1-2425	4.6 - 36 VDC*	2.5 VDC		87 %	75 %		
TSR 1-2433	4.75 – 36 VDC*	3.3 VDC	1.0 A	91 %	78 %		
TSR 1-2450	6.5 – 36 VDC*	5.0 VDC		94 %	84 %		
TSR 1-2465	9.0 - 36 VDC*	6.5 VDC		93 %	87 %		
TSR 1-2490	12 - 36 VDC*	9.0 VDC		95 %	90 %		
TSR 1-24120	15 – 36 VDC*	12 VDC		95 %	92 %		
TSR 1-24150	18 - 36 VDC*	15 VDC		96 %	94 %		

<sup>\*</sup> For input voltage higher than 32 VDC an input capacitor 22  $\mu$ F / 50 V is required. See application notes (page 3)

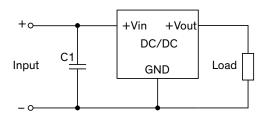


Maximum input current (at Vin min. and 1 A output current)	1 A	
No load input current	1 mA typ.	
Reflected ripple current	150 mAp-p	
Input filter	internal capacitors see application notes (page 3) to meet EN55032 class	
Output Specifications		
Voltage set accuracy	±2 % (at full load)	
Regulation - Input variation - Load variation (10-100 %) 1.2 & 1.5 VDC models: other models:	0.2 % 0.6 % 0.4 %	
Overshoot startup voltage	1.0 % max.	
Minimum load	not required	
Ripple and noise (20 MHz Bandwidth) 1.2 - 6.5 VDC models: 9 - 15 VDC models:	50 mV max. 75 mV max.	
Temperature coefficient	±0.015 %/K max.	
Dynamic load response 50% load change (upper half)	150 mV max. peak variation 250 μs max. response time	
Startup rise time (10 % to 90 % Vout)	2 ms	
Short circuit protection	continuous, automatic recovery	
Current limitation	at 2.5 A typ.	
Capacitive load	470 μF max.	
General Specifications		
Temperature ranges — Operating — Storage	-40°C to +85°C -55°C to +125°C	
Derating	2.4 %/K above 60° C	
Thermal shock and vibration	acc. MIL-STD-810F	
Humidity (non condensing)	95 % rel H max.	
Reliability, calculated MTBF (MIL-HDBK-217F, at +25°C, ground benign)	>25'710'000 h	
Isolation voltage	none	
Switching frequency	400 - 500 kHz (pulse width modulation)	
Environmental compliance – Reach – RoHS	www.tracopower.com/products/reach-declaration.pdf RoHS directive 2011/65/EU	
Physical Specifications		
Casing material	non-conductive plastic	
Potting material	silicon (flammability to UL 94V-0 rated)	
Package weight	<b>1.9 g</b> (0.07 oz)	
Soldering profile	max. 265°C / 10 sec. (wave soldering)	



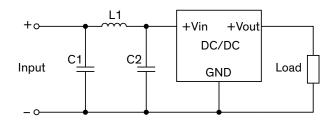
## **Applications notes**

For input voltage higher than 32 VDC (max. 36 VDC)



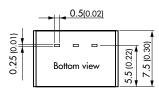
 $C1 = 22 \, \mu F / 50 \, V$ 

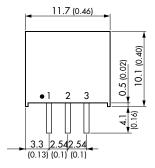
Suggested filter to comply with EN55032 Class A limits



Models	C1 & C2	L1	inductor (accessory)	
			order code	datasheet
all models	10 μF / 50 V 1206 MLCC		TCK-141	www.tracopower.com/products/tck141.pdf

## **Outline Dimensions**





Pin-Out				
1	+Vin			
2	GND			
3	+Vout			

Dimensions in [mm], () = Inch Pin pitch tolerances:  $\pm 0.25~(\pm 0.01)$  Pin profile tolerance:  $\pm 0.1~(\pm 0.004)$  Other tolerances:  $\pm 0.5~(\pm 0.02)$