

Chipsmall Limited consists of a professional team with an average of over 10 year of expertise in the distribution of electronic components. Based in Hongkong, we have already established firm and mutual-benefit business relationships with customers from, Europe, America and south Asia, supplying obsolete and hard-to-find components to meet their specific needs.

With the principle of "Quality Parts, Customers Priority, Honest Operation, and Considerate Service", our business mainly focus on the distribution of electronic components. Line cards we deal with include Microchip, ALPS, ROHM, Xilinx, Pulse, ON, Everlight and Freescale. Main products comprise IC, Modules, Potentiometer, IC Socket, Relay, Connector. Our parts cover such applications as commercial, industrial, and automotives areas.

We are looking forward to setting up business relationship with you and hope to provide you with the best service and solution. Let us make a better world for our industry!



# Contact us

Tel: +86-755-8981 8866 Fax: +86-755-8427 6832

Email & Skype: info@chipsmall.com Web: www.chipsmall.com

Address: A1208, Overseas Decoration Building, #122 Zhenhua RD., Futian, Shenzhen, China









# **Thin Film Balun Transformers**

For DVB-H/T, ISDB-T

# **TTB Series**

Type: TTB12G51 (1.25×1.0×0.6mm)

Issue date: December 2010

<sup>•</sup> All specifications are subject to change without notice.

<sup>•</sup> Conformity to RoHS Directive: This means that, in conformity with EU Directive 2002/95/EC, lead, cadmium, mercury, hexavalent chromium, and specific bromine-based flame retardants, PBB and PBDE, have not been used, except for exempted applications.

# **&TDK**

# Thin Film Chip Baluns For DVB-H/T and ISDB-T

#### **Conformity to RoHS Directive**

## TTB Series TTB12G51

#### **FEATURES**

- This is an optimal, thin film chip balun transformer for 50 to  $50\Omega$  with low loss at DVB-H/T and ISDB-T frequency bands(174 to 860MHz).
- Does not contain lead and is compatible with lead-free soldering.
- It is a product conforming to RoHS directive.

#### **APPLICATIONS**

Balanced/unbalanced conversion for DVB-H/T and ISDB-T radio frequency inputs

#### PRODUCT IDENTIFICATION

TTB	12	G51	-	900	-	2P	-	Τ		20
(1)	(2)	(3)		(4)		(5)	_	(6)	•	(7)

- (1) Series name
- (2) Case size
- (3) Product identification number

G51: Z<sub>0</sub>=50Ω

- (4) Common mode impedance 900:  $90\Omega$  [at 100MHz]
- (5) Number of line

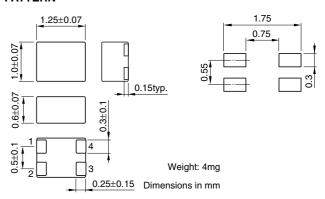
2P: 2-line

- (6) Packaging style
  - T: ø180mm reel taping
- (7) TDK internal code

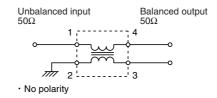
#### **PACKAGING STYLE AND QUANTITIES**

Packaging style	Quantity
Taping	4000 pieces/reel

# SHAPES AND DIMENSIONS/RECOMMENDED PC BOARD PATTERN



## **CIRCUIT DIAGRAM**



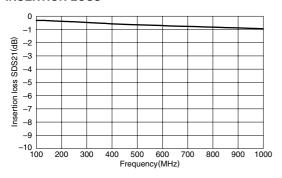
## **ELECTRICAL CHARACTERISTICS**

Part No.		TTB12G51-900-2P
Characteristics impedance		50Ω typ.
DC resistance	[1 line]	1.7Ω max.
Rated current Idc		0.1A max.
Rated voltage Edc		10V max.
Insulation resistance		10M $\Omega$ min.
Amplitude balance at balanced port	[174 to 860MHz]	0±1.5dB
Phase balance at balanced port	[174 to 860MHz]	180±15deg.
Insertion loss	[174MHz]	0.5dB typ.
INSERTION IOSS	[860MHz]	0.7dB typ.
Operating temperature ranges		−25 to +85°C

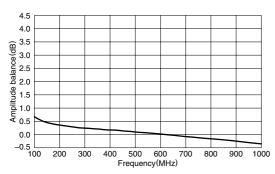
- Conformity to RoHS Directive: This means that, in conformity with EU Directive 2002/95/EC, lead, cadmium, mercury, hexavalent chromium, and specific bromine-based flame retardants, PBB and PBDE, have not been used, except for exempted applications.
- All specifications are subject to change without notice.



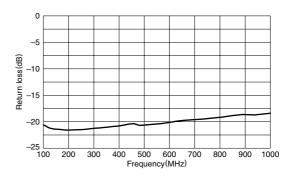
# FREQUENCY CHARACTERISTICS INSERTION LOSS



## **AMPLITUDE BALANCE at BALANCED PORT**



## **RETURN LOSS**



## PHASE BALANCE at BALANCED PORT

