

Chipsmall Limited consists of a professional team with an average of over 10 year of expertise in the distribution of electronic components. Based in Hongkong, we have already established firm and mutual-benefit business relationships with customers from, Europe, America and south Asia, supplying obsolete and hard-to-find components to meet their specific needs.

With the principle of "Quality Parts, Customers Priority, Honest Operation, and Considerate Service", our business mainly focus on the distribution of electronic components. Line cards we deal with include Microchip, ALPS, ROHM, Xilinx, Pulse, ON, Everlight and Freescale. Main products comprise IC, Modules, Potentiometer, IC Socket, Relay, Connector. Our parts cover such applications as commercial, industrial, and automotives areas.

We are looking forward to setting up business relationship with you and hope to provide you with the best service and solution. Let us make a better world for our industry!



# Contact us

Tel: +86-755-8981 8866 Fax: +86-755-8427 6832

Email & Skype: info@chipsmall.com Web: www.chipsmall.com


Address: A1208, Overseas Decoration Building, #122 Zhenhua RD., Futian, Shenzhen, China




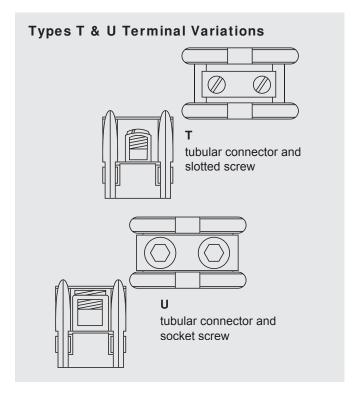




# Types T & U 1.16" (28.46mm) Center-to-Center Spacing







#### Features:

- Heavy Load Termination Flexibility Designed for machine, switchboard and other heavy load terminations.
- Tubular, High Pressure Solderless Connections –
  Accommodates wire without lugging tapped sidewalls for
  greater mechanical strength electrolytically pure copper
  solderless connections provide 100% conductivity.
- Readily Adaptable to Special Applications Can be used for branch circuit termination with simple modification of standard terminal plate.
- Combined Style Design Capability All types can be combined with each other as well as with Types H and BT.
- Heavy Load Ratings and Wire Sizes Type T is rated at 125A/600V, has headless slotted screw, UL recognized for No. 6AWG to No. 1/0AWG wire. Type U is rated 250A/600V and features headless socket screw, UL recognized for No. 6AWG to 250MCM wire.
- Recognition and Listing UL recognized and CSA certified



Recognized under the Components Program of Underwriters Laboratories, Inc. Standard 1059, Guide No. XCFR2. File No. E62557.



Guide No. 184-N-90, Report No. LR39186-1.

#### **Terminal Designations**

- T Tubular copper with tapped sidewalls and headless slotted screw. Accepts wire from No. 6 AWG to No. 1/0AWG.
- U Tubular copper with tapped sidewalls and headless socket screw. Accepts wire from No. 6AWG to 250MCM.



## Specifications:

#### Wire Range:

T – UL Recognized for No. 6AWG to No. 1/0AWG U – UL Recognized for No. 6AWG to 250MCM

**No. of Terminals:** T – 1 thru 6 U – 1 thru 4

Voltage Rating: 600V CSA and UL

Tightening Torque: T – 50 in.-lb. U – 275 in.-lb.

Current Rating: T: 125 amps, U: 250 amps

Housing:

Material Phenolic

Continuous Use

Temp. (UL Index) 150°C (302°F)

Flammability Rating 94V-1

Water Absorption

(24 hrs. % wt. gain) 0.5%

Chemical Resistance Resistant to most organic

solvents

Breakdown Voltage: T U

Terminal - Terminal 11,000V Typ. 9,000V Typ. Terminal - Ground 9,700V Typ. 9,600V Typ.

Note: Specifications contained herein are subject to change

without notice.

### How to Order

Types T and U terminal blocks are ordered by listing a composite number made up of the model designation followed by the number of terminals required for the application.

Example: a 4-pole terminal block becomes T-4 or U-4

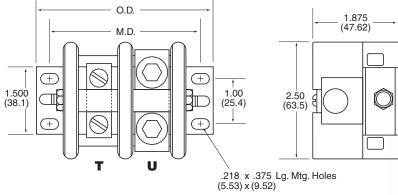
When ordering combinations of both types, the composite number is made up of both model designations followed by total number of poles and number of each type. A composite of two T terminals followed by two U terminals thus is converted to stock number TU-4 (2T, 2U).

Combining these types with types L, O, S, H and BT would follow the same ordering format. (*Note:* When combined with types H or BT, a special adapter is required.)

| Number of Terminals | Mounting<br>Dimensions |                | Overall<br>Dimensions |                |
|---------------------|------------------------|----------------|-----------------------|----------------|
|                     | Inches                 | Metric<br>(mm) | Inches                | Metric<br>(mm) |
| 1                   | 2.183                  | 55.46          | 2.683                 | 68.16          |
| 2                   | 3.342                  | 84.88          | 3.842                 | 97.58          |
| 3                   | 4.500                  | 114.31         | 5.000                 | 127.01         |
| 4                   | 5.659                  | 143.73         | 6.159                 | 156.43         |
| 5                   | 6.817                  | 173.16         | 7.317                 | 185.86         |
| 6                   | 7.976                  | 202.59         | 8.476                 | 215.29         |

Dimensions shown are ± 0.030'

## Types T & U Terminal Dimensions



NOTE: Lugs are not funished with blocks mm dim. are shown in parentheses



# Types T & U Accessories

Types T and U – Plain cover of 1/16" thick bakelite is permanently positioned to block with two screws. Factory-assembled or customer-installed.

To order, specify:

T – Part No. 268A157 – 1 thru 6 terminals U – Part No. 268A157 – 1 thru 4 terminals