

Chipsmall Limited consists of a professional team with an average of over 10 year of expertise in the distribution of electronic components. Based in Hongkong, we have already established firm and mutual-benefit business relationships with customers from, Europe, America and south Asia, supplying obsolete and hard-to-find components to meet their specific needs.

With the principle of "Quality Parts, Customers Priority, Honest Operation, and Considerate Service", our business mainly focus on the distribution of electronic components. Line cards we deal with include Microchip, ALPS, ROHM, Xilinx, Pulse, ON, Everlight and Freescale. Main products comprise IC, Modules, Potentiometer, IC Socket, Relay, Connector. Our parts cover such applications as commercial, industrial, and automotives areas.

We are looking forward to setting up business relationship with you and hope to provide you with the best service and solution. Let us make a better world for our industry!



Contact us

Tel: +86-755-8981 8866 Fax: +86-755-8427 6832

Email & Skype: info@chipsmall.com Web: www.chipsmall.com

Address: A1208, Overseas Decoration Building, #122 Zhenhua RD., Futian, Shenzhen, China









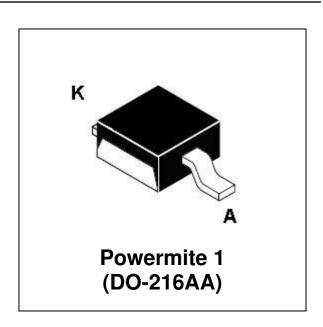
Schottky Barrier Rectifier

Main product characteristics

Io	1A		
V_{RRM}	20V		
$T_{j(MAX)}$	150°C		
$V_{F(MAX)}$	0.45V		

Features and benefits

- Low forward voltage drop
- Low profile package height
- Efficient heat path with integral locking bottom metal tab
- Low thermal resistance DO-216AA package



Description and applications

Single schottky rectifier assembled in Powermite 1[®] package which features a full metallic bottom that eliminates possibility of solder flux entrapment during assembly. The package also incorporates a unique locking tab which acts as an efficient heat path from die to mounting plane for external heat sinking with very low thermal resistance junction to case (bottom).

This product is suitable for use in switching and regulating power supplies and also charge pump circuits.

Absolute maximum ratings⁽¹⁾

Symbol	Parameter	Value	Unit	
$egin{array}{c} V_{RRM} \ V_{RWM} \ V_{R} \end{array}$	Peak Repetitive Reverse Voltage Working Peak Reverse Voltage DC Blocking Voltage	20	V	
$V_{R(RMS)}$	RMS Reverse Voltage	14	V	
Io	Average rectified forward output current (T _C = 135°C)	1.0	Α	
I _{FRM}	Peak repetitive forward current (100kHz square wave, T _C = 135°C)	2.0	А	
I _{FSM}	Non repetitive peak forward surge current (8.3ms single half sine wave)	50	А	
dV/dt	Voltage rate of change (at max V _R)	10000	V/µs	
T _{STG}	Storage temperature	-55 to +150	°C	
TJ	Junction temperature	-55 to +150	°C	

⁽¹⁾ All ratings at 25°C unless specified otherwise



Schottky Barrier Rectifier

Characteristics

Static Electrical Characteristics

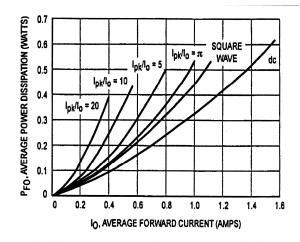
Symbol	Parameter	Test Conditions		Тур	max	Units
$V_F^{(2)}$	Maximum forward voltage	$T_J = 25^{\circ}C$	I _F = 1.0 A		0.45	V
I _R ⁽²⁾	Maximum instantaneous reverse current	T _J = 25°C	V _R = 20V		1.0	mA
Ст	Junction capacitance	V _R = 5V, f = 1MHz		105		pF

⁽²⁾ Measured with a test pulse of 380µs to minimize self-heating effect

Thermal Characteristics

Symbol	Parameter	Value	Unit	
$R_{\Theta JC}$	Junction to case (bottom)	15	°C/W	
R_{\ThetaJA}	Junction to ambient ⁽³⁾	240	°C/W	

⁽³⁾ Mounted on FR-4 PC board using 1oz copper with recommended minimum foot print



Reverse power dissipation and the possibility of thermal runaway must be considered when operating this device under any reverse voltage conditions. Calculations of T_J therefore must include forward and reverse power effects. The allowable operating T_J may be calculated from the equation:

 $T_J = T_{J \text{ max}} = r(t)(Pf+Pr)$ where

r(t) = thermal impedance under given conditions.

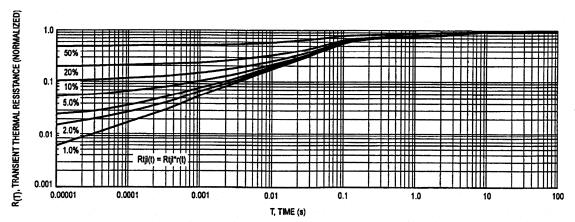
Pf = forward power dissipation, and

Pr = reverse power dissipation

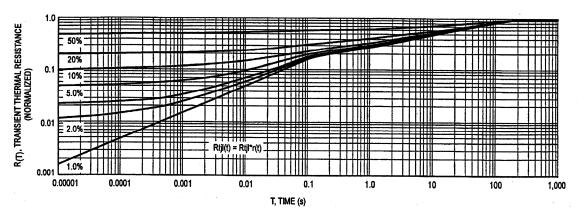
This graph displays the de-rated allowable T_J due to reverse bias under DC conditions only and is calculated as $T_J = T_{J\,max}$ -r(t) Pr, Where r(t)=Rthja. For other power applications further calculations must be performed.



Schottky Barrier Rectifier



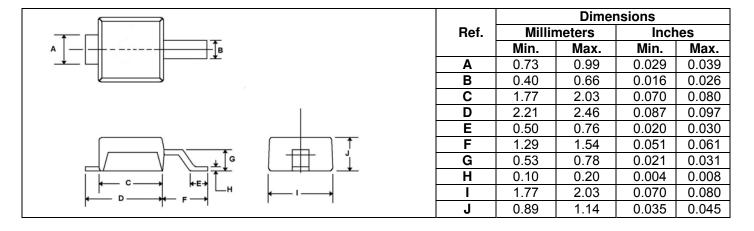
Thermal Impedance Junction to Case (bottom)



Thermal Impedance Junction to Ambient

Mechanical Characteristics

Physical dimensions

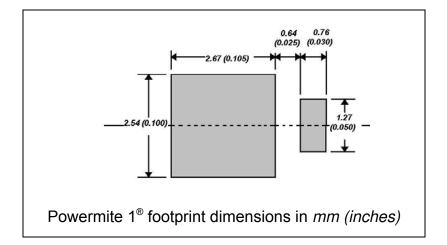




UPS5817e3

Schottky Barrier Rectifier

Footprint dimensions



Package materials & information

Case: Epoxy meets UL94V-0

Electrode finish: Matte Sn plating - fully RoHS compliant

Marking code:

S17

Ordering information

Product order code	Marking	Package	Weight	Base qty	Delivery mode
UPS5817e3 / TR7	S17	Powermite 1 (DO-216AA)	0.016 g	3000	Tape and reel (7 inch)
UPS5817e3 / TR13	S17	Powermite 1 (DO-216AA)	0.016 g	12000	Tape and reel (13 inch)

Commercial Business Unit Microsemi Corporation

Microsemi Commercial Offshore de Macau Limitada Avenida Doutor Mario Soares Bank of China Building, 18/F, Unit D Macau SAR

Please refer to www.microsemi.com for the terms and conditions of purchase