

Chipsmall Limited consists of a professional team with an average of over 10 year of expertise in the distribution of electronic components. Based in Hongkong, we have already established firm and mutual-benefit business relationships with customers from, Europe, America and south Asia, supplying obsolete and hard-to-find components to meet their specific needs.

With the principle of "Quality Parts, Customers Priority, Honest Operation, and Considerate Service", our business mainly focus on the distribution of electronic components. Line cards we deal with include Microchip, ALPS, ROHM, Xilinx, Pulse, ON, Everlight and Freescale. Main products comprise IC, Modules, Potentiometer, IC Socket, Relay, Connector. Our parts cover such applications as commercial, industrial, and automotives areas.

We are looking forward to setting up business relationship with you and hope to provide you with the best service and solution. Let us make a better world for our industry!



Contact us

Tel: +86-755-8981 8866 Fax: +86-755-8427 6832

Email & Skype: info@chipsmall.com Web: www.chipsmall.com

Address: A1208, Overseas Decoration Building, #122 Zhenhua RD., Futian, Shenzhen, China







Tight Tolerance Ultraviolet LED Lamp TZ Series (T1^{3/4}, 5mm Round / 15° & 30°)



UV5TZ-XXX-XX

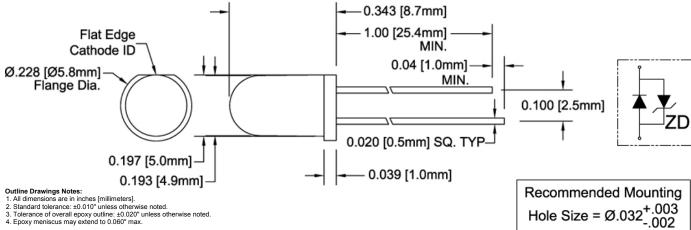
- **RoHS Compliant**
- **Low Power Consumption**
- **Low Current Requirement**
- **High Efficiency**
- **Tight Tolerance of Wavelengths**
- Equipped with a Protective Zener Diode Built-in




Bivar UV5TZ-XXX-XX Tight Tolerance Ultraviolet (UV) LEDs have peak wavelengths in the highly desirable ranges from 385 to 405nm with a tight tolerance of +/-2.5nm. These UV LEDs also have a built-in Zener Diode providing protective circuit against electrostatic discharge (ESD).

Applications: Industrial curing, fluorescence disclosing and verification, air purification, medical and biomedical applications, dermatological equipment, and hazardous materials detection.

Part Number	Chip Material	Emitted Color	Peak Wavelength	Lens Color	Viewing Angle	
UV5TZ-385-15			385nm			
UV5TZ-390-15	15 InGaN/Sapphire	Purple	390nm		15°	
UV5TZ-395-15			395nm	Water Clear		
UV5TZ-400-15			400nm			
UV5TZ-405-15			405nm			
UV5TZ-385-30			385nm			
UV5TZ-390-30	5-30 InGaN/Sapphire	Purple	390nm		30°	
UV5TZ-395-30			395nm	Water Clear		
UV5TZ-400-30			400nm			
UV5TZ-405-30			405nm			



CAUTION: EMITS ULTRAVIOLET RADIATION!!



- Do not look directly into the UV light during operation of device. This can be harmful to human body especially to the eyes and skin, even for brief period due to the intense UV light.
- If viewing the UV light is necessary, please use UV filtered glasses to avoid damage by the UV light.
- If the UV LED in your product might be viewed directly, please affix a caution label to your product to that effect. Avoid direct eye and skin exposure to UV light. Keep out of reach of children





Tight Tolerance Ultraviolet LED Lamp **UV5TZ-XXX-XX**



Absolute Maximum Ratings

 $T_A = 25$ °C unless otherwise noted

Power Dissipation	120 mW
Forward Current (DC)	20 mA
Peak Forward Current ¹	100 mA
Electrostatic Discharge (Class1)	2000 V
Reverse Voltage	_V
Operating Temperature Range	-25 ~ +80°C
Storage Temperature Range	-30 ~ +80°C
Lead Soldering Temperature (3 mm from the base of the epoxy bulb) ²	260°C

Notes: 1. 10% Duty Cycle, Pulse Width ≤ 0.1 msec.

Electrical Characteristics

 $T_A = 25$ °C & $I_F = 20$ mA unless otherwise noted

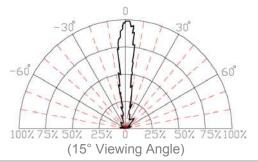
Part Number	_	Forward Voltage (V) ¹ Recommend Forward Current (mA)		Reverse Current (mA)	Peak Wavelength λp (nm) ²		Emitting Power (mW)		50% Power Angle (deg)				
	MIN	TYP	MAX	MIN	TYP	MAX	MAX	MIN	TYP	MAX	MIN	TYP ³	TYP
UV5TZ-385-15	3.2	3.4	3.6	10	15	20	100	382.5	385.0	387.5	10	20	15
UV5TZ-390-15	3.2	3.4	3.6					387.5	390.0	392.5	20	40	
UV5TZ-395-15	3.1	3.3	3.5					392.5	395.0	397.5	20	40	
UV5TZ-400-15	3.1	3.3	3.5					397.5	400.0	402.5	20	40	
UV5TZ-405-15	3.1	3.3	3.5					402.5	405.0	407.5	20	40	
UV5TZ-385-30	3.2	3.4	3.6					382.5	385.0	387.5	10	20	
UV5TZ-390-30	3.2	3.4	3.6					387.5	390.0	392.5	20	40	
UV5TZ-395-30	3.1	3.3	3.5	10	15	20	100	392.5	395.0	397.5	20	40	30
UV5TZ-400-30	3.1	3.3	3.5					397.5	400.0	402.5	20	40	
UV5TZ-405-30	3.1	3.3	3.5					402.5	405.0	407.5	20	40	

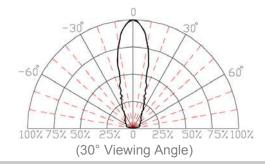
Notes: 1. Tolerance of forward voltage: ±0.05V. 2. Tolerance of peak wavelength: ±1.0nm.

3. Tolerance of emitting power (Typ): ±15%.

Directivity Radiation — Relative Luminous Intensity vs. Radiation Angle

 $T_A = 25^{\circ}C$ unless otherwise noted





^{2.} Solder time less than 5 seconds at temperature extreme.

Tight Tolerance Ultraviolet LED Lamp UV5TZ-XXX-XX



Typical Electrical / Optical Characteristics Curves

T_A = 25°C unless otherwise noted

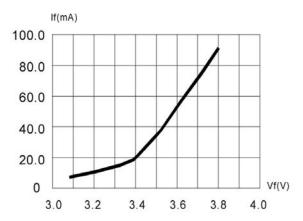


Fig.1 Forward Current vs. Forward Voltage

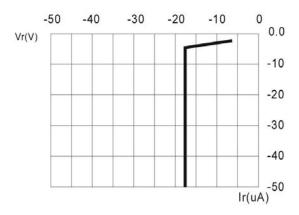


Fig.3 Reverse Current vs. Reverse Voltage

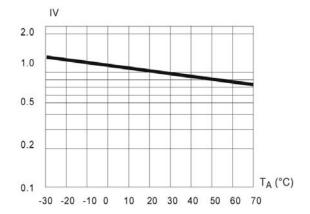


Fig. 5 Relative Luminous Intensity vs. Ambient Temperature

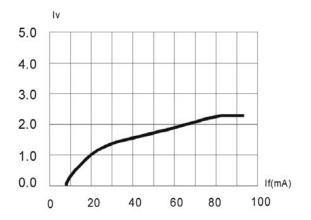


Fig.2 Relative Luminous Intensity vs. Forward Current

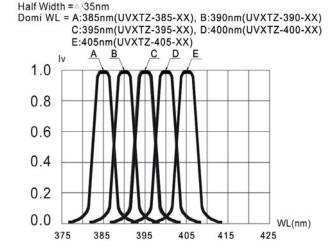


Fig.4 Relative Luminous Intensity vs. Wavelength

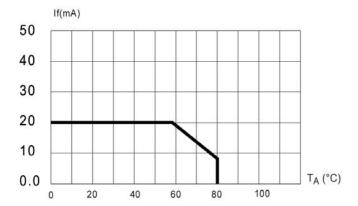
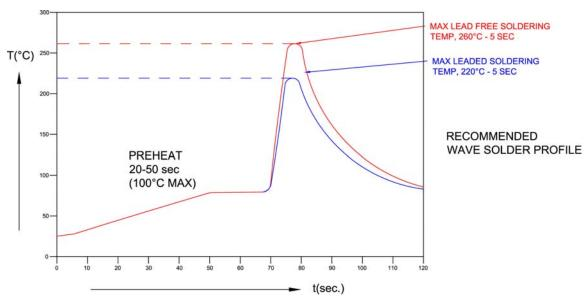


Fig.6 Maximun Forward Current vs. Ambient Temperature

Tight Tolerance Ultraviolet LED Lamp UV5TZ-XXX-XX



Recommended Soldering Conditions



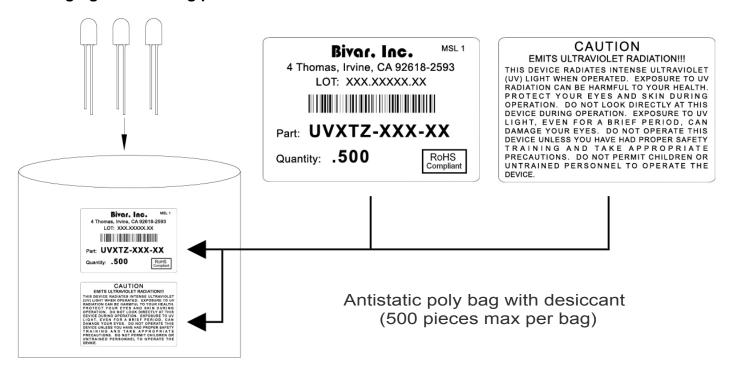
Recommended Lead Free Wave Soldering Profile						
Preheat Temperature: 100°C Max.	Peak Profile Temperature: 260°C Max.					
Preheat Time: 20 ~ 50 Seconds	Solder Time Above 217°C: 5 Seconds Max.					
A						

Note:

1. All top preheat stages are to be turned off so that the lamp body is not directly exposed to the heat source.

2. Profile taken on the LED lead at the bottom of the PCB.

Packaging and labeling plan



Bivar reserves the right to make changes at any time