

Chipsmall Limited consists of a professional team with an average of over 10 year of expertise in the distribution of electronic components. Based in Hongkong, we have already established firm and mutual-benefit business relationships with customers from, Europe, America and south Asia, supplying obsolete and hard-to-find components to meet their specific needs.

With the principle of "Quality Parts, Customers Priority, Honest Operation, and Considerate Service", our business mainly focus on the distribution of electronic components. Line cards we deal with include Microchip, ALPS, ROHM, Xilinx, Pulse, ON, Everlight and Freescale. Main products comprise IC, Modules, Potentiometer, IC Socket, Relay, Connector. Our parts cover such applications as commercial, industrial, and automotives areas.

We are looking forward to setting up business relationship with you and hope to provide you with the best service and solution. Let us make a better world for our industry!



# Contact us

Tel: +86-755-8981 8866 Fax: +86-755-8427 6832

Email & Skype: info@chipsmall.com Web: www.chipsmall.com

Address: A1208, Overseas Decoration Building, #122 Zhenhua RD., Futian, Shenzhen, China








# **USB 2.0 Standard Connectors**

## **UX** Series





#### Features

## 1. Compatible to USB 2.0 Standard

The UX series connectors are certified by a certification organization specified by the USB Association.

The connectors are able to meet high-speed transmissions up to 480 Mbps, delivering optimal PC peripheral connections.

### 2. Low skew structure

An equal electrical length design between twisted pairs(contact numbers 2 and 3) for both the receptacles and the plugs provides for a theoretical zero skew.(Fig.1)

#### 3. No heat-shrink tube needed

The wire termination section of the plug is fixed on the mold. In addition Hirose's unique metal shield structure allows the over-mold resin to easily flow into the wire termination section preventing short circuits from occurring even without using heat shrink tubing. This feature allows shortening of the length of untwisted part resulting in impedance unmatching at the wire termination sections.

### 4. Easy to handle plug

The plug is a snap lock type that gives a clear tactile click, assuring secure connector mating. The over-mold section also has a thin structure for space saving.

#### 5. Metal shield for SMT or DIP mounting

Metal shields with either SMT or solder dip type are available to match the PCB design.

#### 6. With or without positioning boss

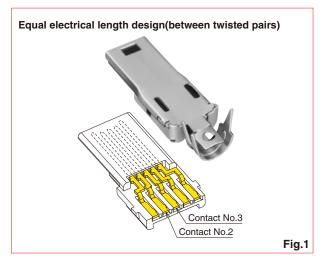
Versions with or without positioning bosses can be selected to match the PCB design.

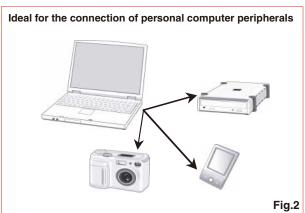
#### 7. Suitable for automatic mounting

A heat resistant tape for vacuum pickup is applied to the receptacle allowing for the use of automatic mounting machines. Receptacles without tape are also available.

#### 8. RoHS compliant

All materials and substances used to produce this product comply with RoHS standards.





# **■**Product Specifications

Ratings	Voltage rating	30V AC	Operating temperature range	-30 to +75°C(Note1)
	Current rating	1A		

Item	Specification	Conditions	
1.Contact resistance	50mΩ max.	100mA	
2.Insulation resistance	100MΩ min.	100V DC	
3.Withstanding voltage	No flashover or insulation breakdown	100V AC / 1 minute	
4.Capacitance	2pF max.	Measure between adjacent contacts at 1,000 ±10Hz	
5.Total insertion/	Insertion force : 35N max.	Measure with an applicable connector.	
withdrawal force	Withdrawal force : 7N min.		
6.Durability	With corresponding HRS connector.		
(mating/unmating)	Contact resistance : 70mΩ max.	5,000 cycles	
	Withdrawal force : 3N min.		
7.Vibration		Frequency 10 to 55 Hz, single amplitude of 0.75mm,	
7. VIDIALION	No cleatived discontinuity of 1 up or laws	2 hours in each of the 3 axial directions	
8.Random vibration	No electrical discontinuity of 1 μs or longer	Frequency 50 to 2,000Hz, 3 directions for 15 minutes each.	
9.Shock	No damage, cracks or parts dislocation.	Acceleration of 490m/s², 11 ms continuous time, sine half-wave,	
9.SHOCK		3 cycles in each of the 6 directions	
10.Heat Shock	Contact resistance : 70mΩ max.	Temperature: $-55^{\circ}$ C $\rightarrow +20^{\circ}$ C to $35^{\circ}$ C $\rightarrow +85^{\circ}$ C $\rightarrow +20^{\circ}$ C to $35^{\circ}$ C Time: 30min. $\rightarrow$ 2 to 3 min. $\rightarrow$ 30 min. $\rightarrow$ 2 to 3 minutes 10 cycles	
11.Temperature cycle	Insulation resistance : 10MΩ min. (when dry)	7 cycles (168 hours) at -10 to $65^{\circ}$ C , humidity of $93 \pm 3\%$	
12.Salt spray	Contact resistance : 70mΩ max.	48 hours, 5% solution of salt water	
13.Solderablity	Wet state, solder coverage area 95% min.	Solder temperature 245°C, immersion time 2 to 3 seconds	

Note 1 : The term "storage" refers to connectors stored for a long period of time prior to mounting and use.

# ■Materials / Finish

### ● Receptacle

Part	Material	Finish	Remarks
Insulator	Synthetic resin	Color : Black	UL94V-0
Contacts	Copper alloy	Contact area : Gold plated  Lead area : Gold plated	
Metal shield	Copper alloy	Tin alloy plated	
Tape for vacuum pickup	Polyamide		

## ●Plug

Part	Material	Finish	Remarks
Insulator	Synthetic resin	Color : Black	UL94V-0
Contacts	Copper alloy	Contact : Gold plated Wiring side : Tin alloy plated	
Metal shield	Copper	Tin alloy plated	
Over-mold(Note1)	PVC resin(Note2)	Color : Black(Note3)	

Note 1: Single over-molded plug is not available as over-mold is created when forming the connector together with harness assembly.

Note 2: Halogen-free material is also available.

Note 3: Various colors are available for over-molds and cables. Contact our sales department for details.

## **■**Product Number Structure

Refer to the chart below when determining the product specifications from the product number.

Please select from the product numbers listed in this catalog when placing orders.

#### •Receptacle

●Plug

## Plug harness

Series name	UX series
2 Contact termination style	60S : SMT type
	40 : Solder termination type
8 Receptacle shape/type	C : Standard type
4 Connector type	MB : Type Mini B
Number of contacts	5 : 5 contacts
6 Contact gender	S: Female P: Male
Metal shield shape	T : SMT type
	8 : Solder DIP type
Plug serial symbol	A: Type for thick cable
Type of connector on the opposite-side	A : Standard A
Cable length	1000 : 1000mm(Note 1)
Additional type number	

Note 1 : Optional cable lengths of up to 3000mm are available.

Contact our sales department for details.

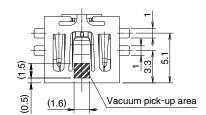
## ●Receptacle - Standard - Shell SMT



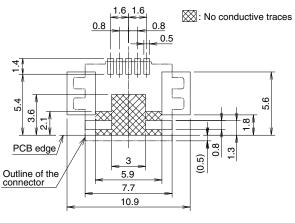
Part No.	HRS No.	RoHS
UX60SC-MB-5ST(80)	240-0016-6 80	0

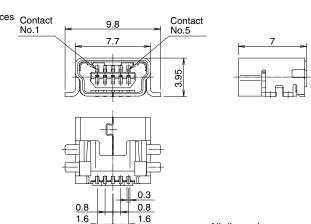
Note 1 : Tape and reel packaging (1,500 pcs/reel).

Order by number of reels.



# 





All dimensions : mm

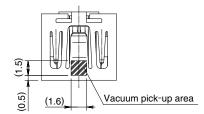
#### Receptacle - Standard - Shell through Hole



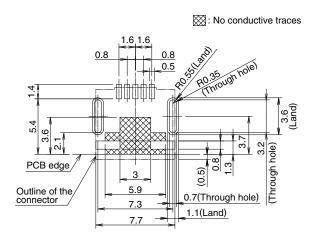
Part No.	HRS No.	RoHS
UX60SC-MB-5S8(80)	240-0020-3 80	0

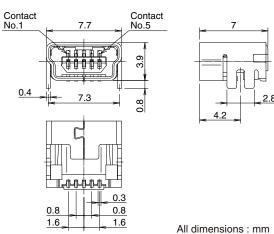
Note 1 : Tape and reel packaging (1,000 pcs/reel).

Order by number of reels.



# **●** Recommended PCB mounting pattern

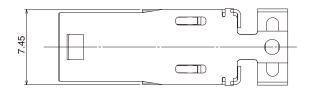




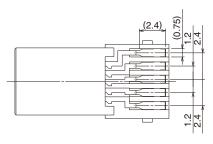
# **■Plug**

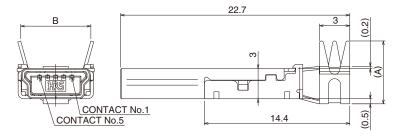


### Assembled state



### Connector unit







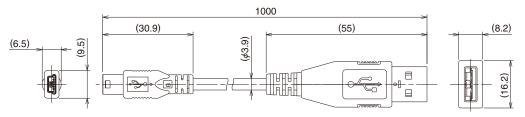
Part No.	HRS No.	Dimension A	Dimension B	Applicable cable(Note)	RoHS
UX40-MB-5P	240-0004-7	6.2	6.95	<i>φ</i> 3.5~4.0	
UX40A-MB-5P	240-0005-0	7.85	7.85	<i>φ</i> 4.1~4.6	

(Note)The applicable cable diameters show approximate values(they may differ due to the insulation hardness).

# **■Plug Harness**

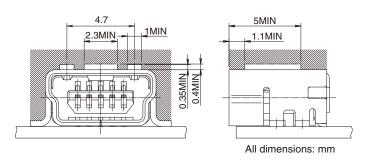


Part No.	HRS No.	RoHS
UX40-MB-5PA-1000-2003	240-2003-5	0



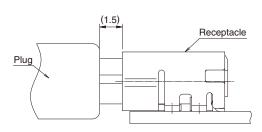
## ◆ Recommended clearance areas

Dimensions shown in the illustrations below must be free of any materials or components, as this may interfere with the free movement of the ground contacts.



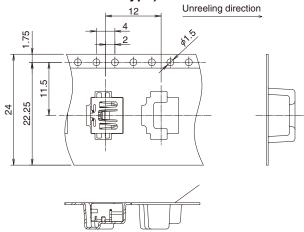
# Mated Assembly – Receptacle

#### Shown for Reference

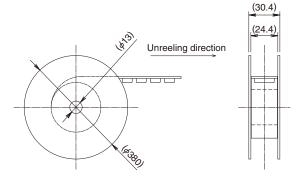


# ▶ Packaging Specifications(JIS C 0806-3)

●Embossed carrier tape dimensions(The diagram represents a standard type)

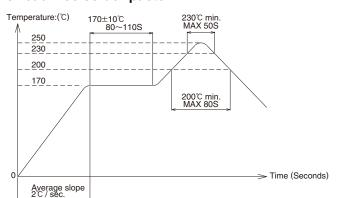


#### ● Reel Dimensions



# Recommended temperature profile

#### ●Lead-free solder paste



The temperature profile is based on the shown conditions. In individual applications the temperature may vary, depending on solder paste type, volume/thickness and board size/thickness. Consult your solder paste and equipment manufacturer for specific recommendations.



HS.

# HIROSE ELECTRIC CO.,LTD.

2-6-3,Nakagawa Chuoh,Tsuzuki-Ku,Yokohama-Shi 224-8540,JAPAN TEL: +81-45-620-3526 Fax: +81-45-591-3726 http://www.hirose.com

http://www.hirose-connectors.com