# imall

Chipsmall Limited consists of a professional team with an average of over 10 year of expertise in the distribution of electronic components. Based in Hongkong, we have already established firm and mutual-benefit business relationships with customers from, Europe, America and south Asia, supplying obsolete and hard-to-find components to meet their specific needs.

With the principle of "Quality Parts, Customers Priority, Honest Operation, and Considerate Service", our business mainly focus on the distribution of electronic components. Line cards we deal with include Microchip, ALPS, ROHM, Xilinx, Pulse, ON, Everlight and Freescale. Main products comprise IC, Modules, Potentiometer, IC Socket, Relay, Connector. Our parts cover such applications as commercial, industrial, and automotives areas.

We are looking forward to setting up business relationship with you and hope to provide you with the best service and solution. Let us make a better world for our industry!



## Contact us


Tel: +86-755-8981 8866 Fax: +86-755-8427 6832 Email & Skype: info@chipsmall.com Web: www.chipsmall.com Address: A1208, Overseas Decoration Building, #122 Zhenhua RD., Futian, Shenzhen, China



The product information in this catalog is for reference only. Please request the Engineering Drawing for the most current and accurate design information. All non-RoHS produces have been discontinued, or will be discontinued soon. Please check the products status on the Hirose website RoHS search at www.hirose-connectors.com, or contact your Hirose sales representative.

## Mini-B Connectors, SMT mount receptacles meeting requirements of USB 2.0 Standard

UX60S Series





#### Features

- 1. USB 2.0 Standard data transmission rate Max. data transmission rate of 480 Mbps.
- 2. Reduced size less board space Reduction in the overall length (as compared with other

HRS versions) of the receptacle (7.0 mm) translates into less board mounting space.


**3. Board placement with automatic equipment** Flat top areas and packaging on tape-and-reel allows use of vacuum pick-up nozzles. Versions with heat resistant pick-up tape can be also supplied.

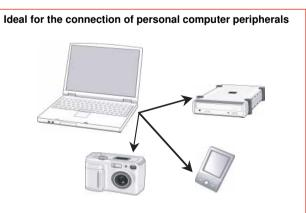
#### 4. RoHS compliant

All components and materials comply with the requirements of EU Directive 2002/95/EC

#### Applications

Personal computer peripheral equipment, data terminals, portable terminals, digital cameras, and MP3 players and other devices requiring use of Mini-B receptacles complying with all requirements of USB 2.0 Standard.





The product information in this catalog is for reference only. Please request the Engineering Drawing for the most current and accurate design information. All non-Roh Success Share been will be disconting the disconting the disconting the disconting of the

## Specifications

Dation	Voltage rating	5 V AC	Operating temperature range	-30 to +75℃
Ratings	Current rating	1 A	Storage temperature range	-40 to +85°C (Note 1)

Item	Specification	Conditions
1.Contact resistance	50 mΩ max.	100 mA
2.Insulation resistance	100 MΩ min.	100 V DC
3.Withstanding voltage	No flashover or insulation breakdown	100 V AC / one minute
4.Capacitance	2 pF max.	Measure between adjacent contacts at 1,000 $\pm$ 10Hz
5.Total insertion/ withdrawal force Insertion force : 35 N max. Measure with an applicable connector.		Measure with an applicable connector.
6.Durability (mating/unmating)	With corresponding HRS connector. Contact resistance: 70 m $\Omega$ max. Withdrawal force: 3 N min.	5,000 cycles
7.Vibration		Frequency 10 to 55 Hz, single amplitude of 0.75 mm, 2 hours in each of the 3 axial directions
8.Random vibration	No electrical discontinuity of 1 $\mu$ s or longer No damage, cracks or parts dislocation.	Frequency 50 to 2,000 Hz, 3 directions for 15 minutes each.
9.Shock	no damage, cracks of parts dislocation.	Acceleration of 490m/s <sup>2</sup> , 11 ms continuous time, sine half-wave, 3 cycles in each of the 6 directions
10.Heat Shock	Contact resistance: 70 mΩ max.	Temperature: $-55^{\circ}$ $\rightarrow +20^{\circ}$ to $35^{\circ}$ $\rightarrow +85^{\circ}$ $\rightarrow +20^{\circ}$ to $35^{\circ}$ Time: 30min. $\rightarrow 2$ to 3 min. $\rightarrow 30$ min. $\rightarrow 2$ to 3 min.10 cycles
11.Temperature cycle	Insulation resistance: 10 M $\Omega$ min. (when dry)	7 cycles (168 hours) at -10 to $65^\circ$ C , humidity of 90 to 98%
12.Salt spray	Contact resistance: 70 mΩ max.	48 hours, 5% solution of salt water
13.Solderablity	Wet state, solder coverage area 95% min.	Solder temperature 245°C, immersion time 2 to 3 seconds

Note 1: The term "storage" refers to connectors stored for a long period of time prior to mounting and use.

## Materials and Finish

Part	Material	Finish	Remarks
Insulator	Synthetic resin	Color: Black	UL94V-0
Contacts	Copper alloy	Contact area: Gold plated Lead area: Gold plated	
Shell	Copper alloy	Tin plated	

The product information in this catalog is for reference only. Please request the Engineering Drawing for the most current and accurate design information. All non-RoHS products have been discontinued, or will be disconting to the start of the start of

## Ordering information

	UX60S C	- MB - 5 S T
	1 2	<u>6</u> <u>6</u> <u>6</u>
1	Series name	UX60S (Mini - USB, Receptacle, reduced size)
2	Mating side configuration	C : Standard
		A : With interface entry angle
6	Connector style	MB : Mini-B receptacle
4	Number of contacts	5
6	Contact type	S : Female
6	Shell termination style	T : SMT
		8 : Solder, through hole (solder tab length 0.8mm)

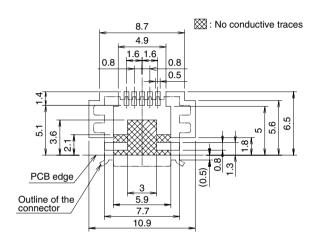
•Latest Engineering Drawings containing more information may be requested using exact part numbers from individual pages of this catalog.

The product information in this catalog is for reference only. Please request the Engineering Drawing for the most current and accurate design information. All non-Rohox start bes diminitie con web direction with the construction of the direction of the

#### •Receptacle -With interface entry angle



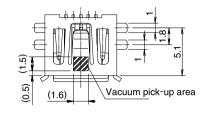
## Recommended PCB mounting pattern

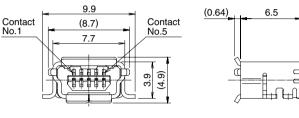


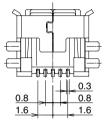
Part No.	CL No.	RoHS
UX60SA-MB-5ST	240-0015-3	YES

Note 1: Tape and reel packaging (1,000 pieces/reel).

Order by number of reels.



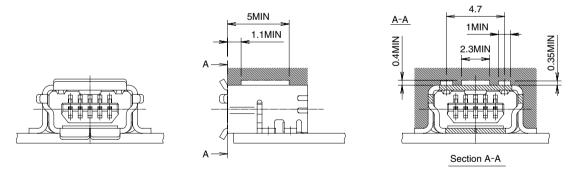




All dimensions: mm

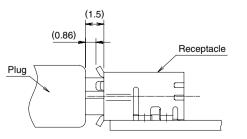
### Recommended clearance areas

Dimensions shown in the shaded areas (in the illustrations below) must be free of any materials or components, as this may interfere with the free movement of the ground contacts.



### Mated Assembly – Receptacle - with interface entry angle

Shown for Reference



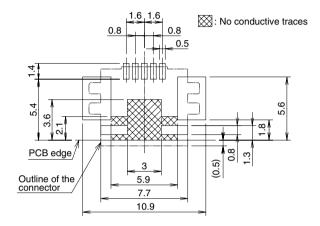
All dimensions: mm

The product information in this catalog is for reference only. Please request the Engineering Drawing for the most current and accurate design information. All non-RoHS products have been discontinued, or will be discontinued or will

#### Receptacle - Standard – Shell SMT



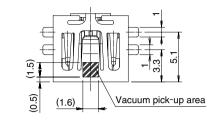
### Recommended PCB mounting pattern

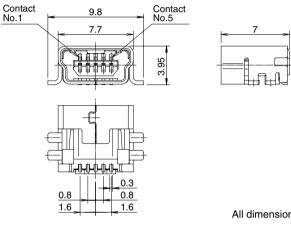


Part No.	CL No.	RoHS
UX60SC-MB-5ST	240-0016-6	YES

Note 1: Tape and reel packaging (1,000 pieces/reel).





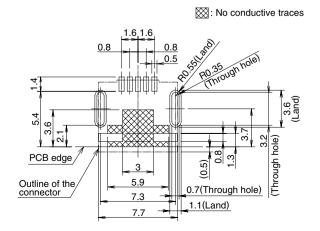


All dimensions: mm

#### •Receptacle - Standard - Shell through Hole

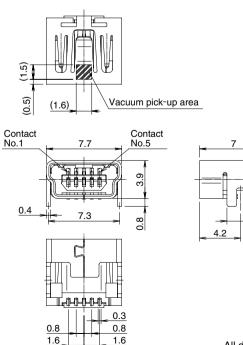


## Recommended PCB mounting pattern



Part No.	CL No.	RoHS
UX60SC-MB-5S8	240-0020-3	YES

Note 1: Tape and reel packaging (1,000 pieces/reel). Order by number of reels.



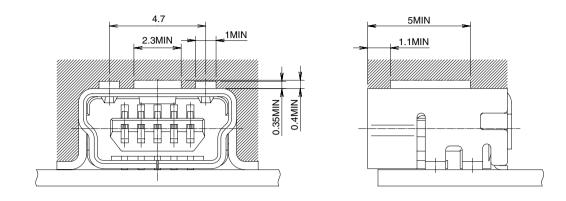
All dimensions: mm

2.8

The product information in this catalog is for reference only. Please request the Engineering Drawing for the most current and accurate design information. All non-Rolf Start been directives, shart been and the directive of the close of the close of the directive of the directi

## Recommended clearance areas

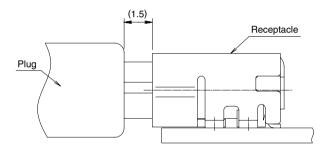
Dimensions shown in the shaded areas (in the illustrations below) must be free of any materials or components, as this may interfere with the free movement of the ground contacts.



All dimensions: mm

## Mated Assembly – Receptacle

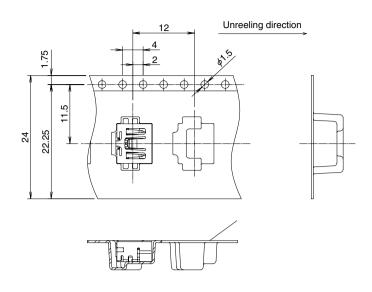
Shown for Reference



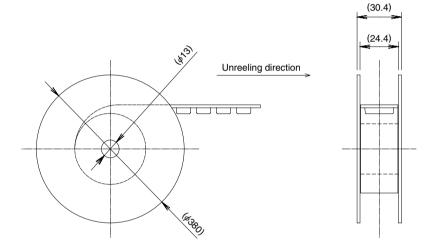
The product information in this catalog is for reference only. Please request the Engineering Drawing for the most current and accurate design information. All non-RoHS products have been discontinued, or will be discontinued on the state of the

## Packaging Specifications

#### •Embossed carrier tape dimensions

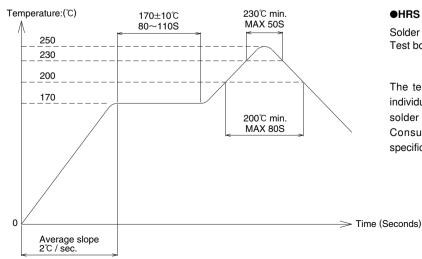


#### Reel Dimensions



## Recommended temperature profile

•Lead-free solder paste



#### HRS test condition

Solder composition : Paste Cu/ 96.5% Sn/3.0% Ag/0.5% Test board : Glass epoxy 35mm×35mm×0.8mm thick

The temperature profile is based on the shown conditions. In individual applications the temperature may vary, depending on solder paste type, volume/thickness and board size/thickness. Consult your solder paste and equipment manufacturer for specific recommendations.