

Chipsmall Limited consists of a professional team with an average of over 10 year of expertise in the distribution of electronic components. Based in Hongkong, we have already established firm and mutual-benefit business relationships with customers from, Europe, America and south Asia, supplying obsolete and hard-to-find components to meet their specific needs.

With the principle of "Quality Parts, Customers Priority, Honest Operation, and Considerate Service", our business mainly focus on the distribution of electronic components. Line cards we deal with include Microchip, ALPS, ROHM, Xilinx, Pulse, ON, Everlight and Freescale. Main products comprise IC, Modules, Potentiometer, IC Socket, Relay, Connector. Our parts cover such applications as commercial, industrial, and automotives areas.

We are looking forward to setting up business relationship with you and hope to provide you with the best service and solution. Let us make a better world for our industry!



Contact us

Tel: +86-755-8981 8866 Fax: +86-755-8427 6832

Email & Skype: info@chipsmall.com Web: www.chipsmall.com

Address: A1208, Overseas Decoration Building, #122 Zhenhua RD., Futian, Shenzhen, China









Force Guided Relay SR2M

- 2 pole relay with force guided contacts according to EN 50205
- Reinforced insulation between poles
- Version P1 for use in sockets

Typical applications

Emergency shut-off, press control, machine control, elevator and escalator control, safety relays







Approvals

VDE 116064, UL E214025, TUV 968/EZ 111, CCC 2014010305743065 Technical data of approved types on request

Contact Data Contact arrangement

1 form A + 1 form B contacts (1 NO + 1 NC) or2 form C contacts (2 CO)

According EN50205 only 1NO / 1NC (11-14 and 22-21 or 12-11 and 21-24) shall be used as force guided contacts

21-24) shall be used as force guided contacts.					
Rated voltage	250VAC				
Max. switching voltage	400VAC				
Rated current	6A				
Contact material	AgNi				
Contact style	single contact, force guided				
1 form A + B, 1 NO + 1NC	type A according to EN 50205				
2 form C, 2CO	type B according to EN 50205				
Min. recommended contact load	5V/10mA				
nitial contact resistance ≤100mΩ at 1A, 24VDC					
	≤20Ω at 10mA, 5VDC				

Frequency of operation, with/without load 6/300min⁻¹

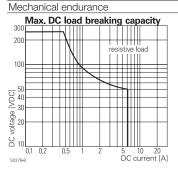
Contact ratings, IEC60947-5-1,

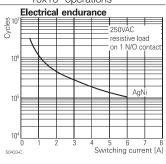
on 1 form A (NO) contact

AC15 - 250V/3A DC13 - 24V/3A

on the basis of DC13 - 24V/6A under conditions specified in

product spec. 2158001 10x10⁶ operations





Coil Data

Coil voltage range 5 to 110VDC

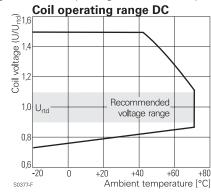
Coil Data (continued)

Coil	versions,	DC-coil

Coll vers	sions, DC-co)			
Coil	Rated	Operate	Release	Coil	Rated coil
code	voltage	voltage	voltage	resistance	power
	VDC	VDC	VDC	$\Omega \pm 10\%^{1)}$	mW
005	5	3.8	0.5	35.7	700
006	6	4.5	0.6	51	706
009	9	6.8	0.9	116	698
012	12	9	1.2	206	699
015	15	11.3	1.5	321	701
018	18	13.5	1.8	483	671
021	21	16	2.1	630	700
024	24	18	2.4	823	700
036	36	27	3.6	1851	700
040	40	30	4.0	2286	700
048	48	36	4.8	3291 ¹⁾	700
060	60	45	6	5142 ¹⁾	700
080	80	60	8	9143 ¹⁾	700
110	110	83	11	17285 ¹⁾	700

¹⁾ Coil resistance ±12%.

All figures are given for coil without pre-energization, at ambient temperature +23°C.



Insulation Initial dielectric strength 1500V_{rms} between open contacts 4000V_{rms} between contact and coil 300<u>0V_{rms}</u> between adjacent contacts Clearance/creepage between open contacts microdisconnection ≥8/8mm between contact and coil between adjacent contacts >5.5/5.5mm Insulation to EN 50178, type of insulation between contact and coil reinforced between adjacent contacts reinforced



Force Guided Relay SR2M (Continued)

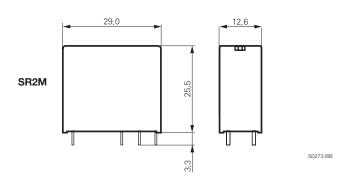
Other Data	SR2M	SR2M Plug-in					
Material compliance: EU RoHS	S/ELV, China RoHS, F	REACH, Halogen content					
refer to the Product Compliance Support Center at							
www.te.com/customersupp	oort/rohssupportcente	<u>er</u>					
Ambient temperature	-40) to 70°C					
Category of environmental Pro	otection						
IEC 61 810	RTIII	RTII					
Weight		20g					
Resistance to soldering heat T	HT						
IEC 60068-2-20	260°C/5s	-					
Packaging/unit	tub	e/20 pcs.					

For more detailed information see product specification 2158001

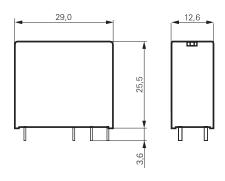
Accessories

For details see datasheet Accessories Force Guided Relay SR2M plugin NOTE: indicated contact ratings and electrical endurance data for direct wiring of relays (according IEC 61810-1); for relays mounted on sockets deratings may apply.

Dimensions



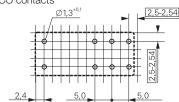
SR2M Plug-In



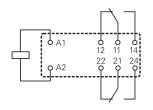
PCB layout / terminal assignment

Bottom view on solder pins

2 form C, 2 CO contacts

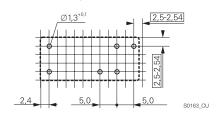


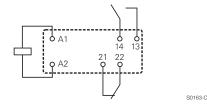
S0163-CO



S0163-BJ

1 form A + 1 form B contacts, 1 NO + 1 NC







Force Guided Relay SR2M (Continued)

Proc	luct code structure		Typical product code	V23047	-A1	012	-A	5	11
Туре	V23047 Relay with force guided contacts SR2M								
Versi	on				-				
	A1 standard P1 Plug-In								
Coil						_			
	Coil code: please refer to coil versions table (e.g. 02	1=24VDC)							
Cont	act set								
	A single contact								
Cont	act material							'	
	5 AgNi								
Cont	act configuration								·
	01 2 form C contacts (2 CO)								
	11 1 form A + 1 form B contacts (1 NO + 1 NC)								
	· · · · · · · · · · · · · · · · · · ·								

Other types on request

Product code	Version	Cont. material	Contact arrangement	Coil	Part number
V23047-A1005-A501	Standard	AgNi	2 form C (CO)	5VDC	1393258-2
V23047-A1005-A511	wash tight		1 A + 1 B, (1 NO + 1 NC)		7-1415006-1
V23047-A1006-A501			2 form C (CO)	6VDC	3-1415011-1
V23047-A1006-A511			1 A + 1 B, (1 NO + 1 NC)		6-1415011-1
V23047-A1009-A501			2 form C (CO)	9VDC	1393258-3
V23047-A1009-A511			1 A + 1 B, (1 NO + 1 NC)		7-1415011-1
V23047-A1012-A501			2 form C (CO)	12VDC	1393258-4
V23047-A1012-A511			1 A + 1 B, (1 NO + 1 NC)		1393258-5
V23047-A1018-A501			2 form C (CO)	18VDC	1393258-8
V23047-A1018-A511			1 A + 1 B, (1 NO + 1 NC)		1393258-9
V23047-A1021-A501			2 form C (CO)	21VDC	1-1393258-1
V23047-A1021-A511			1 A + 1 B, (1 NO + 1 NC)		1-1393258-2
V23047-A1024-A501			2 form C (CO)	24VDC	1-1393258-5
V23047-A1024-A511			1 A + 1 B, (1 NO + 1 NC)		1-1393258-7
V23047-A1036-A501			2 form C (CO)	36VDC	2-1393258-0
V23047-A1036-A511			1 A + 1 B, (1 NO + 1 NC)		8-1415011-1
V23047-A1040-A501			2 form C (CO)	40VDC	2-1393258-1
V23047-A1040-A511			1 A + 1 B, (1 NO + 1 NC)		2-1393258-2
V23047-A1048-A501			2 form C (CO)	48VDC	3-1415006-1
V23047-A1048-A511			1 A + 1 B, (1 NO + 1 NC)		9-1415011-1
V23047-A1060-A511				60VDC	2-1393258-3
V23047-A1110-A501			2 form C (CO)	110VDC	1-1415012-1
V23047-A1110-A511			1 A + 1 B, (1 NO + 1 NC)		2-1415012-1
V23047-P1005-A501	Plug-in		2 form C (CO)	5VDC	7-1415543-4
V23047-P1009-A501	for socket use			9VDC	7-1415543-5
V23047-P1012-A501				12VDC	7-1415543-6
V23047-P1021-A501				21VDC	7-1415543-7
V23047-P1024-A501				24VDC	7-1415543-8
V23047-P1036-A501				36VDC	7-1415543-9
V23047-P1110-A501				110VDC	8-1415543-0

Datasheets and product data is subject to the terms of the disclaimer and all chapters of

the 'Definitions' section, available at

http://relays.te.com/definitions